Department 252 - School for the Deaf Senate Bill No. 2013

First Chamber Comparison to Base Level

	General Fund	Other Funds	Total			
2023-25 First Chamber Version	\$8,337,966	\$3,678,221	\$12,016,187			
2023-25 Base Level	7,406,556	2,790,528	10,197,084			
Increase (Decrease)	\$931,410	\$887,693	\$1,819,103			

First Chamber Changes

A summary of the first chamber's changes to the agency's base level appropriations and the executive budget is attached as an appendix.

Selected Bill Sections Included in the First Chamber Version

The Senate did not include any other sections related to the School for the Deaf.

Continuing Appropriations

There are no continuing appropriations for this agency.

Deficiency Appropriations

There are no deficiency appropriations for this agency.

Significant Audit Findings


The financial audit of the School for the Deaf, performed by the State Auditor for the biennium ending June 30, 2021, included a review to determine financial transactions, including expenditures of the School for the Deaf, were made in accordance with law and appropriation requirements. The audit did not identify any exceptions or default and a prior audit recommendation relating to noncompliance with state procurement guidelines has been implemented.

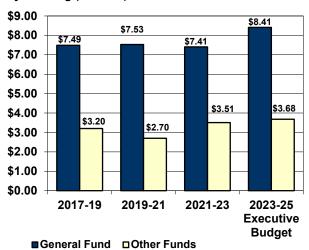
Major Related Legislation

Senate Concurrent Resolution No. 4001 - If approved by voters, this resolution changes the name of the School for the Deaf in the constitution.

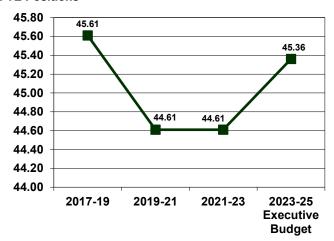
Historical Appropriations Information

Agency Appropriations and FTE Positions





FTE Positions



Ongoing General Fund Appropriations

Oligoling General Falla Appropriations							
	2015-17	2017-19	2019-21	2021-23	2023-25 Executive Budget		
Ongoing general fund appropriations	\$8,541,881	\$7,488,526	\$7,528,850	\$7,406,556	\$8,323,737		
Increase (decrease) from previous biennium	N/A	(\$1,053,355)	\$40,324	(\$122,294)	\$917,181		
Percentage increase (decrease) from previous biennium	N/A	(12.3%)	0.5%	(1.6%)	12.4%		
Cumulative percentage increase (decrease) from 2015-17 biennium	N/A	(12.3%)	(11.9%)	(13.3%)	(2.6%)		

Major Increases (Decreases) in Ongoing General Fund Appropriations

Major increases (Decreases) in Ongoing General Fund Appropriations	
2017-19 Biennium	
Removed funding for teacher composite pay increases	(\$151,193)
Adjusted the funding source for a portion of operating expenses to provide funding from special funds available from trust fund distributions, rents, and service revenue	(\$784,381)
Reduced funding for extraordinary repairs and adjusted the funding source to provide funding from special funds available from trust fund distributions, rents, and service revenue	(\$152,174)
2019-21 Biennium	
Removed 1 FTE position and adjusted base payroll	(\$293,445)
Removed 1 FTE undesignated position and added 1 FTE adult services position funded by special funds	(\$117,654)
3. Increased funding for teacher salaries	\$144,153
 Reduced funding for interpreter grants to state colleges and universities to provide a total of \$40,000 from the general fund 	(\$140,000)
2021-23 Biennium	
 Adjusted the funding source for salaries and wages to provide funding from special funds available from trust fund distributions, rents, and service revenue 	(\$365,542)
2. Increased funding for teacher salaries	\$133,704
3. Removed funding for interpreter grants to state colleges and universities	(\$40,000)

2023-25 Biennium (Executive Budget Recommendation)

1. Adds funding for a 0.75 FTE education services position

\$115,294

2. Adds funding for teacher salary increases

2017-19 Biennium

None 2019-21 Biennium

None 2021-23 Biennium None \$171,890

One-Time General Fund Appropriations

	2015-17	2017-19	2019-21	2021-23	2023-25 Executive Budget
One-time general fund appropriations	\$0	\$0	\$0	\$0	\$90,085

Major One-Time General Fund Appropriations

2023-25 Biennium (Executive Budget Recommendation)

Adds one-time funding for inflationary increases to operating expenses

\$90,085

\$0

\$0

\$0

School for the Deaf - Budget No. 252 Senate Bill No. 2013 Base Level Funding Changes

5 5	Executive Budget Recommendation			Senate Version				
	FTE Positions	General Fund	Other Funds	Total	FTE Positions	General Fund	Other Funds	Total
2023-25 Biennium Base Level	44.61	\$7,406,556	\$2,790,528	\$10,197,084	44.61	\$7,406,556	\$2,790,528	\$10,197,084
2023-25 Ongoing Funding Changes								
Cost to continue salary increase		\$58,341	\$824	\$59,165		\$58,341	\$824	\$59,165
Base budget adjustments to federal funds			(935)	(935)			(935)	(935)
Salary increase		326,080	10,067	336,147		244,575	7,589	252,164
Health insurance increase		245,576	6,480	252,056		251,225	6,629	257,854
Adds funding for a 0.75 FTE education services position	0.75	115,294		115,294	0.75	115,294		115,294
Adds funding for teacher salary increases		171,890		171,890		171,890		171,890
Total ongoing funding changes	0.75	\$917,181	\$16,436	\$933,617	0.75	\$841,325	\$14,107	\$855,432
One-Time Funding Items								
Adds one-time funding, including funds from special funds available from trust fund distributions, rents, and service revenue, for inflationary increases to operating expenses		\$90,085	\$30,086	\$120,171		\$90,085	\$30,086	\$120,171
Adds one-time funding from special funds available from trust fund distributions, rents, and service revenue for capital assets for boiler replacement			650,000	650,000			650,000	650,000
Adds one-time funding from special funds available from trust fund distributions, rents, and service revenue for capital assets for pneumatic controls and fire alarm			150,000	150,000			150,000	150,000
Adds one-time funding from special funds available from trust fund distributions, rents, and service revenue for capital assets to replace equipment over \$5,000			43,500	43,500			43,500	43,500
Total one-time funding changes	0.00	\$90,085	\$873,586	\$963,671	0.00	\$90,085	\$873,586	\$963,671
Total Changes to Base Level Funding	0.75	\$1,007,266	\$890,022	\$1,897,288	0.75	\$931,410	\$887,693	\$1,819,103
2023-25 Total Funding Federal funds included in other funds	45.36	\$8,413,822	\$3,680,550 \$102,010	\$12,094,372	45.36	\$8,337,966	\$3,678,221 \$102,042	\$12,016,187
Total ongoing changes as a percentage of base level Total changes as a percentage of base level	1.7% 1.7%	12.4% 13.6%	0.6% 31.9%	9.2% 18.6%	1.7% 1.7%	11.4% 12.6%	0.5% 31.8%	8.4% 17.8%

Executive Budget Recommendation

Senate Version

The executive budget did not include any other sections related to the School for the Deaf.

The Senate did not include any other sections related to the School for the Deaf.