NDSU

North Dakota Forest Service



HB 1003

HOUSE APPROPRIATIONS EDUCATION AND ENVIRONMENT COMMITTEE

Representative Mike Nathe, Chair

Forestry Supports the Health, Safety and Economy of North Dakota

2023-2025 Biennial Budget Request

TOM CLAEYS, STATE FORESTER January 10, 2023

STATUTORY RESPONSIBILITIES

■ 4.1-21 State Forester

- 18-02-07 Cooperation of state forester and other agencies Fire and forest protection
- 18-14 Interstate compact for the prevention and control of wildland fires

57-57 Forest Stewardship

ORGANIZATIONAL STRUCTURE



SUMMARY OF AGENCY SERVICES



Community Forestry



Fire Management



Forest Health

SUMMARY OF AGENCY SERVICES









Forest Stewardship

Outreach and Education


State Forests

Towner State Nursery

AGENCY PERFORMANCE MEASURES

2020 Forest Action Plan

Accountability Measures



2021-2023 REVENUES & EXPENSES

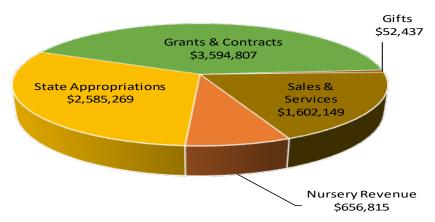
NORTH DAKOTA FOREST SERVICE FY 2022 REVENUES AND EXPENSES

Revenues

Nursery Revenue	\$ 656,815	8%
State Appropriations	\$2,585,269	30%
Grants & Contracts	\$3,594,807	42%
Gifts	\$ 52,437	1%
Sales & Services	\$1,602,149	19%

Grand Total \$8,491,477

FY 2022 Revenues

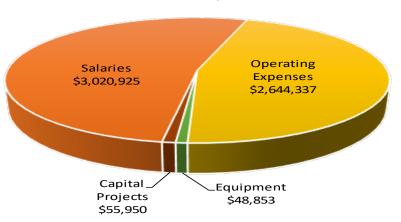


FY 2022 Expenditures

Expenses

•			
Salaries	\$3	,020,925	52%
Operating Expenses	\$2	,644,337	46%
Equipment	\$	48,853	1%
Capital Projects	\$	55,950	1%

Grand Total \$5,770,065



2023-2025 BIENNIAL BUDGET REQUEST

OPERATIONS

- Salary and Health Insurance
- **✓** Special Funds
- Optional Requests

CAPITAL ASSETS

- **Equipment Over \$5,000**
- Extraordinary Repairs

CAPITAL PROJECT REQUEST

2023-2025 FUNDING REQUEST - HB 1003

North Dakota Forest Service

Comparison of 2021-23 Base Budget, 2023-25 SBHE Budget Request and Executive Recommendation

	20	21-23 Base Level	Requested Adjustments	2023-25 SBHE Budget	Executive Recommendation	Executive Difference from 2021-23 Base Level	Executive fference from BHE Budget
General Fund Appropriation							
Operations	\$	4,673,750	\$ -	\$ 4,673,750	\$ 4,673,750	\$ -	\$ -
Cost to Continue Salaries			\$ 30,847	\$ 30,847	\$ 30,847	\$ 30,847	\$ -
Capital Assets	\$	118,728		\$ 118,728	\$ 118,728	\$ -	\$ -
Salary Increases - 6%/4%			\$ 299,702	\$ 299,702	\$ 299,702	\$ 299,702	\$ -
Health Insurance Increases			\$ 128,594	\$ 128,594	\$ 128,594	\$ 128,594	\$ -
Forest Recreation Enhancement Initiative			\$ 200,000	\$ 200,000	\$ 200,000	\$ 200,000	\$ -
Cooperative Fire Protection Initiative			\$ 187,000	\$ 187,000	\$ 187,000	\$ 187,000	\$ -
Total General Fund Appropriation	\$	4,792,478	\$ 846,143	\$ 5,638,621	\$ 5,638,621	\$ 846,143	\$ -
Special Fund Appropriation							
Operations	\$	10,669,315		\$ 10,669,315	\$ 10,669,315	\$ -	\$ -
Change in Estimated Income			\$ 8,258,141	\$ 8,258,141	\$ 8,258,141	\$ 8,258,141	\$ -
Salary Increases - 6%/4%			\$ 8,672	\$ 8,672	\$ 8,672	\$ 8,672	\$ -
Health Insurance Increases			\$ 5,144	\$ 5,144	\$ 5,144	\$ 5,144	\$ -
Towner Nursery Special Fund Increase			\$ 200,000	\$ 200,000	\$ 200,000	\$ 200,000	\$ -
Total Special Fund Appropriation	\$	10,669,315	\$ 8,471,957	\$ 19,141,272	\$ 19,141,272	\$ 8,471,957	\$ -
General Fund	\$	4,792,478	\$ 846,143	\$ 5,638,621	\$ 5,638,621	\$ 846,143	\$ -
Special Funds	\$	10,669,315	\$ 8,471,957	\$ 19,141,272	\$ 19,141,272	\$ 8,471,957	\$ -
Total Funding Sources	\$	15,461,793	\$ 9,318,100	\$ 24,779,893	\$ 24,779,893	\$ 9,318,100	\$ -

ADDITIONAL INFORMATION

BILLS CONSIDERED BY THE LEGISLATIVE ASSEMBLY

FINANCIAL AUDIT FINDINGS

FEDERAL STATE FISCAL RECOVERY FUNDING

FEDERAL FUNDING

Optional Request

Forest Recreation Enhancement

- ✓ 207% increase in trail usage
- ✓ 197% increase in campground usage



Optional Request

Cooperative Fire Protection Initiative

2021 was unprecedented

- ✓ 2,199 cumulative fires
- ✓ 122,300 acres burned
- 3 incidents with injury
- 6 total injuries
- 49 damaged structures

