State Historical Society of North Dakota

Testimony
Senate Appropriations
Education and Environment Division
Senate Bill 2018
January 20, 2023
8:30 a.m.
Sakakawea Room
Dr. Bill Peterson, Director & ND SHPO





HISTORY FOR CUCILONE.

- North Dakota Century Code Chapter NDCC 55-01 authorizes the State Historical Society.
- Vision:

Inspire discovery and open minds to help shape the future of vibrant communities.

• Mission:

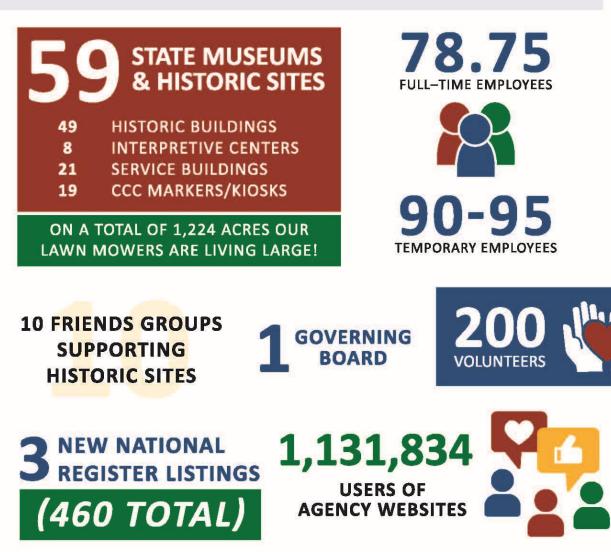
Identify, preserve, interpret, and promote the heritage of North Dakota and its people.



State Historical Society of North Dakota Organization Chart

	State Historical Board: 7 appointed		
	Director & SHP		
Administration: Assistant Director Andrea Wike (26 FTE)	Archaeology & Historic PreservationState Archives Director:Director: Andrew Clark (13 FTE)Shane Molander (12 FTE)		Audience Engagement & Museum Director: Kimberly Jondahl (30 FTE)
Business Office	State Historic Preservation Office	Reference	New Media Management
Technology Administration	Archaeology	Research Library	Marketing & Public Relations
Museum Store	Architecture	Digitization and Microfilming	Publications
Security & Training and Safety	Cultural Heritage Research	Digital Repository	Exhibits Management
Building Operations & Facility Rentals	Archaeology Collections	Archives Collections	Museum Collections
	Education	Education	Education & ND Studies
	Technical Assistance	Technical Assistance	Technical Assistance
	Federal and State Grants		Visitor Services & Volunteer Management
	Historic Sites Management		Historic Sites Management

2022 at a glance



834,994 VISITORS ANNUALLY TO STATE MUSEUMS AND HISTORIC SITES

80,000

SO. FT. OF EXHIBITS

3,000 ANNUAL CULTURAL RESOURCE REVIEWS OF FEDERAL & STATE UNDERTAKINGS

10,000

HOURS ANNUALLY

52,338

AGENCY SOCIAL

MEDIA FOLLOWERS

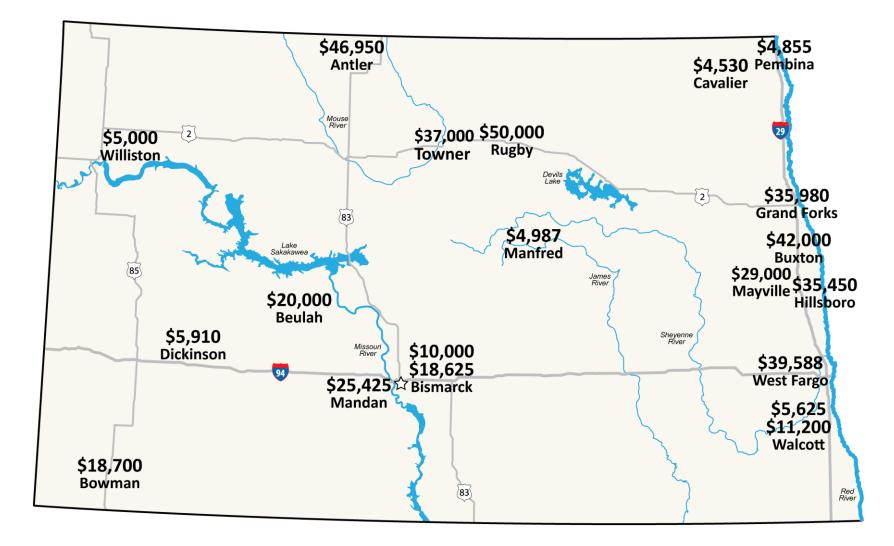
LOOK WHAT YOU CAN EXPLORE IN STATE COLLECTIONS!

121,892 BOOKS & OTHER PUBLICATIONS **2.1 MILLION PHOTOGRAPHS 1,588 NEWSPAPER TITLES** 4,500 ORAL HISTORIES 3,350 MANUSCRIPT COLLECTIONS **1,750** LOCAL GOVERNMENT RECORDS SERIES 2,314 STATE GOVERNMENT RECORDS SERIES 2,350 FEET OF SHELF SPACE OF MOVING **IMAGE FILM** 80,000+ MUSEUM ARTIFACTS **12 MILLION+ ARCHAEOLOGICAL ARTIFACTS** 9% OF N.D. ACRES SURVEYED FOR CULTURAL RESOURCES **20,000** CULTURAL RESOURCE REPORTS & 72,000 SITE FORMS USED BY

580 SPECIALISTS


Biennium Accomplishments

\$450,000 in Cultural Heritage Grants for 20 eligible organizations throughout the state



Biennium Accomplishments

- Improvements \$2.9 of \$4.2 Million spent on historic sites improvements, critical repair, and Historic site maintenance
- Security state of the art security system installed at Heritage Center
- January 2021 Completed migration of the locally hosted and managed Preservica to the cloud based Preservica Enterprise Private Cloud
- Migration of Museums collections legacy PastPerfect data into Re-discovery



Photos

- Window restoration in Bread of Life Church at Camp Hancock State Historic Site, Bismarck
- Elevator at Stutsman County Courthouse State Historic Site, Jamestown
- Caretaker's Cabin at Chateau de Mores State Historic Site, Medora

Biennium Challenges

- Inflationary Costs
- Hiring and retention difficulties
- Residual Pandemic impacts Supply chain distribution

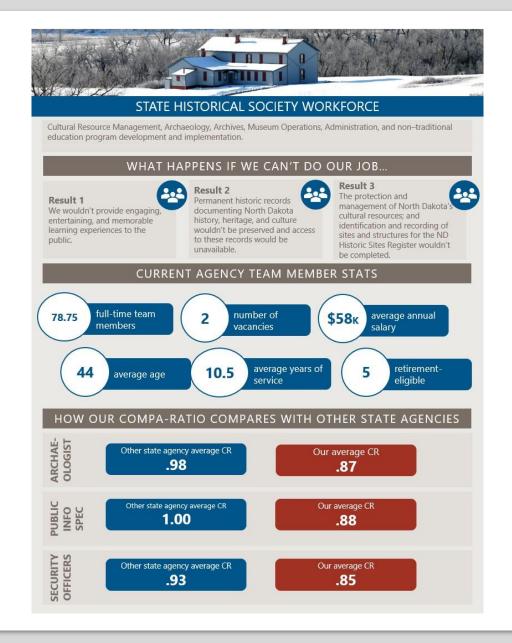



Biennium Challenges

- Difficult Newspaper Intake work flow
- GIS system outdated in person access currently required
- Outdated exhibit technology
- Lack of Marketing funds
- Keep current with competition
- Inadequate large object storage









Strategic Goals: Short & Long Term



2021-23 Legislative Base, 2023-25 Base Budget Request, Optional Budget Changes, and Total Budget Request

	2021-23	2023-25	2023-25	2023-25
	Legislative Base	Base Budget Request	Optional Budget Changes	Total Budget Request
Salaries and Wages	15,791,624	15,601,620	1,131,016	16,732,636
General Fund	14,477,566	14,573,966	360,978	14,934,944
Federal Fund	1,126,059	1,027,654	-	1,027,654
Special Fund	187,999	-	770,038	770,038
Operating Expenses	4,473,663	3,376,791	1,049,040	4,425,831
General Fund	3,157,769		994,040	4,175,831
Federal Fund	1,215,894			125,000
Special Fund	100,000			125,000
Capital Assets	1,251,015	830,184	27,955,744	28,785,928
General Fund	1,251,015	664,375	27,880,744	28,545,119
Federal Fund	-	165,809	-	165,809
Special Fund	-	-	75,000	75,000
Grants	600,000	928,340	875,000	1,803,340
General Fund	-	-	-	-
Federal Fund	600,000	928,340	875,000	1,803,340
Special Fund	- F00.000	-	-	-
Cultural Heritage Grants	500,000	•	-	500,000
General Fund Federal Fund	500,000	500,000	-	500,000
Special Fund	-	-	-	
America's 250th			1,000,000	1,000,000
General Fund	-	-	1,000,000	1,000,000
Federal Fund	-	-	1,000,000	1,000,000
Special Fund	-	-	-	-
Exhibits	_	_	595,000	595,000
General Fund	_	-	595,000	595,000
Federal Fund	-	-	-	
Special Fund	-	-	-	
TOTAL	22,616,302	21,236,935	32,605,800	53,842,735
FTE	78.75	78.75	4.75	83.5

Strategic Funding Requests - AEM

Fund	Source	Requested Ongoing	Requested One-Time	Requested Total	Recommended Ongoing	Recommended One-Time	Recommended Total
Inflationary Op	erating Expenses	120,795	-	120,795	-	120,795	120,795
General Fund	Operating Expenses	120,795	-	120,795	-	120,795	120,795
Digital Interacti	ve Initiative	187,590	425,000	612,590	199,974	425,000	624,974
General Fund	Salaries and Wages	187,590	-	187,590	199,974	-	199,974
General Fund	Operating Expenses	-	425,000	425,000	-	425,000	425,000
Branding/Mark	eting	148,574	-	148,574	154,547	-	154,547
General Fund	Salaries and Wages	108,574	-	108,574	114,547	-	114,547
General Fund	Operating Expenses	40,000	-	40,000	40,000	-	40,000
Engaging Exhibi	its	-	670,000	670,000	-	670,000	670,000
General Fund	Exhibits	-	595,000	595,000	-	-	-
SIIF	Exhibits	-	-	-	-	595,000	595,000
Donations	Capital Assets	-	75,000	75,000	-	75,000	75,000
New Storage Fa	cility	-	20,400,000	20,400,000	-	-	-
General Fund	Capital Assets	-	20,400,000	20,400,000	-	-	-

Create Inspiring Educational Opportunities Deeper Connections with Core Constituencies Optimize Our Assets

Embrace Technology Increase Earned Revenue

Strategic Funding Requests - AHP

Fund	Source	Requested Ongoing	Requested One-Time	Requested Total	Recommended Ongoing	Recommended One-Time	Recommended Total
GIS Remote Access and Upgrad	de	14,400	250,000	264,400	14,400	250,000	264,400
General Fund	Operating Expenses	14,400	225,000	239,400	14,400	225,000	239,400
Archaeological Permit Fund	Operating Expenses	-	25,000	25,000	-	25,000	25,000
Historic Structure Building Imp	provements	500,000	6,751,500	7,251,500	500,000	6,751,500	7,251,500
General Fund	Capital Assets	500,000	6,751,500	7,251,500	500,000	-	500,000
SIIF	Capital Assets	-	-	-	-	6,751,500	6,751,500
Paul Bruhn Historic Revitalizati	on Grant	-	750,000	750,000	-	750,000	750,000
Federal Fund	Grants	-	750,000	750,000	-	750,000	750,000
Underrepresented Community	Grant Program	-	125,000	125,000	-	125,000	125,000
Federal Fund	Grants	-	125,000	125,000	-	125,000	125,000
Digital Humanities Advanceme	ent Grant	-	30,000	30,000	-	30,000	30,000
Federal Fund	Operating Expenses	-	30,000	30,000	-	30,000	30,000



Strategic Funding Requests – State Archives

Fund	Source	Requested Ongoing	Requested One-Time	Requested Total	Recommended Ongoing	Recommended One-Time	Recommended Total
Updating Newspaper Pres	ervation Workflow	12,045	236,044	248,089	12,045	236,044	248,089
General Fund	Operating Expenses	12,045	6,800	18,845	12,045	6,800	18,845
General Fund	Capital Assets	-	229,244	229,244	-	229,244	229,244

Build Intellectual & Organizational Infrastructure

Optimize Our Assets Embrace Technology

Strategic Funding Requests – Administration

Fund	Source	Requested Ongoing	Requested One-Time	Requested Total	Recommended Ongoing	Recommended One-Time	Recommended Total
Authorization fo	or .25 FTE	64,814	-	64,814	67,244	-	67,244
General Fund	Salaries and Wages	64,814	-	64,814	67,244	-	67,244
Add FTE from Co	oncessions Sales	770,038	-	770,038	823,563	-	823,563
Concessions Fund	Salaries and Wages	770,038	-	770,038	823,563	-	823,563

Build Intellectual & Organizational Infrastructure

Increase Earned Revenue

Strategic Funding Requests – Stand Alone

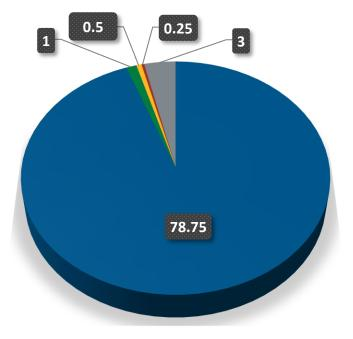
Fund	Source	Requested Ongoing	Requested One-Time	Requested Total	Recommended Ongoing	Recommended One-Time	Recommended Total
Medora Area	a Planning	-	150,000	150,000	-	2,150,000	2,150,000
General Fund	Operating Expenses	-	150,000	150,000	-	150,000	150,000
SIIF	Operating Expenses	-	-	-	-	2,000,000	2,000,000
America's 25	Oth Celebration	-	1,000,000	1,000,000	-	1,000,000	1,000,000
General Fund	America's 250th	-	1,000,000	1,000,000	-	1,000,000	1,000,000

Create Inspiring Educational Opportunities Deeper Connections with Core Constituencies Partner for Impact

2023-25 Base Budget and 2023-25 Executive Recommendation

	2023-25	2023-25	2023-25	2023-25
	Base Budget Request	Ongoing Recommendation	One-Time Recommendation	Executive Recommendation
Salaries and Wages	15,601,620	2,481,266	-	18,082,886
General Fun	d 14,573,966	1,564,697	-	16,138,663
Federal Fun	d 1,027,654	93,006	-	1,120,660
Special Fun	- k	823,563	-	823,563
Operating Expenses	3,376,791	66,445	2,982,595	6,425,831
General Fun	d 3,181,791	66,445	927,595	4,175,831
Federal Fun	d 95,000	-	30,000	125,000
Special Fun	d 100,000	-	2,025,000	2,125,000
Capital Assets	830,184	500,000	7,055,744	8,385,928
General Fun	d 664,375	500,000	229,244	1,393,619
Federal Fun	d 165,809	-	-	165,809
Special Fun	- k	-	6,826,500	6,826,500
Grants	928,340	-	875,000	1,803,340
General Fun	- k	-	-	-
Federal Fun	d 928,340	-	875,000	1,803,340
Special Fun	- k	-	-	
Cultural Heritage Grants	500,000	-	-	500,000
General Fun	d 500,000	-	-	500,000
Federal Fun	- k	-	-	-
Special Fun	- k	-	-	-
America's 250th	-	-	1,000,000	1,000,000
General Fun	- k	-	1,000,000	1,000,000
Federal Fun	- k	-	-	-
Special Fun	- k	-	-	-
Exhibits	-	-	595,000	595,000
General Fun	- k	-	-	-
Federal Fun	- k	-	-	-
Special Fun	- k	-	595,000	595,000
TOTAL	21,236,935	3,047,711	12,508,339	36,792,985
FT	E 78.75	4.75		83.5

Agency FTE Authorization, Request, and Governor's Recommendation



- Agency's authorized FTEs
- **Requested authorization and funding for 1 FTE to create and facilitate interactive digital exhibits**
- Requested authorization and funding of .5 FTE to add to the .5 FTE in the Marketing position
- Requested authorization and funding of .25 FTE to add to the .75 FTE in the Event Coordinator position
- Requested authorization of 3 FTEs that are fully funded through Museum Store sales

One Time Funding

Fund	Source	One-Time Total				
Historical Site an						
Federal Fund	Capital Assets	4,200,000				
Essential Infrast	ructure at Historic Sites	-				
Federal Fund	CARES Act Funding 2020	950,000				
Critical Maintena	ance Projects					
Federal Fund	CARES Act Funding 2020	172,450				
State Archives Digital Repository Upgrade						
General Fund	Operating Expenses	25,000				

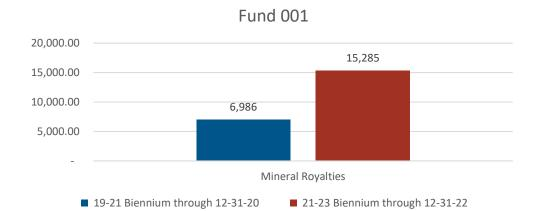


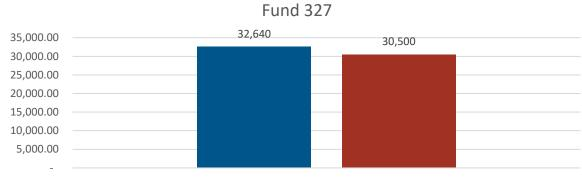


Photos

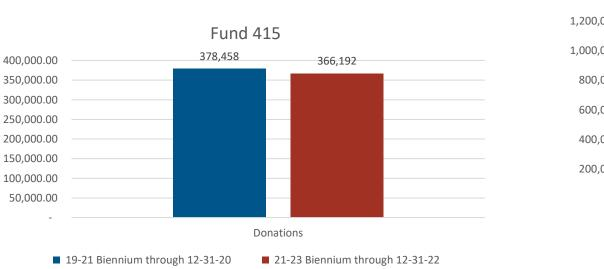
- Top Judge's Chamber Restoration and Elevator install at the 1883 Stutsman County Courthouse, Jamestown.
- Bottom Re-siding and painting of the exterior of the Gingras Trading Post, Walhalla

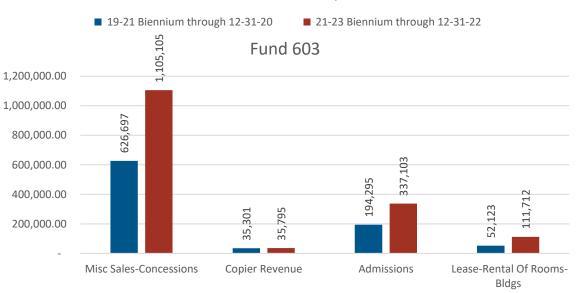
Agency Collection Comparison





Misc. License/Fees





NDCC 54-44.1-11 Reporting Requirements

• Extraordinary maintenance and repairs





Photos

• Top - Contact Station at the Chateau de Mores State Historic Site, Medora

Bottom – Tailor Shop at Fort Totten, Fort Totten

NDCC 54-44.1-11 Reporting Requirements

Cultural Heritage Grant Program

Photos

- Top South Heart Depot Exterior Restoration taken on by Dickinson Museum Center, Dickinson; The Reigniting McHenry County Historical Society: A Community Collaboration project taken on by the McHenry County Historical Society, Towner.
- Bottom Fargo's First House project undertaken by the Cass County Historical Society, Fargo; Stone Bank project in Bottineau







NDCC 54-44.1-11 Reporting Requirements

• Heritage Center upgrades





Photos

- Left: Before pictures of the Reading Room at the State Archives located within the Heritage Center, Bismarck
- Right: After pictures of the Reading Room at the State Archives located within the Heritage Center, Bismarck

NDCC 54-44.1-11 Reporting Requirements


• Exhibits Carryover





NDCC 54-44.1-11 Reporting Requirements

• Collections Care Carryover



and a second

Federal Funding Available

Historic	Preservation Fund Gran	ht	2,194,303
Salaries and Wages	Operating Expenses	Capital Assets	Grants
1,027,654	72,500	165,809	928,340
NHPRC	State Programming Grar	nt	22,500
Salaries and Wages	Operating Expenses	Capital Assets	Grants
-	22,500	-	-
	Paul Bruhn Grant		750,000
Salaries and Wages	Operating Expenses	Capital Assets	Grants
-	-	-	750,000
Underrep	resented Community Gr	ant	125,000
Salaries and Wages	Operating Expenses	Capital Assets	Grants
-	-	-	125,000
Digital Hun	nanities Advancement G	irant	30,000
Salaries and Wages -	Operating Expenses 30,000	Capital Assets -	Grants -

Thank you.



STATE HISTORICAL SOCIETY of North Dakota

HISTORY FOR CUCIONE.