

HOUSE BILL 1019 TESTIMONY EDUCATION & ENVIRONMENT SUBCOMMITTEE



Parks & Recreation







Mission Statement

We offer a diversity of recreation opportunities and sustainably manage resources.

Vision

Enriching generations through experiences that connect people and places.







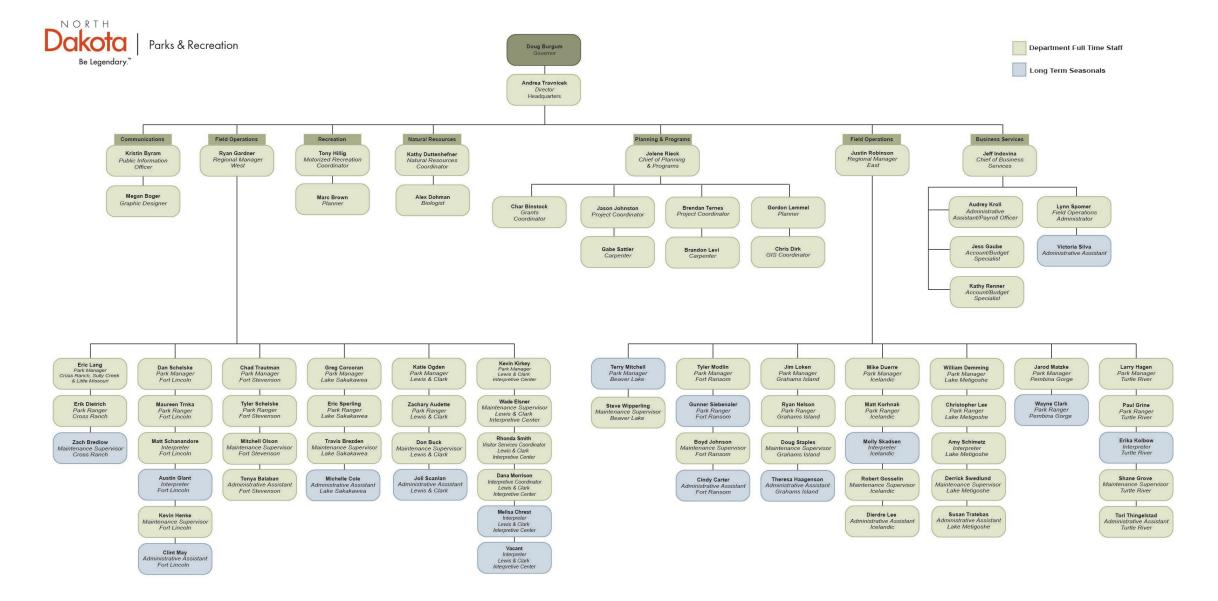


61.5 Full-time Employees



15 Destination Properties





1/2020



SCORP & STRATEGIC PLAN



2018-2022 SCORP

An evaluation of the demand for and supply of outdoor recreation resources and facilities in the state of North Dakota.



2018-2022 Strategic Plan

Guiding document to give the agency a unified direction and strategy.



STRATEGIC INITIATIVES-ACCOMPLISHMENTS

- Expanded customer offerings:
 Covered wagon overnight rental, ice skating rinks, equipment rentals
- Installed WiFi registration stations at all park entrances
- Expanded volunteer program systemwide
- Developed and initiated new master planning framework
- Refined cyclical processes
- Electrification at Sully Creek State Park













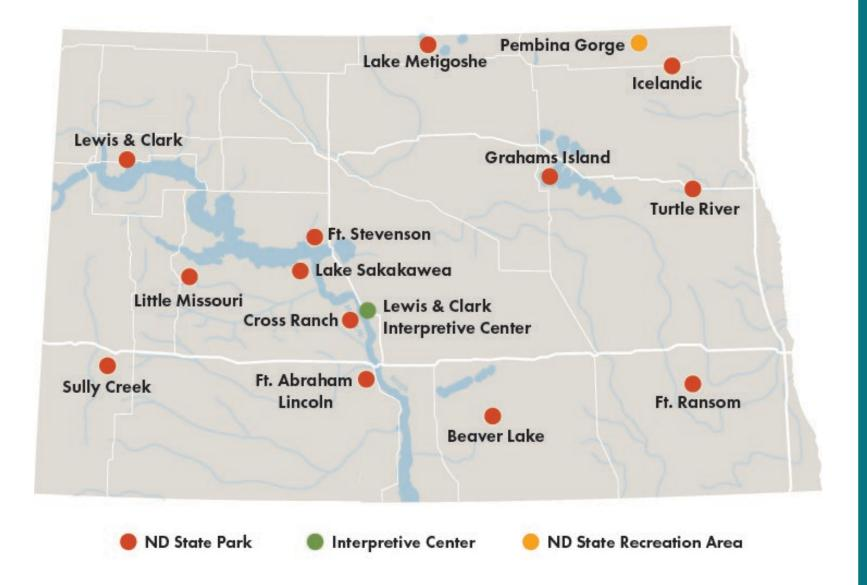












FIELD OPERATIONS

- 15 Destination properties
- 21,287 acres managed
- 1.29 million visitors in 2020
- 84,700 camping nights in 2020
 - 23% increase from 2019
- 39.75 field operation FTE
 23 of these are law enforcement officers
- 16 long term seasonal employees
- 171 seasonal positions



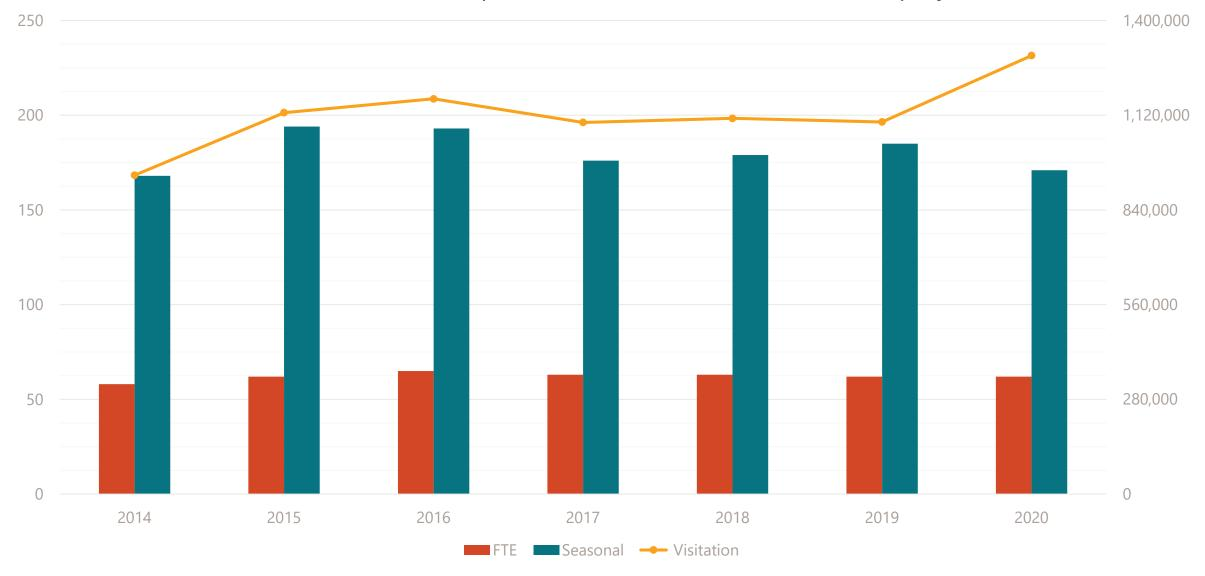
CAMPER VISITATION BY LOCATION IN 2020

State Park Location	2020 Unit Nights	Number of Campsites	2019-2020 Unit Nights Variance
Grahams Island	14,487	149	+24.30%
Lake Sakakawea	13,415	201	+25.30%
Fort Stevenson	9,582	146	+8.00%
Fort Abraham Lincoln	8,096	101	+18.90%
Lake Metigoshe	7,977	127	+46.20%
Icelandic	7,964	157	+2.90%
Lewis & Clark	7,451	101	+14.50%
Turtle River	5,295	94	+21.60%
Sully Creek	4,940	40	+48.00%
Cross Ranch	3,659	76	+46.60%
Fort Ransom	3,580	70	+39.20%
Little Missouri	1,796	35	+54.40%
Beaver Lake	1,753	33	+29.90%





Annual Visitation Comparison to Full-Time & Seasonal Employees





Recreation Activities



- Hiking
- Biking
- Camping
- Fishing
- Swimming
- Beaches
- Horseback Riding
- Geocaching
- Marinas


- Museums
- Historical Tours
- Snowshoeing
- Sledding
- Ice Skating
- Ice Fishing
- Dog Parks
- OHV Trails
- Snowmobiling
- Campfires

Equipment Rentals



- Aqua Pads
- Bicycles
- Canoes
- Kayaks
- Motorized Boats
- Paddle Boards
- Cross Country Skis
- Snowshoes
- Kick Sleds
- Fat Tire Bikes

Interpretive Services



- Campfire Series & Kahoot
- Local Programming
- Field Trips
- Amphitheater Programing
- Statewide Programming
- 2019 Statewide Special Events





- 1,330 Campsites
- 331 Buildings
- 56 Overnight Rental Accommodations
- 16 Rental Meeting Spaces
- 205 Miles of Multi-Use Trails
- 234 Marina Slips
- 125 Restroom Facilities
- 1,700 Picnic Tables
- 130 Miles of Roadway
- 14 Concession Stores



MOTORIZED RECREATION

Snowmobile

- 9,979 Registered Snowmobiles (as of 11/30/2020)
- Partnerships/Stakeholders
- 8,000 volunteer hours
- 2,800 miles of authorized trails

Off-Highway Vehicle (OHV)

- 27,349 trail counts
- 500 hours of trail maintenance completed
- 41,999 Registered Off-Highway Vehicles (as of 11/30/2020)
- 47.5 miles of designated trails

Youth Safety Outreach

- 923 Safety Certifications issued
- Youth Helmet Program















NON-MOTORIZED TRAILS

- 95 multi-use trails
- 205 miles of trail
- 9 trail counters installed



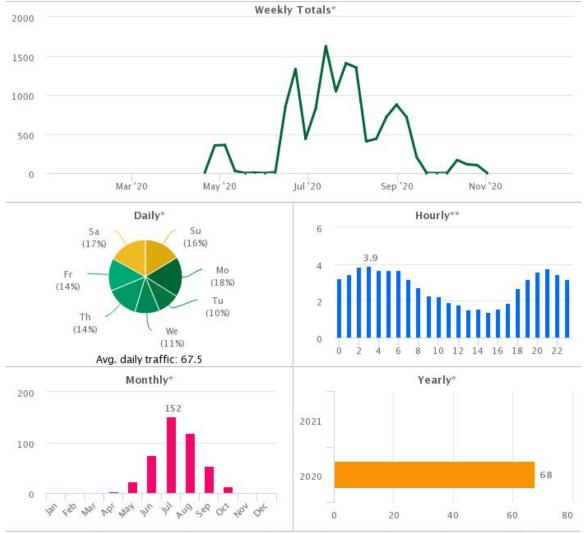




☆ FALSP 1

Site report: from 2020-01-01 to 2021-01-01 Made by: jrieck@nd.gov on 2021-01-05 Made with: TRAFx DataNet (www.trafx.net)

EXAMPLE OF TRAIL COUNTER DATA



* Weekly and Daily are calculated from Average Daily Traffic (ADT); Monthly and Yearly show ADT values. ** Based on last year of data only



NATURAL RESOURCES







Environmental Reviews

228 projects reviewed

Noxious Weed Control

1,165 acres treated

Forestry Management

- 746 trees planted
- 244 trees removed



GRANT PROGRAMS





Land & Water Conservation Fund (LWCF)

- National Park Service "state-side" program administered by NDPRD
- Granted \$1.6m in FY19 and \$1.8m in FY20
- Conducted over 500 post-project inspections last summer using GPS technology
- Permanent reauthorization of the Land & Water Conservation
 Fund through the Great American Outdoors Act

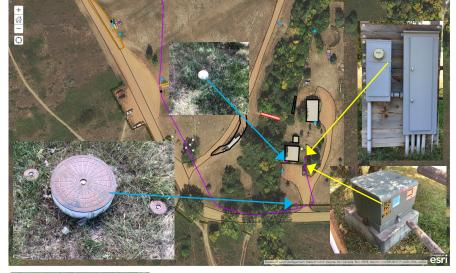
Recreation Trails Program (RTP)

- Federal Highway Administration program administered by NDPRD
- Granted \$1.08m in FY20 and \$773k in FY21
- Will launch on WebGrants in March 2021



PLANNING & GEOGRAPHIC INFORMATION SYSTEMS (GIS) MASTER PLANNING & DATA MANAGEMENT

Property	Current MP	New MP	Status
Cross Ranch State Park	1985	2020	Final Draft
Lewis & Clark State Park	1982	2020	Preliminary Draft
Crow Flies High State Recreation Area	None	2021	Initiated
Fort Stevenson State Park	1982	2021	Ready to Commence
Icelandic State Park	1984	2021	Kick-off July
Grahams Island State Park	1987	2022	
Lake Metigoshe State Park	1984/ 1988	2022	
Lake Sakakawea State Park	1983	2023	
Turtle River State Park	1997	2023	









TOTAL COST OF OWNERSHIP



PROJECT MANAGEMENT

CAPITAL IMPROVEMENTS, EXTRAORDINARY REPAIRS & SPECIALTY CARPENTRY



- Over 100 projects valued at over \$5.54 million
- 43 projects complete, 32 in-progress
- Specialty repairs include marinas & historic facilities



CAPITAL IMPROVEMENTS AND EXTRAORDINARY REPAIRS

SYSTEM-WIDE

- Firewood storage buildings
- Vault toilet replacements
- Fuel containment systems
- FEMA trailer shingling and repairs
- Fish cleaning station upgrades

FORT ABRAHAM LINCOLN STATE PARK

- Maintenance shop energy retrofit
- Cavalry Square siding and windows
- Road approach at Stumpf Natural Area
- CCC parking lot repairs

ICELANDIC STATE PARK

- Heritage Center geothermal change-over
- Road repairs (spring 2021)

LITTLE MISSOURI STATE PARK

- Trail repairs
- Mobile office building

FORT RANSOM STATE PARK

- Added the Percheron Wagon as a new rental
- Replaced the shop roof

CROSS RANCH STATE PARK

• Installed an RV dump station

SULLY CREEK STATE PARK

 Electrification of camp sites with 30/50 amp service

LEWIS & CLARK STATE PARK

Replacement cold storage building

LAKE SAKAKAWEA STATE PARK

- Replaced carpet in the Visitor's Center
- Replaced outdated HVAC in staff residence

FORT STEVENSON STATE PARK

· Replaced playground equipment in campground

LAKE METIGOSHE STATE PARK

- Repair the foundation on the dorms
- Repair and stabilization of the CCC Dining Hall

TURTLE RIVER STATE PARK

- Visitor Center exhibit renovation
- Conversion of cabins from seasonal to fullservice







EXTRAORDINARY REPAIR & CAPITAL IMPROVEMENTS

- Appropriation of \$1,141,920 for extraordinary repair
- Appropriation of \$1,755,000 in SIIF for capital projects
- One-time appropriation of \$634,126 for extraordinary repair



CAPITAL PROJECT	STATUS	
SCSP Campground Electrical	Completed September 2020	
GISP Bait Shop	Construction in-progress	
ISP Roads	Engineering in-progress	
FSSP DeTrobriand Marina Electrical	RFQ issued in December 2020	
FSSP DeTrobriand Lodge	RFQ A/E selection in January 2021	
PGSRA Campground	Engineering will end at 60% completion	
Department-Wide Rental Cabins	Budget scoping and site planning for placements	



CONSTRUCTION CARRYOVER & EXEMPTION

15-17 Biennium Carryover: \$1,054,779

- 21/22 projects are in-progress or complete
- Anticipate 3 projects will still be under construction at end of biennium
- Large projects held up with regulatory hurdles

17-19 Biennium Carryover: \$958,037

- 13/24 projects complete; 7 in-progress; 4 need to start
- Requesting exemption to carryover unspent funds into 21-23 biennium to complete in-progress construction projects



UNEXPECTED CHALLENGES

• Storm damage

- Cross Ranch, Fort Ransom, Turtle River tree & trail damage
- Storm related trail damage (landslides) at Little Missouri & Pembina Gorge

Ice damage

- Fort Stevenson Garrison Bay breakwater
- Marina infrastructure statewide

Flooding

- Fort Abraham Lincoln Campground
- Sully Creek State Park

Vandalism

- Fort Abraham Lincoln Hillside shelter burned down
- Fort Ransom entrance sign vandalized by fire and replaced

Emergencies

- Boat rescues
- Medical emergencies

Aged infrastructure

- Water lines break at LMSP
- LCSP septic system collapse
- Electrical outages
- Global health pandemic















SPECIAL PROJECTS UPDATES SOVEREIGN LANDS

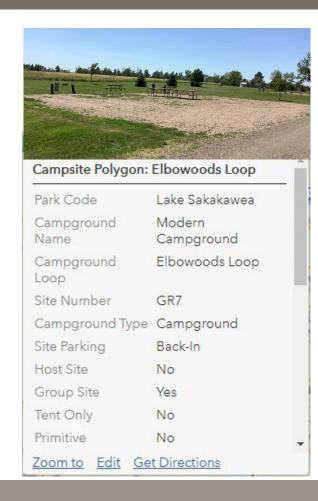
Appropriation: \$500,000

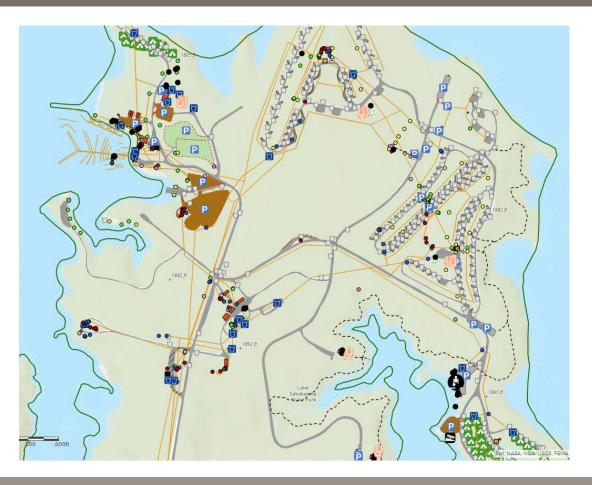
- \$250,000 grant to Fort Abraham Lincoln Foundation DBA Missouri
 Valley Heritage Alliance for Heritage River Landing @ Bismarck
 - Grant dollars expended in January 2020
- \$250,000 grant to Bismarck Parks and Recreation District for public access to sovereign lands located north of Sertoma Park
 - Grant dollars expended in October 2020



SPECIAL PROJECTS UPDATES RECREATION OPPORTUNITY MAPPING: \$75,000

- Inventory and mapping of fixed assets at all state parks
- Geo-located assets utilizing GIS technology
- Provides data to calculate cost of life cycle replacement
- Coordination of other recreation providers' data
- Public web viewer available February 2021







SPECIAL PROJECTS UPDATES STATE PARK VISITOR/CUSTOMER STUDY: \$150,000

- RFP was issued August 27, 2020
- Project was awarded to RSG with help from NDSU
- There are three surveys:
 - 1. Economic Impact Study
 - 2. Visitor and Non-Visitor Survey
 - 3. Community Survey
- Anticipated final report by May 2021
- The findings will help with future planning, development, marketing and management efforts





SPECIAL PROJECTS

ONE-TIME FUNDING UPDATES

EQUIPMENT REPLACEMENT:

\$440,000 with \$622,000 one-time funding from other funds

- 72" Riding Mowers 5
- Utility Vehicles 18
- Dump or Sewage Trailers 6
- Law Enforcement Vehicle Radios 25
- Utility Tractors 3
- Bobcat ToolCat 1
- All-Terrain Vehicles 5

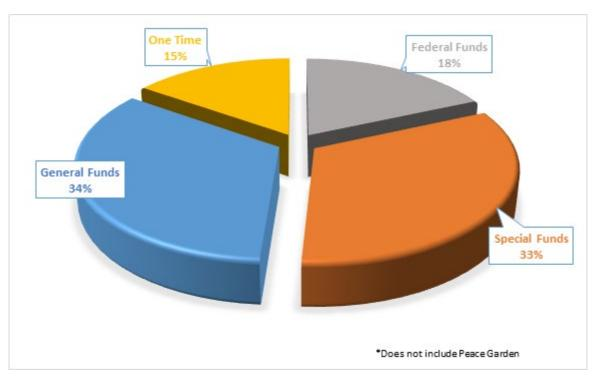
TRAFFIC COUNTERS: \$75,000

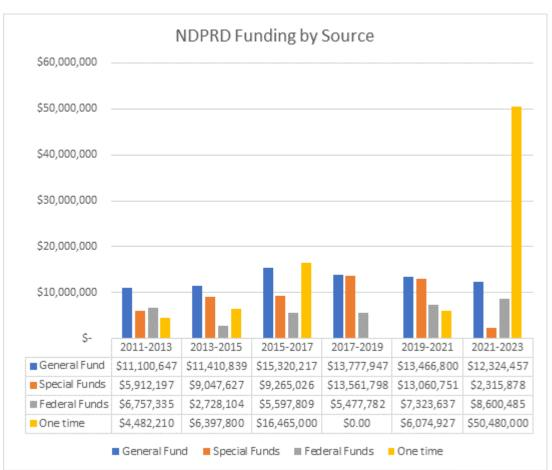
- RFP out until January 18, 2021
- Allocated funds to update technology to better understand customer trends
- Covers 3 parks ISP, FALSP, and FSSP



BUDGET FUNDING SOURCES

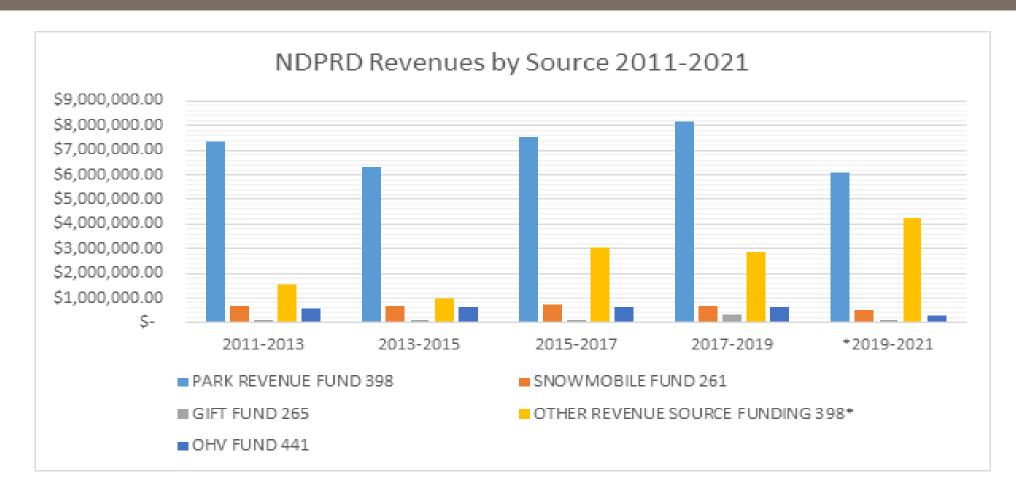
NDPRD Base Budget 2019-2021*







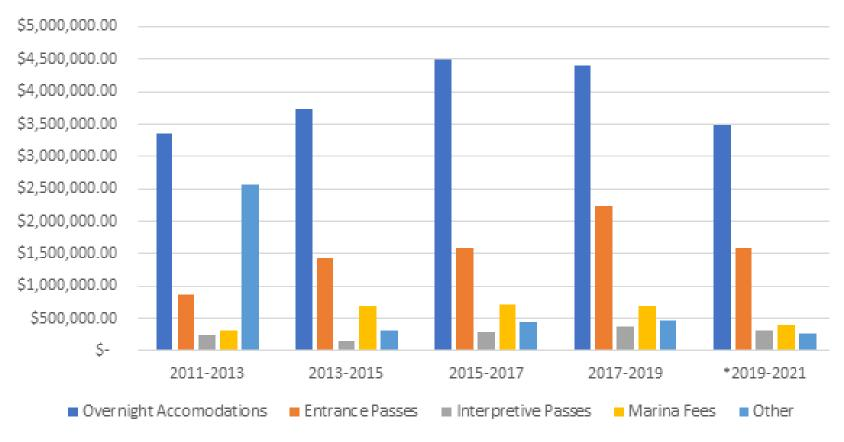
BUDGET- REVENUES





BUDGET- REVENUES CONTINUED

Park Revenue by Source 2011-2021

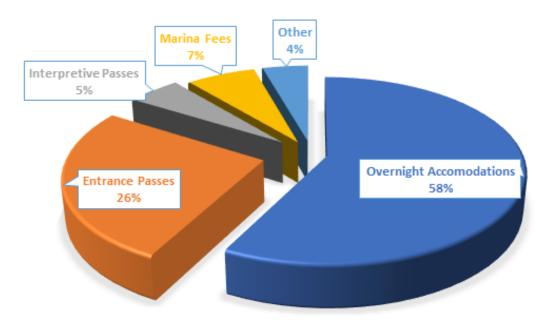




BUDGET-REVENUES

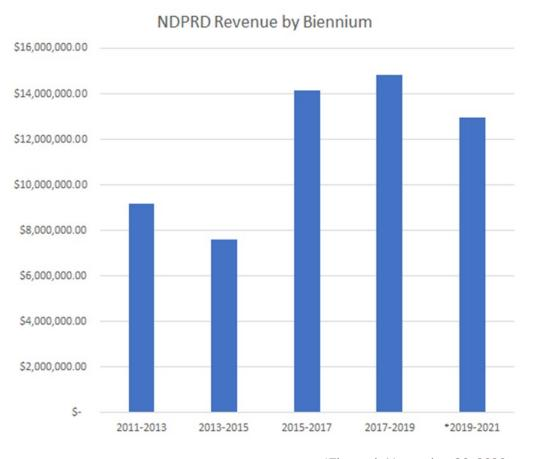
No	rth Dakota P	arks & Recrea	ation Departr	nent		
Annual Permit Sales and Revenue*						
	2016	2017	2018	2019	2020	
Annual Permits Sales	17,254	18,022	16,649	16,866	20,290	
Revenue						
Regular Permits	\$379,247.00	\$391,000.00	\$502,861.00	\$509,940.00	\$626,471.00	
Veteran Permits	\$ 1,110.00	\$ 1,040.00	\$ 2,653.00	\$ 61,190.00	\$ 64,064.00	
Senior Permits	\$ 40,569.00	\$ 46,596.00	\$ 61,218.00	\$ 3,108.00	\$ 2,856.00	
TOTAL REVENUE	\$420,926.00	\$438,636.00	\$566,732.00	\$574,238.00	\$693,391.00	
Price Categories						
Regular	\$25	\$25	\$35	\$35	\$35	
Disabled Veteran greater						
than 50% disability/POW	Free	Free	Free	Free	Free	
,,						
Disabled Veteran less						
than 50% disability	\$20	\$20	\$28	\$28	\$28	
Senior	\$20	\$20	\$28	\$28	\$28	
Duplicates	\$10	\$10	Eliminated	Eliminated	Eliminated	
*Based on Permit Year	,	,				

PERCENTAGE OF PARKS REVENUE BY SOURCE 2019-2021 BIENNIUM TO DATE





BUDGET-REVENUES



Mineral Revenues by Biennium \$4,000,000.00 \$3,500,000.00 \$3,000,000.00 \$2,500,000.00 \$2,000,000.00 \$1,500,000.00 \$1,000,000.00 \$500,000.00 2011-2013 2013-2015 2015-2017 2017-2019 *2019-2021

*Through November 30, 2020



EXECUTIVE RECOMMENDATION ADMINISTRATION LINE

State-wide Compensation package

- 2% salary increase each year of biennium
- Maintain state health insurance package with fully funded state-paid premium, no change to deduction
- Agency flexibility to provide additional increases

Retirement

■ Increase both employer and employee by 1% January 1, 2022



EXECUTIVE RECOMMENDATION

Natural Resource Line:

- Increase of \$19,864,435 or (96.4%) to \$40,479,028.
- Provide \$9.88 million infrastructure funding through bonding (breakdown on next slide).
- Provide \$10 million appropriation for park deferred maintenance from Legacy Fund earnings.

Recreation Line:

- Increase of \$21,285,397 or (228.3%) to \$30,608,957
- Provide \$20.6 million for park district infrastructure grants through bonding.



EXECUTIVE RECOMMENDATION ONE TIME FUNDING (OTHER FUNDS)

Provide \$9.88 million infrastructure funding through bonding

Seasonal & Park Ranger Housing	\$2,200,000	
Shoreline Repairs	\$500,000	
Marina Repairs/Enhancements	\$500,000	
Electric Service Upgrades	\$1,660,000	
Lake Metigoshe Scout Dining Hall	\$775,000	
Water Service Upgrades	\$1,100,000	
Fiber Upgrades	\$1,500,000	
Lagoon Studies and Repair/Enhancement	\$1,300,000	
Road/Camping Pad Repairs	\$350,000	
Total	\$9,885,000	



EXECUTIVE RECOMMENDATION STATE PARK MATCHING GRANT

 Provide Up to \$10 million for State Park Challenge Grant Program if Legacy Fund earnings exceed \$505 million on June 30, 2021









EXECUTIVE RECOMMENDATION LEWIS AND CLARK INTERPRETIVE CENTER LINE

- Transfer 3.75 FTE
- Transfer operating funds of \$1.28 million to the State Historical Society of North Dakota
- Includes Fort Mandan & Fahlgren Park





EXECUTIVE RECOMMENDATION ADJUSTMENTS

- Bank of North Dakota approved the \$3,000,000 loan for the International Peace Garden per Section 12 of the 2019-2021 budget appropriation, request appropriation for loan repayment
- Little Missouri State Park land leases expire November 1, 2021
 - \$190,652 for a five-year period ending in 2026
- Exemption language to complete 17-19 projects that have been started but may need the full construction season of 2021

AGENCY BILLS

- **HB1068:** A bill for an Act to amend and reenact subsection 2 of section 39-29-01 of the North Dakota Century Code, relating to the definition of an off-highway vehicle
- HB1097: A bill for an Act to amend and reenact section 55-08-07.2 of the North Dakota Century Code, relating to the state parks gift fund; and to provide a continuing appropriation
- SB2093: A bill for an Act to amend and reenact section 55-08-05 of the North Dakota Century Code, relating to parks and recreation charges for services
- SB2094: A bill for an Act to amend and reenact section 39-29-10 of the North Dakota Century Code, relating to the issuance of off-highway vehicle safety certificates by the parks and recreation department for completion of an off-highway vehicle safety training course



CURRENT INITIATIVES


- Work with landowners
- Trails
 - Databases
 - Signage
- Transportation signs
- Project management
- Launched statewide programing
 - 12 Months 12 Hikes Challenge
 - Adventure Challenge
- Little Missouri State Park 50th Anniversary





EXECUTIVE RECOMMENDATION INTERNATIONAL PEACE GARDENS

- 15% General Fund decrease
- Request for \$3 million loan; given \$5 million appropriation with additional one-to-one match from Manitoba
- Continue to coordinate on project management and maintenance needs



INTERNATIONAL PEACE GARDEN

House Appropriations – Education and Environment Subcommittee Hearing

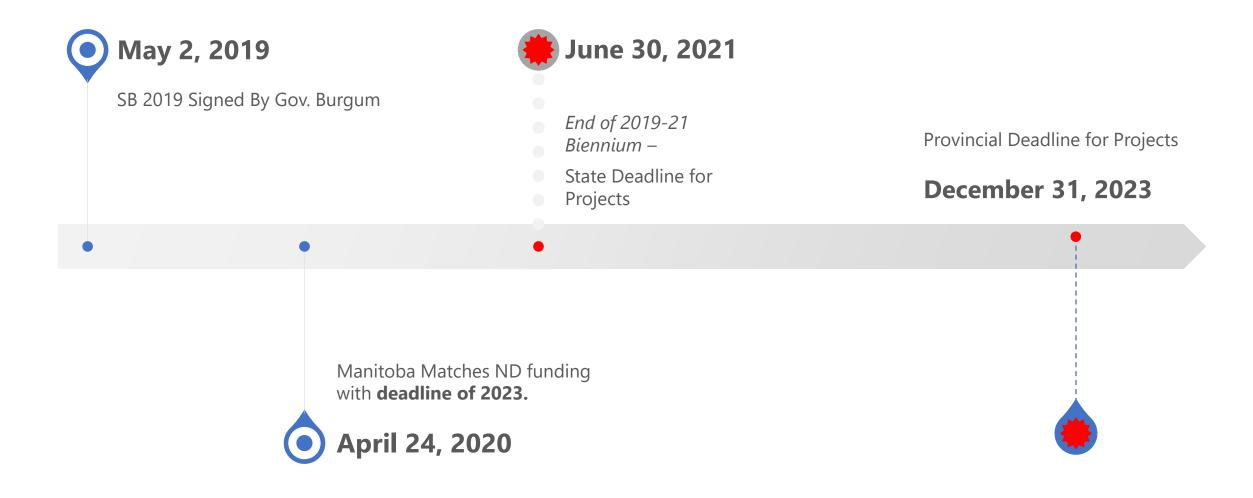


Historic Capital Funding

- Manitoba matched North Dakota's approx.
 \$6 million commitment in spring of 2020, about one year after N.D. funding approved
 - Expenses could not be incurred until match was secured
- Provincial match is good through 2023



Funding Match Timeline



\$3.5 million committed of the total \$12 million:

- U.S. and Canadian combined
- (29 percent)
- All funds projected to be committed by end of biennium

Project Progress

Month	Forecast Commitment Amount (USD)
December 2020	\$3,511,477 (spent and committed)
January 2021	IFC Documents
February 2021	\$125,000
March 2021	\$614,739
April 2021	\$1,839,834
May 2021	\$2,180,693
June 2021	\$2,120,284
July 2021	\$110,538

Project Progress

Construction Management At-Risk delivery to maximize efficiency and value

Construction Management At-Risk brings
 the contractor into the project early, in the
 design phase, to help inform design
 decisions and encourage value for money

Project Progress

Conservatory Expansion

- To sustainably house one of the world's most unique conservation collections
- To expand options to generate more revenue from event rentals and general visitorship
- Increase research opportunities from state, provincial and global institutions
- Increase educational opportunities and experiences for K-12

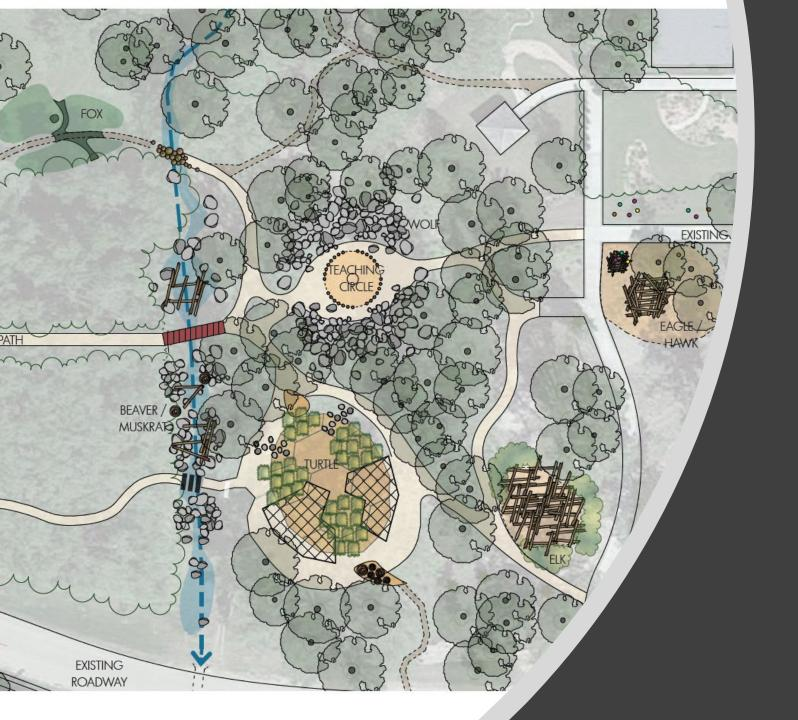




Conservatory Expansion


SchematicDesign





Children's Educational and Experiential Play Area

- Schematic Design
- Increasing offerings for all generations
- Geographical, cultural and biological components for school and youth groups



Children's Educational and Experiential Play Area





