

HOUSE BILL 1012


House Appropriations | Human Resources Division Representative Jon Nelson, Chairman

NORTHWEST HUMAN SERVICE CENTER OVERVIEW

Charlotte Ferrell, Regional Director

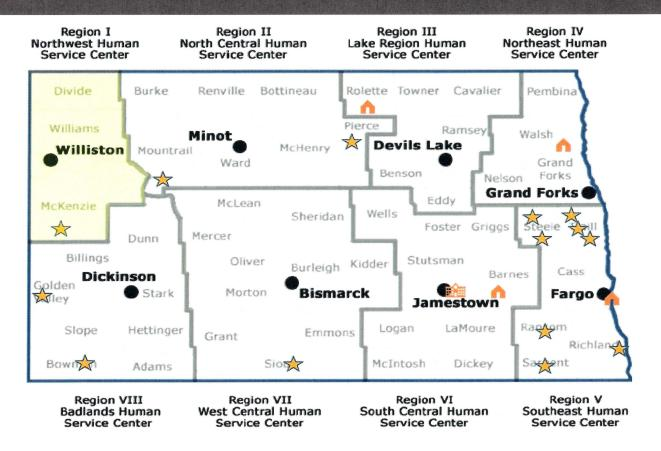
Dakota | Human Services Be Legendary.™

Northwest Human Service Center Region I



Public Behavioral Health System

8 Regional Human Service Centers + 14 Outreach Offices 4 Satellite Clinics 1 North Dakota State Hospital

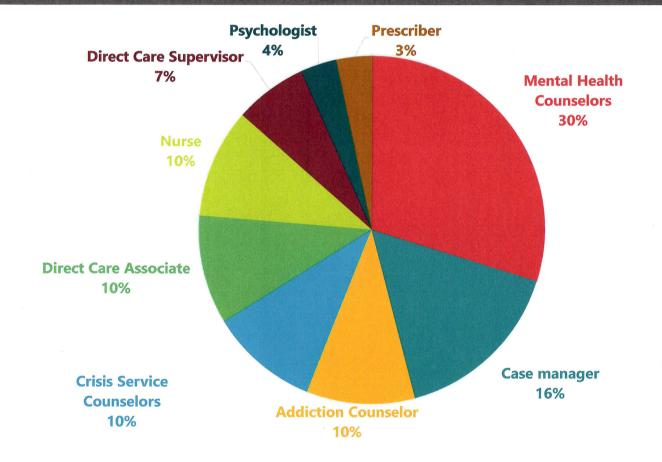


Department of Human Services

NWHSC							
19-21	19-21 21-23 #			Assignment of Requested FTE			
Authorized FTE Base	AuthorizedRequestedBaseFTEFTERealigned	vacancies 12-31-20 (from base)	% of FTE	Descriptor	# of FTE		
47.30	35.55	35.55	9.55	17% 83%	Client Facing Administration Behavioral Health	6 29.55	

COVID INFO	Telework Headcount		
 Initial expansion of telehealth capacity and retained	Pre-COVID	Current	
limited in-person care Maintained crisis response throughout Returned to primarily in-person care in November	0	2	

Northwest Human Service Center Behavioral Health FTE Breakdown

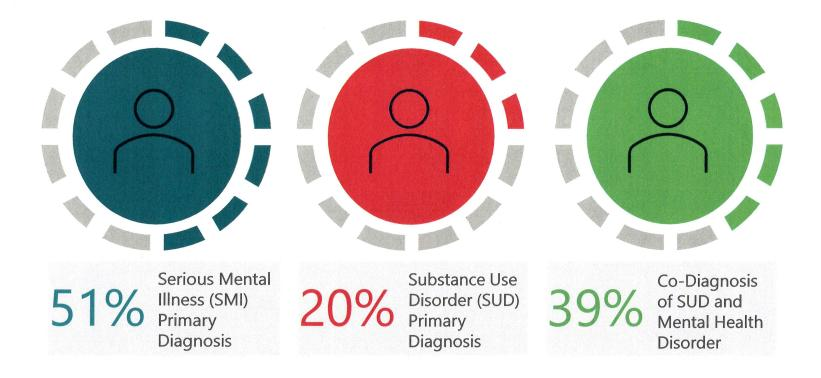


Crisis Services Staffing Northwest Human Service Center

Existing Crisis Staff FTE	New Crisis Staff FTE (3)	NWHSC
N/A	Ь	Filled
N/A	2	Vacant

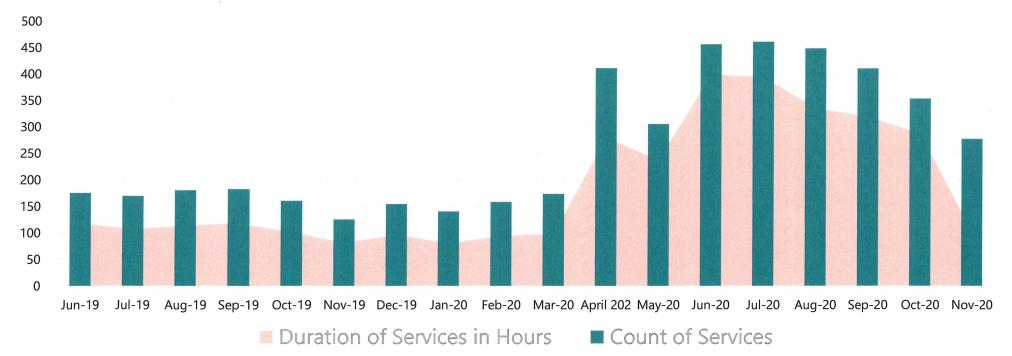
Northwest Human Service Center Our Clients

The Northwest HSC provided services to 1,947 clients between March 2019 and Nov. 2020.



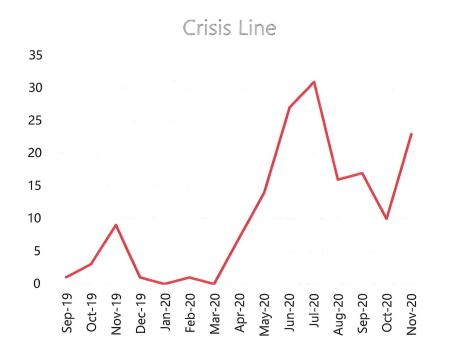
Northwest Human Service Center Telehealth Services

Northwest HSC transitioned quickly to provide telehealth services to clients during the COVID-19 pandemic to ensure continued necessary services while maintaining safety.



Northwest Human Service Center Crisis Services

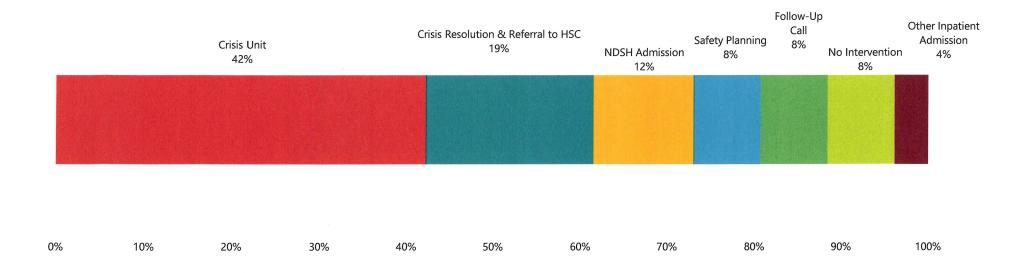
Northwest HSC provided 358 crisis services from September 2019 through Nov. 2020.



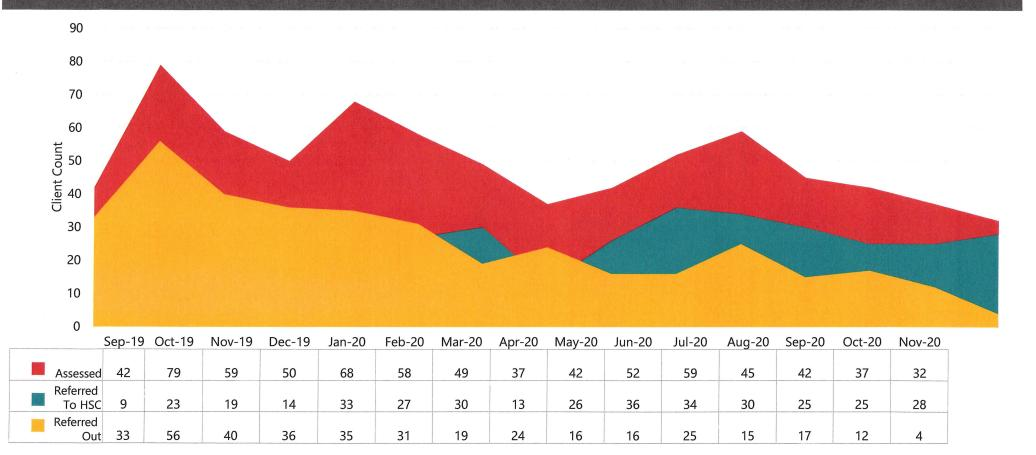


Northwest Human Service Center Disposition following Screening and Triage of Crisis Services

Between September 2019 through November 2020, Northwest HSC triaged and screened 27 individuals for crisis services. Of those individuals, 73% were either referred to Crisis Unit, Crisis Resolution & Referral to HSC, or North Dakota State Hospital.



Northwest Human Service Center Open Access

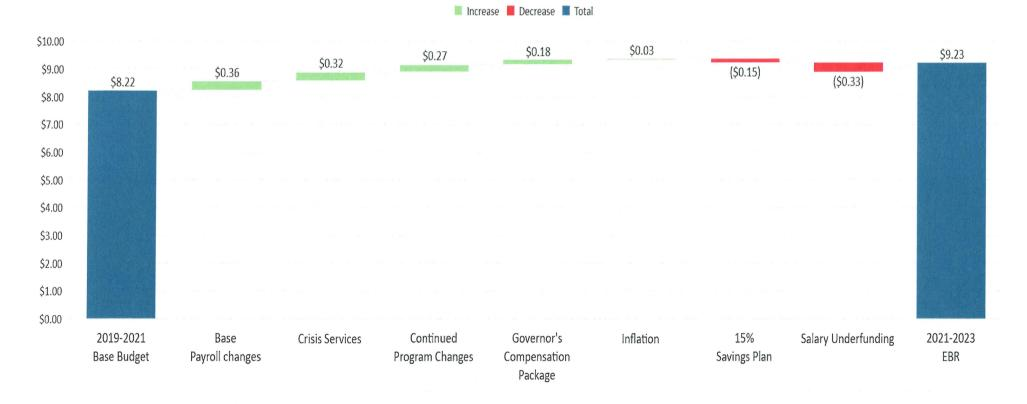


Overview Of Budget Changes

Description	2019-2021 Budget	Increase/ (Decrease)	2021-2023 Executive Budget
Salaries and Wages	5,442,034	542,202	5,984,236
Operating	1,247,057	10,203	1,257,260
Grants	1,529,884	457,942	1,987,826
Total	8,218,975	1,010,347	9,229,322
General Fund	5,565,421	(299,266)	5,266,155
Federal Funds	1,735,897	538,265	2,274,162
Other Funds	917,657	771,348	1,689,005
Total	8,218,975	1,010,347	9,229,322
Full Time Equivalent (FTE)	35.55	0	35.55

Overview of Budget Changes (In Millions)

North West Human Service Center Total Funds



General Fund Changes (In Millions)

North West Human Service Center General Fund



📕 Increase 📕 Decrease 📕 Total

Overview Of Budget Changes By Expense Category

Expense Category	2017 – 2019 Expenditures	2019 - 2021 Base Level Budget	2019 - 2021 Year 1 (SFY 20)	Increase/ (Decrease) to 2021 - 2023	2021 – 2023 Executive Budget Request
51x Salary & Benefits	4,453,580	5,442,034	2,103,339	542,202	5,984,236
52x Travel	95,782	70,359	36,252	-	70,359
53x Supply	34,209	46,960	16,969	(3,963)	42,997
54x Postage & Printing	9,668	15,440	4,012	1,686	17,126
55x Equipment Under \$5,000	20,960	1,840	474	1,660	3,500
58x Rent/Leases - Bldg./Equip	944,428	997,737	491,552	-	997,737
59x Repairs	20,723	2,400	5,452	7,820	10,220
61x Professional Development	9,035	5,240	4,406	3,000	8,240
62x Fees - Operating & Professional	17,118	62,654	14,580	-	62,654
60x IT Expenses	44,488	44,427	27,043	-	44,427
71x Grants, Benefits, & Claims	1,321,138	1,529,884	698,712	457,942	1,987,826
Total	6,971,129	8,218,975	3,402,791	1,010,347	9,229,322

OVERVIEW OF BUDGET CHANGES BY FUNDING SOURCE

Expense Category	2017 - 2019 Biennium Expenditures	2019 - 2021 Base Level Budget	2019 - 2021 Year 1 (SFY 20)	Increase/ (Decrease) to 2021 - 2023	2021 - 2023 Executive Budget Request
General	4,284,393	5,565,421	1,945,233	(299,266)	5,266,155
Federal	2,165,883	1,735,897	1,121,106	538,265	2,274,162
Other	520,851	917,657	336,452	771,348	1,689,005
Total	6,971,127	8,218,975	3,402,791	1,010,347	9,229,322