





### North Dakota Aeronautics Commission Budget Hearing

SB 2006

Senate Appropriations January 12<sup>th</sup>, 2021

Kyle Wanner, Executive Director

### Aeronautics Commission – Statutory Authority

#### North Dakota Century Code Chapters 2-05, 2-08, 57-40.5, 57-43.3

#### **Major Statutory Responsibilities:**

- Encourage the establishment & maintenance of public airport and navigational facilities.
- Cooperates with federal and local government in the promotion & development of aeronautical activities
- Represents the state and industry in all matters relating to aeronautical activities.
- Regulatory functions aircraft registrations, aircraft excise & fuel tax, aerial application, aircraft dealers

#### **Audit for Biennium Ended June 30<sup>th</sup>, 2019:**

The audit did not identify any exceptions or defaults.



## Additional Core Agency Duties

- Airport Infrastructure Grant Funding
- Airport Planning Support
  - Airport Layout Plan Development
  - Airport Inspections
  - Airspace Analysis
  - Airport Management Support and Resources
- Update Statewide Aviation Publications and Planning Documents
- Aviation Education Promotion and Grant Funding
- Own and Manage Two Public Airports: International Peace Garden Airport and Garrison Dam Recreational Airpark

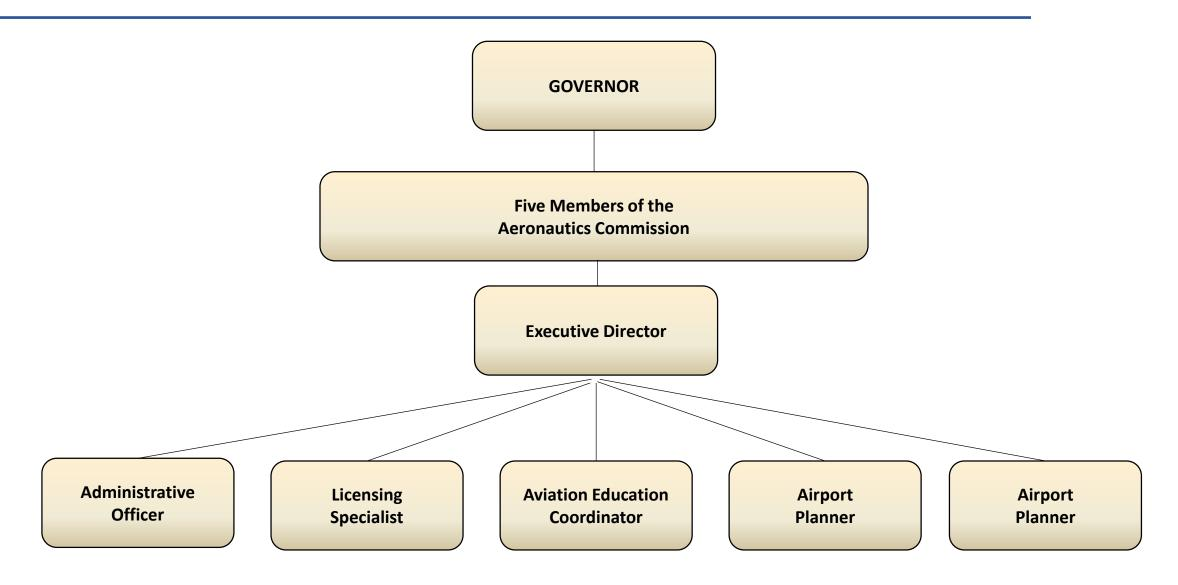


## Agency Programs

- Passport Program
- Aviation Museum Support
- Flight Training Assistance Program (FTAP)
- Airport Internship Program
- Aviation Education Grants
- Aviation Career Day Involvement
- Youth Aviation Art Contest
- High School Curriculum Assistance
- Windsock Program
- Airport Supply Surplus
- Aerial Applicator Alert Map
- Statewide Automated Weather Observation System (AWOS) Maintenance Program



## Current Organizational Chart



## Organization/Leadership – Aeronautics Commission

#### **5 Member Commission Appointed by the Governor**



Warren Pietsch, Minot



Jay B. Lindquist, Hettinger



Kyle Humann, Mandan



Dr. Kim Kenville, Grand Forks



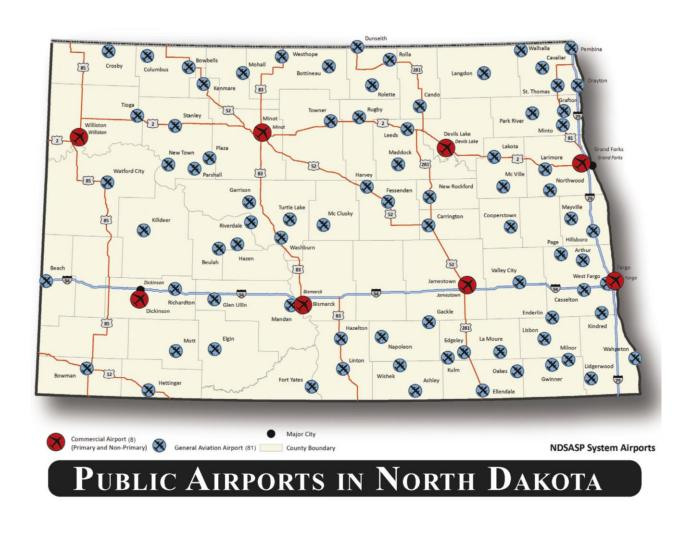
Cindy Schreiber-Beck, Wahpeton

## North Dakota's Airport System

- 89 Public-Use Airports in North Dakota
  - 71 airports are paved
  - 18 airports maintain turf only runways
- 54 are eligible to receive federal funding
- 35 are maintained utilizing state and local funding only
- Over 200 private airstrips also exist throughout the state

#### **According to the 2015 Economic Impact of Aviation Study**





### Major Biennial Accomplishments

#### Completed Updates to the Aviation Information Management System (AIMS) to enable efficient processing for:

· Aircraft registrations

- Aerial Applicator licensing
- Aircraft excise tax payments
- Efficient outreach to aviation community

Aircraft Dealer licensing

#### Adapting to COVID-19 environment

- Communication with airports/governor's office
- In Fiscal Year 2020: North Dakota airports received \$69 million in reimbursable federal CARES grants to utilize on staff salaries and operational costs during the pandemic. An additional \$88 million was also received for airport development projects.
- Successfully reacted to changes in environment to maximize federal funding and utilized state funding to provide additional assistance to airports
- Redeveloped and re-prioritized the statewide Capital Improvement plan for airport development projects taking into account projects that are impacted by COVID-19 and updated revenue forecasts for "Operation Prairie Dog" funds.

#### Airport Grant Funding

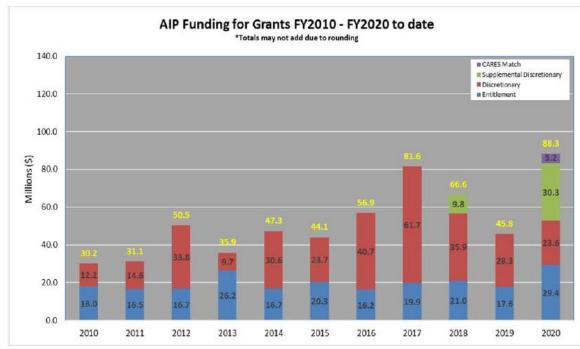
- Provided \$7 million in Airport infrastructure grants to 313 airport projects
- Provided \$7 million in Airport grants from one-time SIIF funding for Dickinson and Watford City airport projects.
  - \$13 million in one-time SIIF allocation remains for planned allocation to Dickinson in the Summer of 2021 to complete their Runway Reconstruction project.



COVID-19 has led to significant impacts to passenger demand

## Historical Federal Funding for North Dakota Airports

#### North Dakota Grant Funding FY2010 – FY2020; Supplemental Appropriations and CARES Act



#### Supplemental Discretionary Intent to Award

-6 Grants Totaling \$39,010,091

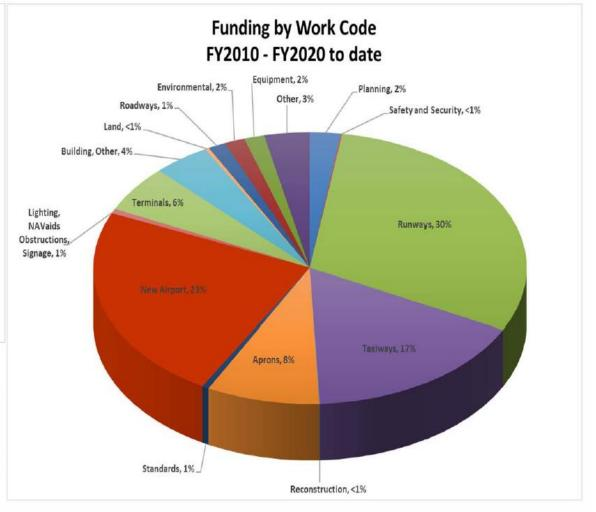
Fiscal Year	Grants	Total
2018	4	\$31,760,091
2019	1	\$2,400,000
2020	1	\$4,850,000

<sup>\*</sup>FY2020 Supplemental will receive CARES Funds for 100% match as long as funding is available

#### **CARES Act**

-53 Grants Totaling \$69,489,703

Airport Type	Grants	Total
Small Hub	1	\$21,637,515
Non-Hub	6	\$45,408,388
Commercial Service	1	\$1,352,800
General Aviation	45	\$1,091,000



### North Dakota's Return on Investment

#### From 2011-2020 (last 10 years):

- North Dakota has received \$548 million from Federal Government for Airport projects (not including CARES funds)
- The State of North Dakota has invested a total of \$151 million in airport projects.
  - Over the last 10 years for every \$1 dollar that the state invested in airports, we have been able to leverage/receive approximately \$3.63 from the Federal Aviation Administration.



### Biennium Project Highlights – Commercial Service

#### Fargo

- Cargo Apron Expansion
- Snow Removal Equipment Building Expansion

#### Grand Forks

Environmental work for future crosswind and primary runway upgrades

#### Devils Lake

Snow Removal Equipment Upgrades

#### Jamestown

Terminal Apron Reconstruction



Fargo – Cargo Apron Expansion (2020)

### Biennium Project Highlights – Commercial Service

#### Minot

General Aviation Apron Rehabilitation

#### Bismarck

Primary Runway Rehabilitation – Final phase completed

#### Dickinson

Parallel taxiway construction completed

#### Williston

- New airport successfully opened Fall of 2019
- Crosswind Runway construction completed Fall of 2020



Williston Airport Crosswind Runway (2020)


## Biennium Project Highlights – General Aviation

#### **Runway Rehabilitations**

- Cando
- Mohall (runway extension)
- Watford City (ongoing)

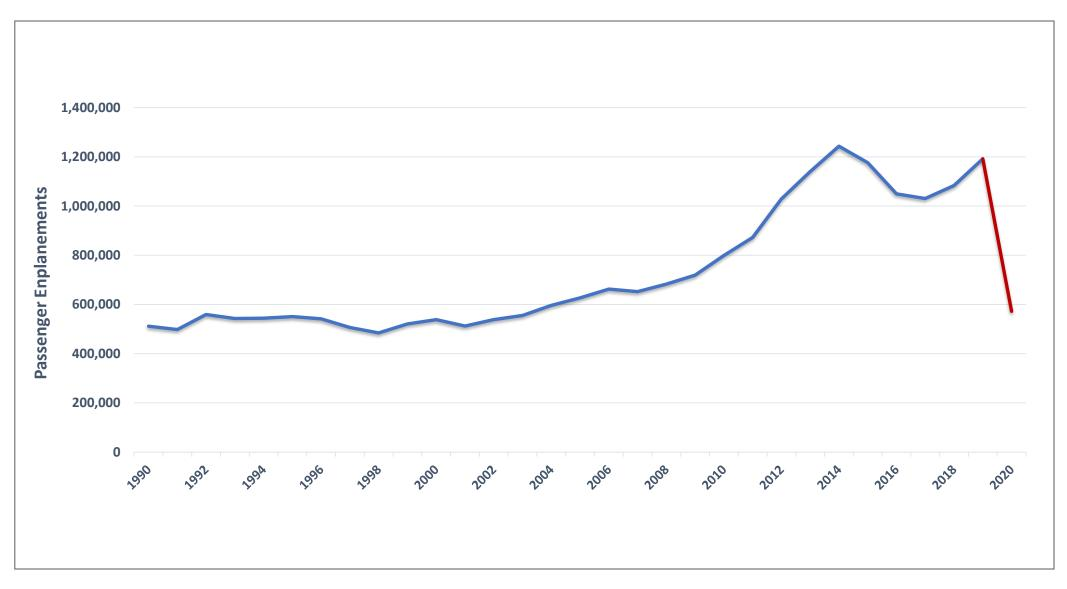
#### **Taxiway/Apron Rehabilitations**

- Hillsboro
- Tioga
- Washburn
- Garrison
- Hettinger
- Mandan
- Wahpeton

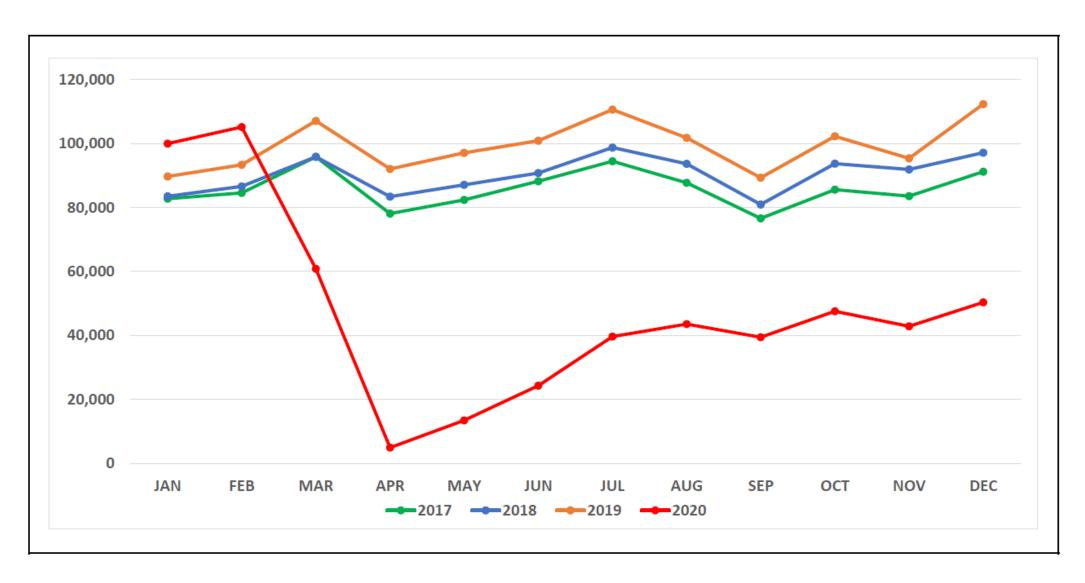


Hillsboro taxiway construction (2020)

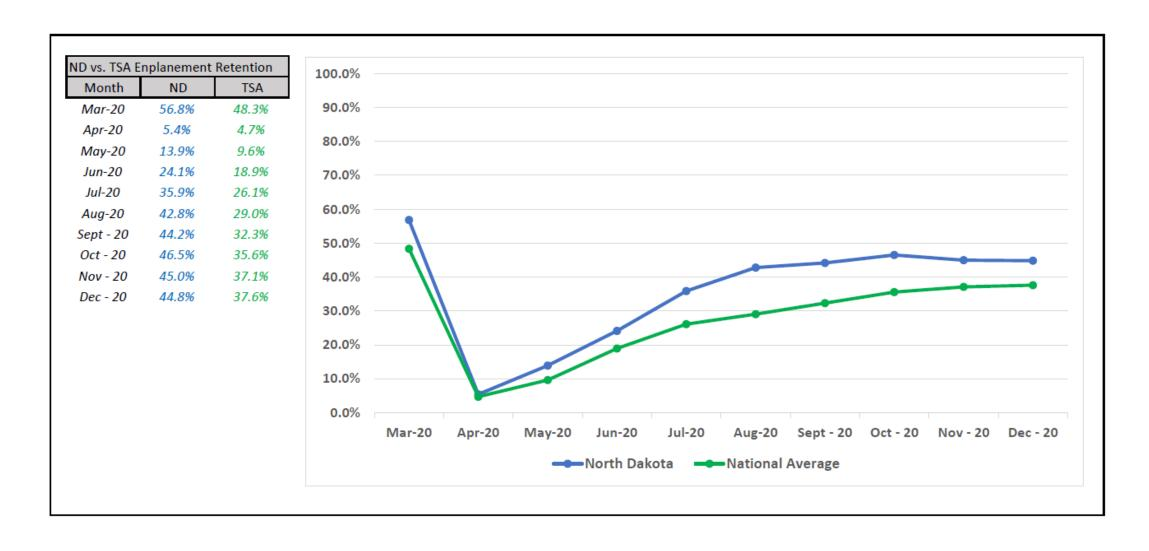
### North Dakota – Historical Airline Boarding Numbers



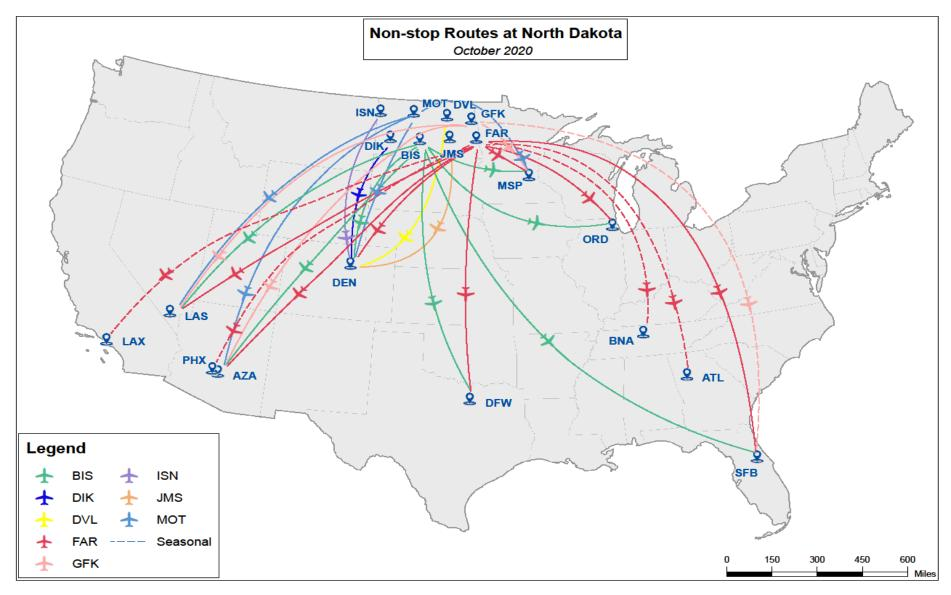
## North Dakota Airline Passenger Boarding Trends



### North Dakota versus National Average

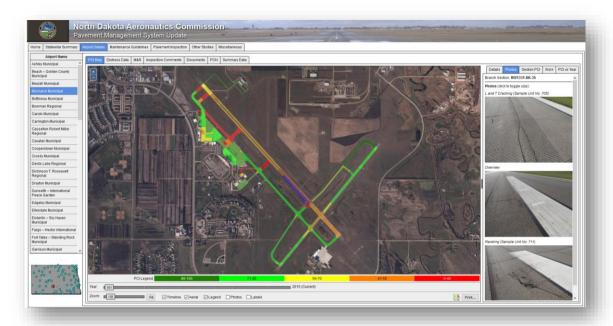


## North Dakota Air Service Route Map

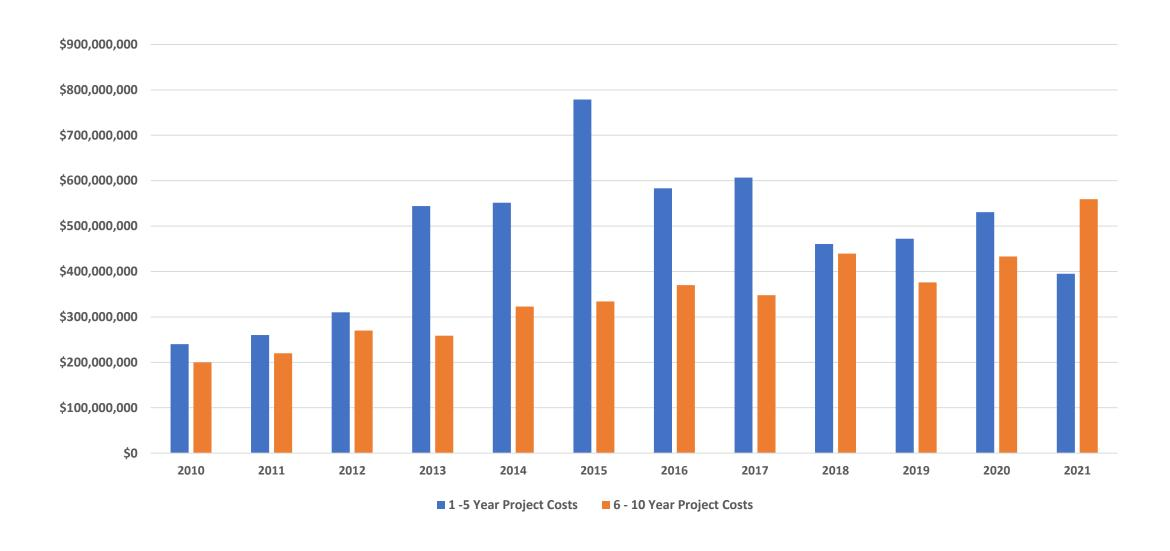


### Next Biennium Goals/Plans

- Continue to support the aviation industry's recovery from COVID-19 pandemic
  - Fully understand Federal Airport Infrastructure program and funding availability as Congress finalizes relief and funding packages
  - Leverage federal funds where possible and utilize state grant funds on high priority projects
- Statewide Pavement Condition Index Study
  - Approximately 60 million square feet of pavement exists on our airports
  - Study conducted every 3 years to update online interactive database
  - Helps to prioritize federal and state funding and identifies best practices and recommendations for cost beneficial pavement management techniques



## North Dakota Airport Infrastructure Needs Analysis



### Major Airport Projects on Horizon

#### **Commercial Aviation Major Projects**

- **Dickinson:** final phase of Runway Reconstruction/Extension
- Fargo: Terminal Apron Reconstruction
- Bismarck: Major Airfield Drainage Improvements
- Minot: Cargo Apron Reconstruction
- Jamestown: Parallel Taxiway Rehabilitation
- Grand Forks: Crosswind Runway Reconstruction/Extension & Primary Runway Reconstruction
  - \$115 million total estimated cost (project years: 2021 2027)

#### **General Aviation Runway Rehabilitations**

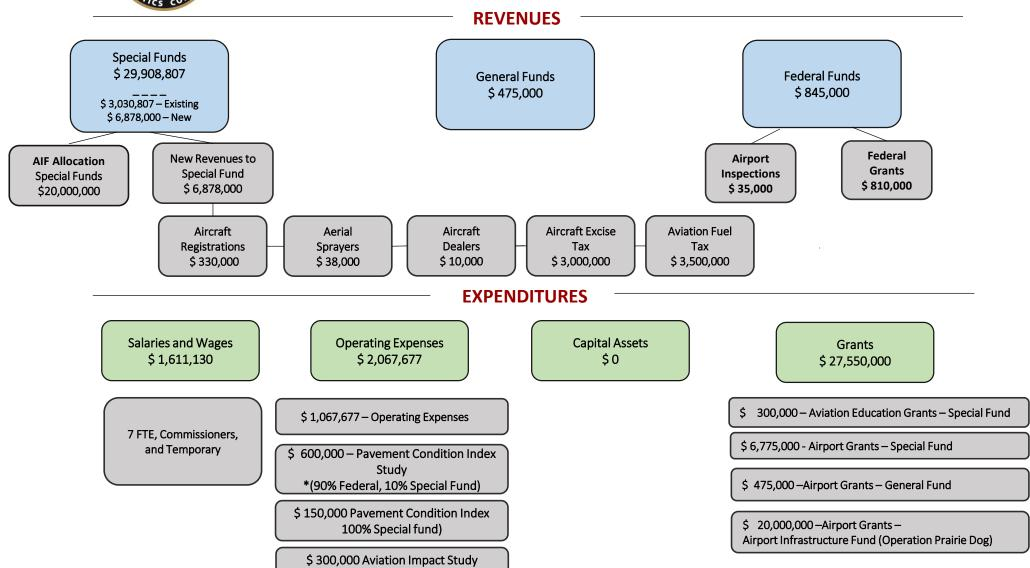
- Beach
- Carrington
- Crosby
- Glen Ullin
- Hazen
- New Rockford
- Watford City (in progress)



Fargo – Passenger Terminal (summer 2020)



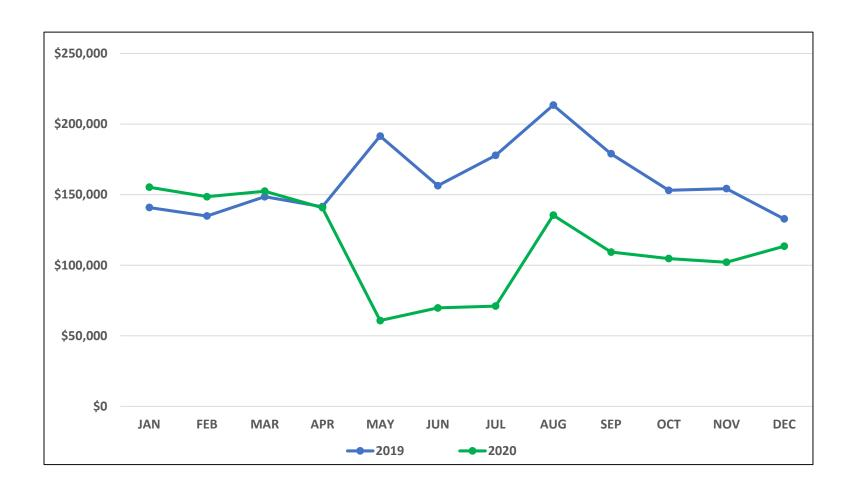
# North Dakota Aeronautics Commission 2019 – 2021 Proposed Executive Budget Recommendation \$ 31,228,807



\* (90% Federal, 10% Special Fund)

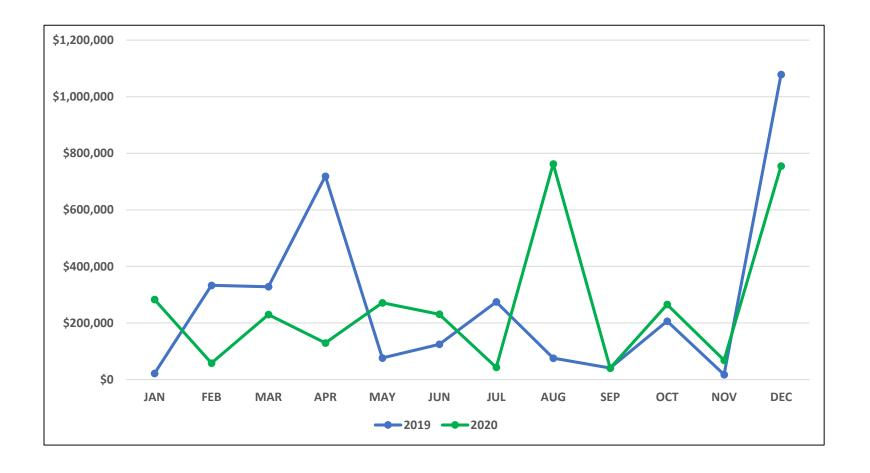
### Revenue Impacts of COVID-19 – Aviation Fuel Tax

Month	<u>2019</u>	<u>2020</u>	% Change
JAN	\$140,925	\$155,293	9.3%
FEB	\$134,866	\$148,531	9.2%
MAR	\$148,532	\$152,471	2.6%
APR	\$141,487	\$140,795	-0.5%
MAY	\$191,540	\$60,798	-215.0%
JUN	\$156,404	\$69,763	-124.2%
JUL	\$177,867	\$71,028	-150.4%
AUG	\$213,482	\$135,437	-57.6%
SEP	\$179,013	\$109,333	-63.7%
OCT	\$153,094	\$104,712	-46.2%
NOV	\$154,281	\$102,115	-51.1%
DEC	\$132,871	\$113,487	-17.1%
TOTAL	\$1,924,362	\$1,363,763	-41.1%



### Revenue Impacts of COVID-19 – Aircraft Excise Tax

<u>Month</u>	<u>2019</u>	<u>2020</u>	% Change
JAN	\$21,626	\$282,991	92.4%
FEB	\$333,193	\$58,108	-473.4%
MAR	\$328,226	\$229,783	-42.8%
APR	\$718,867	\$129,423	-455.4%
MAY	\$76,327	\$271,304	71.9%
JUN	\$124,559	\$230,983	46.1%
JUL	\$274,427	\$43,260	-534.4%
AUG	\$75,690	\$762,283	90.1%
SEP	\$40,900	\$40,571	-0.8%
OCT	\$206,500	\$265,590	22.2%
NOV	\$17,540	\$68,297	74.3%
DEC	\$1,078,632	\$755,103	-42.8%
TOTAL	\$3,296,487	\$3,137,696	-5.1%



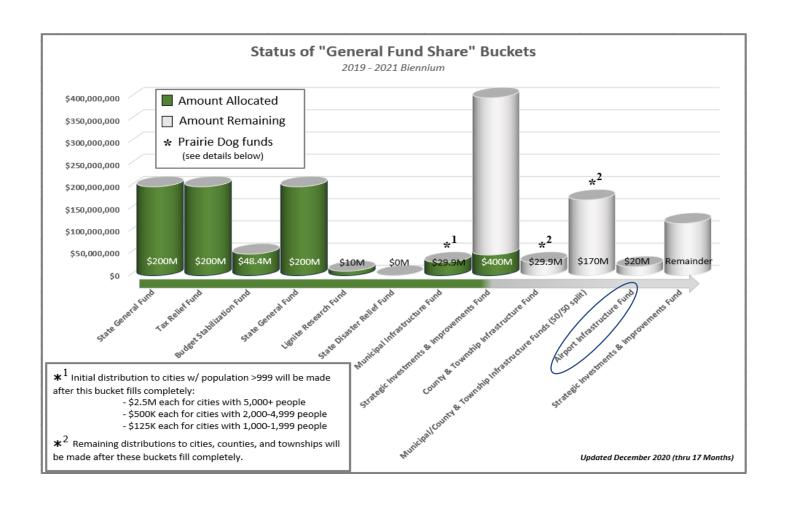
### Requested Language Change

Update the language in Section 3 to allow continuing appropriation of Airport Infrastructure Funds that may be received next biennium from "Operation Prairie Dog".

**SECTION 3. ESTIMATED INCOME - AIRPORT INFRASTRUCTURE FUND – AIRPORT GRANTS.** The estimated income line item in section 1 of this Act includes \$20,000,000 from the airport infrastructure fund for the aeronautics commission to provide grants to airports during the biennium beginning July 1, 2021, and ending June 30, 2023. Section 54-44.1-11 does not apply to this funding, and any additional funds not spent by June 30<sup>th</sup>, 2023, must be continued into the biennium beginning July 1<sup>st</sup>, 2023 and ending June 30<sup>th</sup>, 2025, and may be expended only for providing grants to airports.

### Related Legislation

**HB 1132 (Gap Bonding Proposal):** would deposit \$20 million into the Airport Infrastructure Fund due to the fund not filling this biennium due to downturn in oil prices from COVID-19.



## Questions

