

2020 Annual Report

### NORTH DAKOTA PUBLIC FINANCE AUTHORITY

### **Industrial Commission of North Dakota**

Doug Burgum Governor Chairman

Wayne Stenehjem Attorney General

Doug Goehring Agriculture Commissioner

### **Advisory Committee**

Keith Lund Grand Forks

Linda Svihovec Bismarck

John Phillips Beulah

### Staff

DeAnn Ament Executive Director

Benita Eberts Business Manager

## NORTH DAKOTA PUBLIC FINANCE AUTHORITY

### 2020 Annual Report

### CONTENTS

North Dak	tota Public Finance Authority	1
Capital Fi	nancing Program	2
Capital Fi	nancing Disaster Loan Program	4
State Revo	olving Fund Program	5
Industrial	Development Bond Program	7
Other Bon	ds	8
Biennial D	Debt Service Requirements	8
Attachmer	nt 1: Loans Made 1977 through 2020	
	1977 General Bond Resolution	
Part B:	Local Governmental Assistance Program (1985)	1-3
Part C:	Government Assistance Program (1990)	1-3
Part D:	Insured Water System Revenue Bonds (1999)	1-3
Part E:	Capital Financing Program Disaster Loan	1-4
Part F:	Capital Financing Program	1-5
Part G:	Clean Water State Revolving Fund Program	1-10
Part H:	Drinking Water State Revolving Fund Program	1-19
Part I:	Industrial Development Bond Program	1-27
Part J:	Direct Loans.	
	nt 2: Bonds Issued 1977 through 2020	
	1977 General Bond Resolution	
	Local Governmental Assistance Program	
Part C:	Insured Water System Revenue Bonds	.2-1
	Government Assistance Program	
	Taxable Insured Water System Refunding Bonds	
	Capital Financing Program	
	Capital Financing Disaster Loan Program	
Part H:	State Revolving Fund Program	2-3
Part I:	Industrial Development Bond Program	2-3

#### NORTH DAKOTA PUBLIC FINANCE AUTHORITY

The North Dakota Public Finance Authority (PFA) was established for the purpose of making loans to political subdivisions of the State through the purchase of municipal securities which, in the opinion of the Attorney General of North Dakota, are properly eligible for purchase by the PFA. Subject to credit and program requirements, a loan can be made by the PFA to a political subdivision for any purpose for which the political subdivision has the legal authority to borrow money through the issuance of municipal securities. Certain types of municipal securities issued under N.D.C.C. ch. 40-57 (MIDA bonds) may also be purchased by the PFA.

The PFA, which is under the operation, control and management of the Industrial Commission of North Dakota, is a self-supporting state agency. The costs and expenses of operation of the PFA are financed with earnings on program assets and fees paid by participating political subdivisions.

Obligations of the PFA which are issued to provide funds to purchase municipal securities do not constitute a debt or liability of the State or a pledge of the faith or credit of the State. All obligations of the PFA are payable solely from revenues or program assets pledged or available for their payment as authorized by law. The PFA has no authority to incur any indebtedness or liability on behalf of or payable by the State.

The PFA is authorized by statute (N.D.C.C. § 6-09.4-10(1)) to establish and maintain a reserve fund for its bonds. The Legislative Assembly has made a non-binding pledge to the PFA to replenish the reserve fund if it is depleted by the default of a political subdivision. Section 6-09.4-10(4) provides that "there shall be appropriated by the legislative assembly and paid to the PFA for deposit in the reserve fund, such sum, if any, as shall be certified by the industrial commission as necessary to restore the fund to an amount equal to the required debt service reserve." Because future Legislative Assemblies are not legally obligated or required to appropriate moneys certified as necessary by the Industrial Commission, this statutory provision is referred to as a "moral obligation." There has never been the need to request an appropriation for the reserve fund.

#### Mission

To develop rural and urban North Dakota by providing political subdivisions and other qualifying organizations access to flexible and competitive financing options for their local qualifying projects.

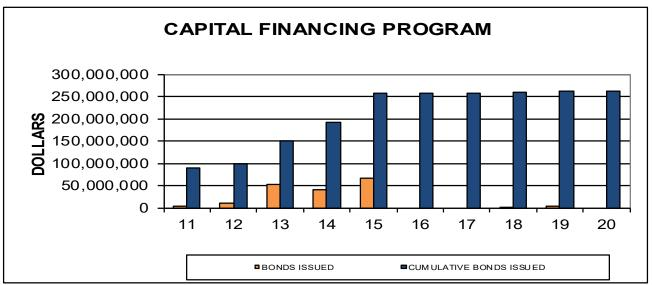
#### **Vision Statement**

A municipal bond market that realizes the competitive advantage of utilizing the North Dakota Public Finance Authority's (PFA) superior bond rating to issue municipal securities, resulting in lower interest rates to fund local projects. A PFA that enables customers to utilize on-line services, such as accessing account information or applying for additional financing. A PFA that leads a cooperative effort with other state agencies to combine available resources into programs that finance infrastructure and improvements for political subdivisions and other qualifying organizations. A State that recognizes the PFA as the leader in providing municipal financing for local projects.

#### CAPITAL FINANCING PROGRAM

Under its Capital Financing Program (CFP), the PFA makes loans for the purpose of financing projects or improvements for which political subdivisions are legally authorized to borrow money through the issuance of municipal securities. Subject to credit requirements and certain program requirements, financing is available in any dollar amount.

The interest rates payable by a political subdivision are market rates, which are set through a competitive bid process when the PFA issues and sells its bonds to fund a loan. The interest rates paid by the PFA on its bonds are the same rates a political subdivision will pay on its municipal securities sold to the PFA.



On September 26, 2018 the Capital Financing Program was upgraded from a rating of "A+" to "AA-" by Standard & Poor's Ratings Group.


There were no CFP Bonds issued in 2020.

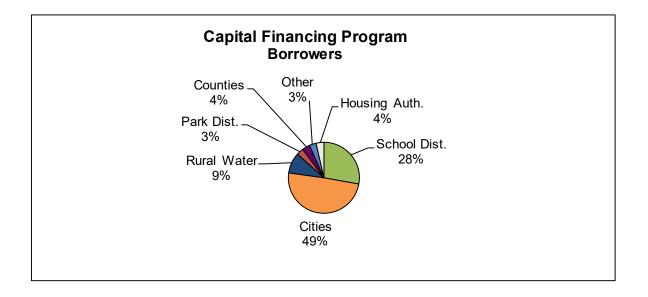
The total outstanding amount of CFP Reserve Fund Letters of Credit at December 31, 2020, was \$27,079,973. The CFP Reserve Fund Letters of Credit are issued to meet the requirement of the CFP General Bond Resolution that the PFA maintain reserves for each series, equal to the largest aggregate amount of principal and interest due in any twenty-four-consecutive month period. The CFP Reserve Fund Letters of Credit are issued by Bank of North Dakota (BND).

As of December 31, 2020, the total cumulative amount of bonds issued under the CFP General Bond Resolution was \$261,995,000 and the total outstanding amount of bonds under the CFP General Bond Resolution was \$139,260,000.

Part F of Attachment 1 beginning on page 1-5 of this Report contains a complete list, as of December 31, 2020, of all loans made by the PFA with proceeds of CFP Bonds issued under the CFP General Bond Resolution, including the name of each political subdivision, the original amount of each loan, and the outstanding principal of each loan.

Part F of Attachment 2 on page 2-1 of this Report contains a complete list, as of December 31, 2020, of all series of Capital Financing Bonds issued under the CFP General Bond Resolution, including the original dollar amount and the outstanding principal amount of each series of CFP Bonds.





#### CAPITAL FINANCING DISASTER LOAN PROGRAM

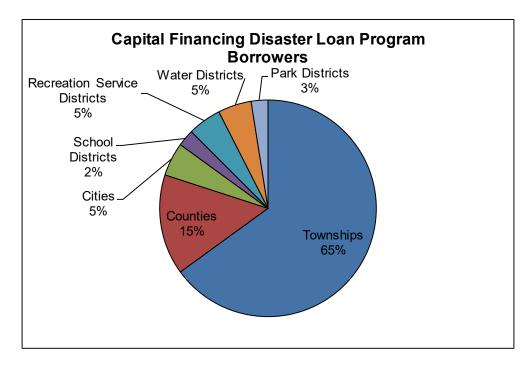
On June 16, 2011, the Industrial Commission authorized the PFA to utilize the Capital Financing Program to provide loans for political subdivisions impacted by weather related events. Under its Capital Financing Disaster Loan Program, the PFA makes loans for the purpose of providing disaster assistance to political subdivisions affected by weather related events until federal and state money is available and/or to assist in cash flowing local match requirements.

Any North Dakota political subdivision that is within a county that has received a Presidential Public Disaster Declaration or a gubernatorial executive order or proclamation of a state disaster or emergency was eligible to apply. The political subdivision must show ability to repay the financing either from Federal or State government disaster payments or from tax receipts. The interest rate payable by a political subdivision is the 1-month LIBOR plus 2% adjusted monthly with a floor of 2%.

There were no Disaster Financing loans approved in 2020. Loans approved under this program total \$71,531,546 and none were outstanding as of December 31, 2020. Part E of Attachment 1 beginning on page 1-4 of this Report contains a complete list, as of December 31, 2020, of all loans made by the PFA under the Disaster Loan Program, including the name of each political subdivision, the original amount of each loan, and the outstanding principal of each loan.

The proceeds of the CFP Disaster Bonds have historically been used to make loans to political subdivisions approved for financing under the Disaster Loan Program. The PFA did not sell any CFP Disaster Bonds to Bank of North Dakota in 2020. As of December 31, 2020, the total cumulative amount of bonds issued under the Disaster Loan Program was \$14,405,612 and there are no bonds outstanding under the Disaster Loan Program.

Part G of Attachment 2 on page 2-2 of this Report contains a complete list, as of December 31, 2020, of all series of Capital Financing Disaster Loan Bonds issued, including the original dollar amount and the outstanding principal amount of each series of Disaster Loan Bonds.



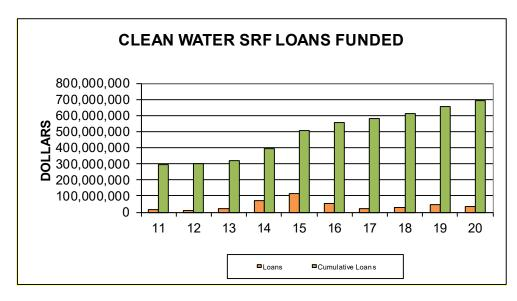
#### STATE REVOLVING FUND PROGRAM

The State Revolving Fund Program (SRF Program) was established in 1990 to enable North Dakota to receive federal capitalization grants as authorized under the Clean Water Act. In 1998, the SRF Program was amended to enable the State to receive capitalization grants as authorized under the Safe Drinking Water Act. The SRF Program grants, received from the United States Environmental Protection Agency, are to be used to make below-market interest rate loans to political subdivisions for the purpose of financing authorized projects, to establish reserve funds, and for other purposes under the Clean Water Act and the Safe Drinking Water Act. Authorized projects under the Clean Water Act include wastewater treatment facilities and nonpoint source pollution control projects. Authorized projects under the Safe Drinking Water Act include public water systems. The SRF Program is administered jointly by the North Dakota Department of Environmental Quality (DEQ) and the PFA.

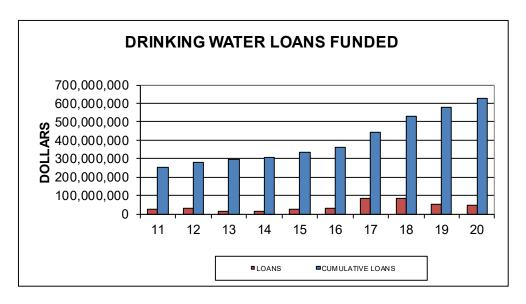
In 2001, Moody's Investors Service, Inc. upgraded the North Dakota SRF Program from "Aa2" to "Aaa", Moody's highest rating. The PFA obtained an additional rating for the North Dakota SRF Program bonds from Standard & Poor's Ratings Services which assigned their highest rating, "AAA," on June 29, 2015.

The interest rates on SRF Program loans are set by the DEQ in consultation with the PFA. The interest rates are fixed for the term of a loan. The interest rate for tax-exempt SRF Program loans is 2.0%. Loans made with American Recovery and Reinvestment Act (ARRA) funds are at 1.0% and/or have a loan forgiveness component.

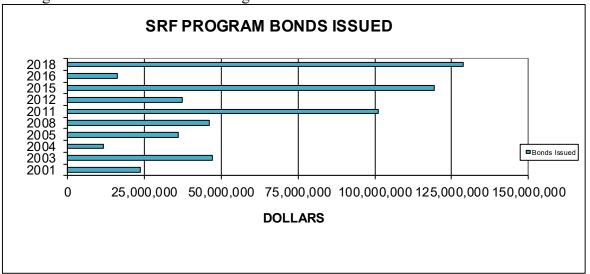
The PFA approved \$14,428,000 of Clean Water SRF Program loans to 8 political subdivisions in 2020. Subpart 29 of Part G of Attachment 1 on page 1-18 of this Report contains a list of all approved Clean Water SRF Program loans for 2020, including the approved amount, the funded amount, and the outstanding principal amount of each loan as of December 31, 2020.



The PFA approved \$48,059,000 of Drinking Water SRF Program loans to 18 political subdivisions in 2020. Subpart 22 of Part H of Attachment 1 on page 1-26 of this Report contains a list of loans made under the Drinking Water SRF Program during 2020, including the approved amount, the funded amount and the outstanding principal amount of each loan as of December 31, 2020.



The total amount of SRF Program Bonds issued under the PFA's SRF Program Master Trust Indenture is \$683,365,000. This total includes \$151,085,000 of the 1990, 1993, 1995, 1996, 1998, 2000, 2001, 2003A, 2003B, 2004, 2005 and 2008 SRF Program Bonds which have been advance refunded and are no longer considered to be outstanding.



As of December 31, 2020, the total amount of SRF Program Bonds outstanding was \$304,805,000, and the total outstanding amount of SRF Program loans was \$759,471,844. The total amount on deposit in the SRF Program Reserve Fund as of December 31, 2020, was \$1,276,660, which represents the Total Reserve Requirement under the Master Trust Indenture.

Part H of attachment 2 on page 2-3 of this Report contains a complete list of the SRF Program Bonds issued by the PFA under the Master Trust Indenture, including the original dollar amount and the outstanding principal amount of each series of SRF Program Bond.

#### INDUSTRIAL DEVELOPMENT BOND PROGRAM

The Public Finance Authority's Industrial Development Bond Program (IDBP) provides loans to North Dakota manufacturers that meet the IRS definition for small issue manufacturers. Bonds issued under this Program are moral obligation bonds of the State unless the borrower has the financial strength to request that the Public Finance Authority issue the bonds on a conduit basis. Public Finance Authority limits the program to \$2,000,000 per borrower and \$20,000,000 for the entire program. For conduit issuance when the state's moral obligation is not used as a credit enhancement there are no project or program limits.

The interest rates payable by a borrower are market rates, which are set through a competitive bid process when the PFA issues and sells its bonds to fund a loan. The interest rates paid by the PFA on its bonds are the same rates a borrower will pay on its bonds sold to the PFA.

On September 26, 2018 the Industrial Development Bond Program was upgraded from a rating of "A+" to "AA-" by Standard & Poor's Ratings Group. The PFA did not issue IDBP Bonds in 2020.

Part I of Attachment 1 beginning on page 1-27 of this Report contains a complete list, as of December 31, 2020, of all loans made by the PFA with proceeds of IDBP Bonds issued under the IDBP General Bond Resolution, including the name of each borrower and the original amount of each loan.

Part I of Attachment 2 on page 2-3 of this Report contains a complete list, as of December 31, 2020, of all series of Industrial Development Program Bonds issued under the IDBP General Bond Resolution, including the original dollar amount and the outstanding principal amount of each series of IDBP Bonds.

The outstanding amount of Reserve Fund Letters of Credit at December 31, 2020 was \$198,050. The IDBP Reserve Fund Letters of Credit are issued to meet the requirement of the IDBP General Bond Resolution that the PFA maintain reserves for each series, equal to the largest aggregate amount of principal and interest due in any twenty-four consecutive month periods. The IDBP Reserve Fund Letters of Credit are issued by BND.

#### **OTHER BONDS**

**1977 General Bond Resolution**. The PFA, pursuant to a 1977 General Bond Resolution, issued \$15,000,000 in 1977, \$16,590,000 of bonds in 1979, and \$11,600,000 of bonds in 1983, for a total principal amount of \$43,190,000. The 1977, 1979 and 1983 bonds have been retired.

**1985** Local Governmental Assistance Program. In 1985, the PFA issued \$35,290,000 of bonds under a Local Governmental Assistance Program. These bonds were retired in 1986.

**1990 Government Assistance Program.** In 1990, pursuant to its Government Assistance Program, the PFA issued two series of bonds in the total amount of \$2,006,704. These bonds were retired in 1991.

**1989 Insured Water System Revenue Bonds and 1999 Taxable Insured Water System Refunding Revenue Bonds.** Pursuant to a Trust Indenture adopted in 1989, the PFA issued two series of Water System Revenue Bonds. The 1989 Series A Bonds were issued in the amount of \$11,650,000, and the 1989 Series B Bonds were issued in the amount of \$1,410,000 (the 1989 Series A Bonds and the 1989 Series B Bonds are referred to as the "1989 Bonds"). The Series B Bonds were issued to fund a reserve fund for the Series A Bonds. On December 21, 1995, the PFA entered into a Purchase Contract for the forward refunding of the 1989 Bonds. Under the terms of the Purchase Contract, the PFA issued and delivered \$8,875,000 of its Taxable Insured Water System Refunding Revenue Bonds, on April 1, 1999, for the purpose of refunding the 1989 Bonds. These bonds were retired in 2014.

#### BIENNIAL DEBT SERVICE REQUIREMENTS

The debt service requirement for the outstanding CFP Bonds for the remaining 2019-2021 biennium is \$10,429,497 and the debt service requirement for the outstanding SRF Program Bonds for the 2019-2021 biennium is \$7,546,908. The outstanding IDBP debt service requirement for 2019-2021 is \$75,000.

The aggregate debt service requirement for all outstanding PFA Bonds for the remaining 2019-2021 biennium is \$18,051,405.

### NORTH DAKOTA PUBLIC FINANCE AUTHORITY LOANS MADE 1977 THROUGH 2020

#### Part A

### **Subpart 1** \$15,000,000 1977 Series A Bonds

#### **Borrower**

Alexander PSD Kensal PSD Rock Lake PSD

Alexander Kinloss PSD Rolla Kinyon PSD Rutland Almont Sawyer PSD Ashlev Kulm Barney LaMoure PSD Scotia PSD Bell PSD Scranton LaMoure Beulah Lawton Sharon Leeds Sharon PSD Bismarck Bismarck Park District Lehr Sherwood **Butte PSD** Leonard PSD Shevenne PSD Solen PSD Leonard Buxton Carrington PSD Lidgerwood South Heart PSD Cass County Lignite South Bend PSD Lincoln PSD Casselton Southern PSD Center Linton Southwest Fargo

Linton PSD Courtenay Special PSD Stanley Stanton Drake Maddock **Edinburg PSD** Mandan Steele Edmore PSD Streeter PSD Mayville Elgin McVille Sutton PSD Ellendale PSD Michigan Thompson Emerado Minnewauken PSD Tioga PSD Enderlin Napoleon Tolna

Esmond Nedrose PSD Traill County District

Esmond PSD Nesson PSD Turtle Lake Valley City Fingal PSD New Salem Finley New Leipzig Fire District Velva Verona New Rockford Fordville Gackle PSD New Leipzig PSD Walcott Galt PSD New Leipzig Walhalla Garrison New Rockford Washburn Glen Ullin PSD North Sargent PSD Watford City Gwinner Park River Westhope Wildrose PSD Halliday Parshall Hampden PSD Pembina Wilton Hazelton Moffitt PSD Portland Wishek PSD Reeder PSD Wishek Hazen

Jamestown Regent PSD Woodworth PSD

Juzeler PSD Reynolds Yellowstone Irrigation District

Kathryn PSD Robinson PSD Zeeland PSD

### **Subpart 2** \$16,590,000 1979 Series A Bonds

### **Borrower**

Anita Fire Protection District Hazen Richardson PSD
Ashley PSD Hazen PSD Rock Lake
Beulah Hebron Rolla
Beulah PSD Hettinger Scranton

Center PSD Hope Sherwood Fire Protection District

Hunter Edgeley Stanley Edinburg Linton Stanton Edmore Lisbon Strasburg Enderlin Mandan Streeter Finley Mayville Thompson Medina West Fargo PSD Gackle

Garrison Mott Wilton
Glen Ullin Napoleon Wishek
Grand Forks Park District New Rockford Zap

Halliday New Rockford Park District

Harwood Park River Hazelton Portland

#### **Subpart 3** \$11,600,000 1983 Series A Bonds

### **Borrower**

Flasher PSD

Gladstone

Anamoose **Grafton PSD** New Leipzig Osnabrock Antler Gwinner Hankinson Rural Fire District Binford Pembina Bismarck Rural Fire District Pingree PSD Horace **Bowbells PSD** Rhame Killdeer Lakota PSD Richardton Carrington Cass Richland Drainage District Larimore Rolette Casselton Leonard Stanley Crosby Linton Strasburg Dodge Mandan Towner **Edgeley PSD** Manning PSD Velva Elgin PSD Mapleton Westhope Medina Enderlin Wildrose Finley Michigan PSD Zap PSD

Milnor

New England

1-2

#### Part B

### Local Government Assistance Program \$35,290,000 1985 Series A Bonds

### **Borrower**

**Barnes County** Fargo PSD Morton County Bismarck PSD Fessenden Powers Lake PSD Fordville Border Central PSD Ramsey County **Burleigh County** Grace City PSD Richland County Cass Valley North PSD Solen PSD **Grand Forks County** Cass County **Grand Forks PSD** Stanton PSD Crary PSD Killdeer PSD Stark County Dakota PSD LaMoure PSD Steele County **Dickey County** Mandan PSD Stutsman County Dickinson PSD Mandan Tolley PSD Drayton PSD McIntosh County Walsh County West Fargo PSD **Edgeley PSD** Michigan PSD Epping PSD Minot PSD

Part C

Government Assistance Program \$765,000 1990 Series A Bonds

### **Borrower**

Cavalier Edgely PSD Eight Mile PSD Marion PSD Pembina PSD Sherwood PSD

Part D

Insured Water System Revenue Bonds \$8,875,000 1999 Series A Bonds \$1,410,000 1999 Series B Bonds

#### **Borrower**

All Season Water Users
Cass Rural Water
Dakota Water Users
Lidgerwood
North Valley Water Users Association
Richland Rural Water
Traill County Rural Water Users, Inc.
Tri-County Water Users Association

### **Capital Financing Disaster Loan Program**

### Part E

	Original
	Loan
<b>Borrower</b>	<b>Amount</b>

### **Subpart 1 2011**

Orlien Township, Ward County \$	400,000
Lund Township, Ward County	70,000
Ramsey County	2,000,000
Anna Township, Ward County	800,000
Logan County	6,000,000
Dickey County	5,000,000
Rolling Green Township, Ward Cnty	460,742
Cameron Township, Ward County	495,000
Otis Township, McLean County	35,000
Normanna Township, Cass County	40,000
Casselton Township, Cass County	83,000
Ward County	10,000,000
Sargent	10,000,000
Stutsman County	2,739,859
Weld Township, Stutsman County	1,321,733
Stirton Township, Stutsman County	1,295,017
Valley Springs Tnshp, Stutsman Cnty	904,483
Lowery Township, Stutsman County	600,000
Wadsworth Township, Stutsman Cour	nty 26,000
St Paul Township, Stutsman County	278,500
Ashland Township, Stutsman County	5,741
Woodbury Township, Stutsman Coun	
Sinclair Township, Stutsman County	193,000
Meadow Lake Township, Barnes Cnty	101,000
Sharlow Township, Stutsman County	50,000
Streeter Township, Stutsman County	400,000
Griffin Township, Stutsman County	61,832
Mandan	8,000,000
Rice Lake Recreation Service District	400,000
North Prairie Rural Water District	700,000
North Prairie Rural Water District	450,000
Minnewaukan Public School District	2,500,000
4	55,560,907

### Subpart 2 2012

Newman Township, Ward County	40,000
Griffin Township, Stutsman County	1,030,530
Minot Park District	7,000,000
Rice Lake Recreation Service District	672,600
	8,743,130

### Subpart 3 2013

Gray Township, Stutsman County	30,000
Minnewaukan	6,637,509
German Township, Dickey County	360,000
Chicago Township, Stutsman County	200,000
-	7,227,509

### **Total** <u>\$71,531,546</u>

### **Capital Financing Program**

### Part F

	Original Loan <u>Amount</u>	<u>Borrower</u>	Original Loan <u>Amount</u>
Subpart 1 1990		<b>Subpart 3</b> 1992	
Morton County Linton Mandan Hankinson Fargo Park District Traill County Water Resource Dist Dickinson Recreation Building Auth Rolla Morton County Water Resource Brd North Valley Rural Water Assoc. Milnor Bismarck Parks & Recreation Dist. Twin Buttes School District Hettinger Park District Mandan Parks & Recreation Dist.  Subpart 2 1991  Burleigh County Housing Auth. Bismarck Parks & Recreation Dist. Bismarck Parks & Recreation Dist. Richardton Kindred Montefiore PSD Pembina PSD Eight Mile PSD Lake Agassiz Regional Council North Valley Water Association Finley Wyndmere Ward County Oakes Municipal Airport Authority Devils Lake PSD Greater Richland Ed. Comm. Cons. Cass County	185,000 95,000 155,000 680,000 100,000 . 250,000 220,000	Mandan PSD New England Cavalier Lidgerwood Kindred PSD Edinburg Milnor West Fargo PSD Lisbon PSD Emerado PSD Milnor Pembina PSD Eight Mile PSD Briarwood Buxton Missouri Hills Interactive Cons. Grand Forks PSD Mercer County Housing Auth. Nelson County  Subpart 4 1993  Lake Metigoshe RSD Glenburn PSD Fargo PSD Fargo PSD Fargo PSD Thompson PSD Souris Marion PSD Pembina PSD Eight Mile PSD Sims PSD Oakes McVille Milnor Emerado PSD Grand Forks PSD	\$ 2,500,000     75,000     75,000     75,000     1,545,000     120,000     205,000     2,500,000     800,000     190,000     40,000     40,000     455,000     2,500,000     435,000     100,000     12,150,000     150,000     880,000     1,975,000     525,000     900,000     40,000     115,000     180,000     150,000     60,000     120,000     230,000     195,000     60,000     2,000,000
		Burleigh County Housing Auth.	325,000 7,905,000

Borrower	Original Loan Amount	Borrower	Original Loan Amount
	Milouit		Milount
Subpart 5 1994		Subpart 8 1997	
Mandan Airport Authority	\$ 180,000	Cavalier	\$ 540,000
Fairmount PSD	305,500	Burleigh Rural Water Users	3,350,000
Grafton PSD	2,000,000	New Town PSD	300,000
Sawyer PSD	450,000	North Valley Water Association	1,400,000
Glenburn PSD	592,500	South Central Water Users Dist.	350,000
Lincoln PSD	274,000	Grafton PSD	4,500,000
Finley-Sharon PSD	499,500	Richardton	205,000
Oakes PSD	1,650,000	Aggasiz Water Users	375,000
North Sargent-Gwinner PSD	538,300	Sims PSD	50,000
Rolette PSD	461,900	West Fargo PSD	1,000,000
Zap PSD	250,000	Wahpeton	1,600,000
Stanley PSD	1,185,000	Garrison	125,000
Clifford-Galesburg PSD	532,669	McVille	1,550,000
Rhame PSD	180,000		15,345,000
West Fargo PSD	3,000,000	G 1	
Manvel PSD	228,000	Subpart 9 1998	
United-Des Lacs PSD	942,647	G 11	207.000
Surrey PSD	413,000	Gackle	295,000
Cando PSD	50,000	Lidgerwood	120,000
Surrey PSD	325,000	Prairie Rose	175,000
Sawyer	150,000	Surrey	100,000
Marion PSD	105,000	Hettinger Park District	200,000
Pembina PSD	90,000	Maple River Water Resource Dist	
Eight Mile PSD	200,000	Milnor	400,000
Sims PSD	50,000	Grandin	165,000
	14,653,016	West Fargo PSD	1,000,000
Sh		Sims PSD	50,000
Subpart 6 1995		Park River	450,000
Burleigh County Housing Auth.	1,600,000		3,010,000
Traill County WRD	100,000	Subpart 10 1999	
Mooreton	170,000	Subpart 10	
Milnor	160,000	Lidgerwood	1,075,000
Ward County	95,000	Drayton	140,000
Marion PSD	105,000	Drayton	70,000
Eight Mile PSD	200,000	Max	50,000
Sims PSD	75.00 <u>0</u>	Surrey	100,000
	2,505,000	West Fargo PSD	1,000,000
	_,,,,,,,,,	Sims PSD	100,000
Subpart 7 1996		Tri-County Water District	1,710,000
· · · · · ·		Tri-County Water District	285,000
Minot	500,000	•	4,530,000
Rolette County Housing	500,000		
Dunseith	100,000	<b>Subpart 11</b> 2000	
Garrison	120,000	-	
Hazelton	140,000	Lisbon	765,000
Walcott-Colfax District	70,000	Enderlin	195,000
Burleigh Water Users	1,585,000	Amenia	155,000
Marion PSD	120,000	West Fargo PSD	3,000,000
Garrison PSD	230,000	Sims PSD	100,000
	3,365,000		4,215,000

<u>Borrower</u>	Original Loan <u>Amount</u>
<b>Subpart 12 2001</b>	
Frontier	\$ 735,000
<b>Subpart 13</b> 2002	
McVille Southeast Water Users District Bismarck Rural Fire Department Kulm Fessenden-Bowdon PSD	215,000 700,000 185,000 150,000 350,000 1,600,000
<b>Subpart 14 2003</b>	
Langdon Rural Water District	1,495,000
<b>Subpart 15</b> 2004	
Traill Rural Water District Surrey Mercer County Housing	300,000 500,000 80,000 880,000
<b>Subpart 16</b> 2006	
Rolette County Housing Authority Belcourt PSD Enderlin	235,000 1,045,000 105,000 1,385,000

Borrower Subpart 17	2009	Original Loan Amount	Outstanding Loan <u>Amount</u>
West Fargo Tri-County Water District Emerado		530,000 1,415,000 180,000 2,125,000	415,000 0 100,000 515,000
Subpart 18	2011		
Drayton Drayton McVille McVille		405,000 350,000 2,357,000 618,000 3,730,000	262,000 223,000 1,861,000 129,000 2,475,000
Subpart 19	2012		
McVille Kulm All Seasons Water Users District Forman Housing Authority Forman Forman Hankinson Mayville Tri-County Water District Gackle	2012	150,000 85,000 820,000 935,000 505,000 1,090,000 1,430,000 1,405,000 1,285,000 9,635,000	75,000 10,000 545,000 680,000 405,000 650,000 1,490,000 985,000 1,130,000 920,000 6,890,000
Subpart 20	2013		
Fargo Subpart 21	2014	51,375,000	37,655,000
Fargo Noonan Stutsman Rural Water District		\$ 32,512,000 328,000 9,000,000 41,840,000	\$ 24,384,000 261,000 6,915,000 31,560,000
Subpart 22	2015		
Minot Forman Watford City Watford City Rugby Zap		1,945,000 1,965,000 23,655,000 35,550,000 465,000 2,265,000 65,845,000	1,320,000 1,445,000 19,615,000 32,435,000 255,000 1,865,000 56,935,000

Borrower		Driginal Loan Amount	I	tstanding Loan Lmount
Subpart 23	2018			
Munich		1,360,000	)	1,180,000
Subpart 24	2019			
Morton County		2,515,000	<u>)                                    </u>	2,050,000
Total Capital Financing Program Loans	s	\$ 262,963,010	<u>5</u> \$ _	139,260,000

### **Clean Water State Revolving Fund Program**

### Part G

		Approved and Funded Loan		Approved and Funded Loan
<b>Borrower</b>		<b>Amount</b>	<b>Borrower</b>	Amount
Subpart 1	1990		Subpart 4 Cont.	1995
Enderlin		\$ 490,000	Buffalo	38,248
Fargo		3,561,559	Hettinger	156,001
Minot		879,386	Davenport	176,339
		4,930,945	Ellendale	220,990
6.1.42	1002		Cando	113,006
Subpart 2	1993		Cooperstown	300,000 8,009,687
Fargo		7,770,000		0,000,007
Jamestown		1,581,406	Subpart 5	1996
Minot		665,000	•	
Northwood		1,150,000	Jamestown	16,300,000
Wahpeton		1,062,366	Cooperstown	1,174,952
West Fargo		175,000	Park River	72,312
Lake Metigoshe		296,263	Portland	82,368
New Town		132,050	Medina	67,255
Jamestown		1,289,702	Mayville	105,433
Williston		252,835	Manvel	478,416
		14,374,622	Oriska	21,531
			Bottineau	100,000
Subpart 3	1994		Arthur	132,963
2.51			Cando	254,052
Minot		443,522	Kindred	124,498
Burlington		165,037	Page	47,738
Devils Lake		1,076,423	Argusville	213,061
Grafton		410,000	Bottineau	104,500
Casselton		112,000	Grand Forks Bank of North Dakota	13,700,000
		2,206,982	Bank of North Dakota	1,101,444 34,080,523
Subpart 4	1995			1007
Есто		2 050 420	Subpart 6	1997
Fargo		2,850,429	Grand Forks	3,940,000
Max Cooperstown		74,912 55,000	Casselton	1,589,652
Northwood		225,837	Christine	385,273
Colfax		36,297	Mapleton	152,864
Edmore		62,256	Horace	225,330
Ellendale		196.826	Carrington	805,000
Minot		400,000	Mandan	5,191,929
Williston		291,881	Berthold	82,875
Lisbon		100,000	Cooperstown	123,067
Napoleon		133,851	Jamestown	2,277,487
Park River		498,279	Lakota	1,933,969
Carrington		835,000	Minnewauken	218,000
Mott		211,157		16,925,446
Harvey		478,556		
Beach		226,241		
Williston		328,581		

# Approved and Funded Loan

		Loan
<b>Borrower</b>		<b>Amount</b>
Subpart 7	1998	
Granville		\$ 42,000
Enderlin		342,373
Wishek		140,704
Fargo		1,482,337
Gwinner		258,711
Southeast Cass WRD		214,000
Casselton		108,261
Sanborn		76,195
Frontier		98,603
Abercrombie		300,875
Grandin		97,042
Taylor Fargo		59,872 10,723,277
Grand Forks		2,650,804
Grand Forks		16,595,054
Subpart 8	1999	
•		-10.000
Fargo		210,000
Gackle		118,020
Hillsboro Kindred		360,000
Wimbledon		1,113,522 74,738
Jamestown		747,990
Lisbon		87,025
Stanley		102,413
Buffalo		213,667
Buxton		77,000
Hankinson		88,000
Jamestown		454,641
		3,647,016
Subpart 9	2000	
Abercrombie		20,064
Hankinson		84,999
Fargo		1,816,295
Lidgerwood		89,405
Enderlin		1,189,549
Hunter		158,395
Cogswell		81,960
Mayville		1,075,000
Ward County WRD		797,375
Emerado		406,207 5 710 240
		5,719,249

<u>Borrower</u>		Approved Loan <u>Amount</u>	Funded Loan <u>Amount</u>	Outstanding Loan <u>Amount</u>
Subpart 10	2001			
Jamestown Mayville Forman Lisbon Amenia Grand Forks Kulm Tower City Lake Metigoshe Recreation Williston Rolette Hebron Hankinson Harvey Oakes	Service District	370,120 1,169,393 135,172 716,436 141,489 13,781,500 678,640 503,123 485,400 1,124,000 102,000 122,890 1,457,760 69,281 106,076	370,120 1,169,393 135,172 716,436 141,489 13,781,500 678,640 503,123 485,400 1,124,000 102,000 122,890 1,457,760 69,281 106,076	0 45,000 0 0 865,000 45,000 30,000 25,000 70,000 6,500 8,000 90,000 4,300
Oakes		20,963,280	20,963,280	1,188,800
Subpart 11	2002			
Sanborn Williston Grand Forks Grand Forks Grand Forks Linton Mayville Morton County Water Resor Wildrose Mapleton Wahpeton		\$ 30,694 1,190,559 1,580,755 2,274,164 6,546,560 95,770 3,073,811 258,000 86,405 80,790 374,065 15,591,573	\$ 30,694 1,190,559 1,580,755 2,274,164 6,546,560 95,770 3,073,811 258,000 86,405 80,790 374,065 15,591,573	\$ 0 150,000 105,000 130,000 435,000 12,000 165,000 32,000 0 0 70,000 1,099,000
Subpart 12	2003			
Hunter Oakes Harvey Hankinson Mantador Litchville Courtenay Jamestown		41,930 746,350 244,615 133,790 50,000 236,381 49,444 1,309,568 2,812,078	41,930 746,350 244,615 133,790 50,000 236,381 49,444 1,309,568 2,812,078	7,800 95,000 47,000 24,600 9,300 44,000 0 330,000 557,700

Borrower Subpart 13	2004		Approved Loan <u>Amount</u>	Funded Loan <u>Amount</u>	Outstanding Loan <u>Amount</u>
Oakes			601,500	601,500	120,000
Portland			291,164	291,164	60,000
Lidgerwood			84,416	84,416	20,000
Lincoln			397,944	397,944	0
Hillsboro			186,336	186,336	0
Warwick			32,775	32,775	8,000
West River Water and Se	wer		338,007	338,007	0
			1,932,142	1,932,142	208,000
Subpart 14	2005				
Mapleton			335,000	335,000	0
Hazen			276,120	276,120	76,000
Enderlin			184,307	184,307	43,000
Rutland			180,841	180,841	0
Grand Forks			4,500,000	4,500,000	1,340,000
			5,476,268	5,476,268	1,459,000
Subpart 15	2006				
Jamestown		\$	1,475,346 \$	1,475,346 \$	525,000
Rice Lake Recreation Ser	vice District		2,813,537	2,813,537	898,000
Fargo			2,631,739	2,631,739	0
Gackle			77,824	77,824	0
Tower City			121,502	121,502	43,000
Bank of North Dakota			2,398,556	1,722,501	10,000
Portland			30,236	30,236	11,500 0
Wyndmere Oakes			188,146 950,000	188,146 950,000	345,000
Oakes			10,686,886	10,010,831	1,832,500
Subpart 16	2007				
Bismarck			20,000,000	20,000,000	8,335,000
Southeast Cass Water Re	source District		738,299	738,299	240,000
Lakota			414,948	414,948	67,000
Leonard			255,000	255,000	104,000
Argusville			634,606	634,606	268,000
Mayville			345,725	345,725	123,000
McVille			81,677	81,677	30,000
Jamestown			1,467,998	1,467,998	469,000
Норе			757,963	757,963	246,000
Portland			46,937	46,937	21,000
Cass Rural Water District	-		15,326,652	15,326,652	7,945,652
Willow City			148,174	148,174	60,000
Oakes			258,747	258,747	101,000
Nome		_	16,011 40,492,737	16,011 40,492,737	18,009,652
			40,492,/3/	40,492,737	10,009,032

Borrower Subpart 17 2008		Approved Loan <u>Amount</u>	Funded Loan <u>Amount</u>	Outstanding Loan <u>Amount</u>
Lisbon		1,174,092	1,174,092	535,000
Harvey		210,952	210,952	60,000
Hunter		138,580	138,580	66,000
Fargo		63,657,409	63,657,409	35,560,000
Flasher		121,414	121,414	14,000
Hankinson		100,000	100,000	47,000
Ellendale		734,842	734,842	337,000
Fargo		1,640,000	1,640,000	830,000
Watford City		808,588	808,588	370,000
watiofd City	-	68,585,877	68,585,877	37,819,000
Subpart 18 2009				
Tappen	\$	179,761 \$	179,761 \$	84,000
Casselton		1,931,688	1,931,688	980,000
Mandan		1,679,763	1,679,763	790,000
Mandan		1,000,000	1,000,000	470,000
Stutsman Rural Water District		4,603,386	4,603,386	2,100,000
Lisbon		1,247,424	1,247,424	265,000
Cavalier		487,315	487,315	210,000
Lake Metigoshe Recreation Service	e District	517,400	517,400	0
Velva		346,601	346,601	0
Hazen		246,919	246,919	0
Enderlin		799,172	799,172	160,000
Glenburn		784,378	784,378	210,000
Davenport		389,832	389,832	90,000
Munich		1,200,120	1,200,120	0
Edgeley		1,644,845	1,644,845	205,000
Valley City		345,241	345,241	155,000
Strasburg	-	1,404,743	1,404,743	185,000
		18,808,588	18,808,588	5,904,000
<b>Subpart 19 2010</b>				
Hillsboro		127,849	127,849	70,000
Drayton		1,677,066	1,677,066	71,000
Michigan		1,606,506	1,606,506	265,000
Northwood		2,306,303	2,306,303	545,000
Fargo		822,348	822,348	375,000
Wishek		185,547	185,547	96,000
Mapleton		610,964	610,964	320,000
Hankinson		569,833	569,833	300,000
Fargo		4,061,075	4,061,075	2,365,000
Hunter		143,032	143,032	90,000
Dickinson		569,354	569,354	0
Langdon		157,454	157,454	0
Kulm	-	54,409	54,409	32,000
		12,891,740	12,891,740	4,529,000

<u>Borrower</u>		Approved Loan <u>Amount</u>	Funded Loan <u>Amount</u>	Outstanding Loan <u>Amount</u>
Subpart 20	2011			
Jamestown		1,140,023	1,140,023	650,000
Pembina		217,329	217,329	135,000
Wyndmere		1,664,897	1,664,897	1,030,000
Devils Lake		2,500,000	2,500,000	1,490,000
Minto		1,177,115	1,177,115	725,000
Fingal		519,245	519,245	235,000
Southeast Cass WRD		591,777	591,777	260,000
Forman		750,935	750,935	275,000
Hazen		178,494	178,494	110,000
		8,739,815	8,739,815	4,910,000
Subpart 21	2012			
Velva		\$ 210,408	\$ 210,408	\$ 120,000
Kathryn		68,006	68,006	44,000
Maddock		1,284,300	1,284,300	280,000
Casselton		765,923	765,923	341,700
Dunn Center		200,000	200,000	0
Des Lacs		97,403	97,403	64,000
Clifford		46,228	46,228	30,000
Medina		238,028	238,028	108,000
		2,910,296	2,910,296	987,700
Subpart 22	2013			
Burleigh County WRD		244,653	244,653	160,000
Rolla		1,755,604	1,755,604	1,185,000
Lisbon		469,752	469,752	320,000
Ray		2,533,536	2,533,536	995,000
Wyndmere		205,773	205,773	0
Jamestown		822,306	822,306	580,000
Dickinson		38,924,961	38,924,961	26,660,000
Casselton		3,246,585	3,246,585	2,265,000
Lehr		219,482	219,482	73,000
Mandan		 2,066,118	2,066,118	1,445,000
		50,488,770	50,488,770	33,683,000

<u>Borrower</u>		]	oproved Loan mount	Funded Loan <u>Amount</u>	Outstanding Loan <u>Amount</u>
Subpart 23	2014				
Douglas Jamestown Berthold Bowbells Noonan Enderlin Page Beulah Washburn Mandan Dickinson Grenora Williston Ryder		1	67,866 11,100,950 1,248,288 685,005 237,000 365,500 182,867 586,800 2,922,696 1,681,280 37,252,730 416,147 13,151,288 189,109	67,866 11,100,950 1,248,288 685,005 237,000 365,500 182,867 586,800 2,922,696 1,681,280 37,252,730 416,147 113,151,288 189,109	46,000 8,330,000 570,000 375,000 175,000 275,000 140,000 430,000 2,165,000 1,210,000 27,635,000 264,000 90,840,000 135,000
Subpart 24	2015	1	70,087,526	170,087,526	132,590,000
Watford City Mandan Tioga Marion Harvey Ward County WRD Granville Grafton Watford City			18,718,523 \$ 4,481,824 2,500,000 97,732 830,477 2,755,128 139,939 497,760 10,407,619 40,429,002	18,718,523 4,481,824 2,500,000 97,732 830,477 2,755,128 139,939 497,760 10,407,619 40,429,002	\$ 16,465,000 3,525,000 1,570,000 70,000 655,000 2,155,000 110,000 492,760 9,350,000 34,392,760
Subpart 25	2016				
Oberon Jamestown Dwight Makoti LaMoure Hebron Arnegard			191,552 522,119 50,700 57,450 1,315,894 911,000 380,000 3,428,715	191,552 522,119 50,700 57,450 1,315,894 911,000 380,000 3,428,715	167,000 440,000 46,000 48,000 805,000 650,000 0 2,156,000

Borrower Subpart 26	2017	Approved Loan <u>Amount</u>	Funded Loan <u>Amount</u>	Outstanding Loan <u>Amount</u>
Horace		1,340,000	937,955	772,955
Colfax		519,633	519,633	473,000
Beulah		441,097	441,097	365,000
Gardner		26,710	26,710	18,000
Noonan		646,716	646,716	375,000
Oakes		1,005,000	1,005,000	910,000
Larimore		1,119,683	1,119,683	405,800
Oakes		230,121	230,121	210,000
Cavalier		998,000	879,373	579,599
Horace		3,192,000	1,728,152	1,326,152
Mayville		1,556,000	1,556,000	1,405,000
		11,074,960	9,090,440	6,840,506
Subpart 27	2018			
Carrington		323,291	323,291	299,000
Lidgerwood		100,000	47,537	35,537
Wahpeton		1,041,682	1,041,682	940,000
Pick City		275,522	275,522	173,000
Petersburg		787,979	787,979	762,979
Jamestown		4,800,000	3,158,683	2,553,683
Garrison Diversion Co	onservancy District	5,000,000	1,047,507	967,519
Argusville	,	775,000	709,662	669,662
Beulah		345,000	260,589	243,589
Jamestown		597,583	597,583	545,000
Lisbon		2,000,000	934,061	834,061
Arnegard		2,297,225	2,297,225	1,590,660
Minot		6,433,406	6,433,406	5,890,000
Minot		12,282,000	8,760,642	8,283,642
Horace		422,000	422,000	345,000
Grand Forks		9,000,000	9,000,000	8,550,000
Fargo		20,229,000	13,286,014	13,286,014
Arthur		215,000	113,542	103,542
Fargo		126,500,000	33,301,719	33,301,719
		193,424,688	82,798,644	79,374,607
Subpart 28	2019			
Wahpeton		1,381,642	1,381,642	1,335,000
Walcott		427,000	410,673	400,650
Rutland		205,000	127,965	117,965
Kindred		1,400,000	603,862	417,703
Valley City		746,000	395,851	364,851
Dickinson		2,370,000	1,932,770	1,872,770
Fargo		500,000	151,723	151,723
Fargo		10,500,000	4,520,406	4,520,406
Grand Forks		1,228,485	1,228,485	1,193,485
		18,758,127	10,753,377	10,374,553

Borrower		Approved Loan <u>Amount</u>	Funded Loan <u>Amount</u>	Outstanding Loan <u>Amount</u>
Subpart 29	2020			
Wing		635,000	597,321	406,625
Wyndmere		4,365,000	1,853,801	1,853,801
Wildrose		2,630,000	1,684,546	1,010,728
Center		547,000	38,550	38,550
Buxton		906,000	611,195	611,195
Dunn Center		3,195,000	1,434,076	656,076
Stanton		650,000	617,500	617,500
Dickinson		1,500,000	992,270	992,270
		14,428,000	7,829,259	6,186,745
Total		\$ 818,500,592 \$	690,610,482 \$	384,102,523

### **Drinking Water State Revolving Fund Program**

### Part H

Subpart 1	1999			
Wahpeton	\$	345,715 \$	345,715 \$	0
Park River		261,000	261,000	0
New Rockford		281,102	281,102	0
Sawyer		136,000	136,000	0
Walsh Rural Water District		3,000,000	3,000,000	0
Tioga		44,004	44,004	0
Williston		3,901,331	3,901,331	245,000
St. John		399,388	399,388	0
		8,368,540	8,368,540	245,000
Subpart 2	2000			
Grand Forks		11,542,236	11,542,236	0
Lisbon		912,115	912,115	0
Stutsman Rural Water Users	S	666,168	666,168	0
State Water Commission		1,500,000	1,500,000	0
Cooperstown		300,000	300,000	0
Harwood		866,514	866,514	55,000
Mayville		1,025,000	1,025,000	55,000
		16,812,033	16,812,033	110,000
Subpart 3	2001			
Hankinson		405,000	405,000	25,000
Finley		2,479,994	2,479,994	148,800
Enderlin		195,000	195,000	0
Valley City		1,444,139	1,444,139	90,000
Grand Forks		10,050,000	10,050,000	0
Oxbow		475,657	475,657	30,000
Lisbon		460,381	460,381	30,000
Nome		22,465	22,465	0
Southeast Water Users		60,000	60,000	3,500
		15,592,636	15,592,636	327,300

<u>Borrower</u>		Approved Loan <u>Amount</u>	Funded Loan <u>Amount</u>	Outstanding Loan <u>Amount</u>
Subpart 4	2002			
Lisbon	\$	413,522 \$	413,522 \$	50,000
Harvey		427,076	427,076	50,000
Grafton		285,616	285,616	40,000
Mandan		4,197,565	4,197,565	278,000
Ramsey County WRD		3,482,000	3,482,000	0
Enderlin		87,500	87,500	12,000
Linton		563,063	563,063	70,000
Cleveland		206,406	206,406	23,000
Langdon		522,796	522,796	0
Drayton		132,362	132,362	0
Larimore		1,991,805	1,991,805	0
Wahpeton		1,890,000	1,890,000	369,000
Grafton		1,130,229	1,130,229	217,000
		15,329,940	15,329,940	1,109,000
Subpart 5	2003			
Southeast Water District		1,446,906	1,446,906	0
Grand Forks - Traill Water	District	3,991,780	3,991,780	0
North Valley Water Distric		4,138,000	4,138,000	0
Williston		3,693,344	3,693,344	675,000
Barnes Rural Water Distric	t	816,000	816,000	150,000
Argusville		360,718	360,718	0
Casselton		1,272,000	1,272,000	40,000
Aneta		171,340	171,340	32,700
Stutsman Rural Water Dist	rict	201,651	201,651	0
	_	16,091,739	16,091,739	897,700
Subpart 6	2004			
Oakes		147,652	147,652	29,000
Cass Rural Water District		1,890,923	1,890,923	545,000
Lisbon		410,000	410,000	83,000
Leeds		179,000	179,000	30,000
Hazen		1,000,000	1,000,000	240,000
Tioga		418,727	418,727	0
Lincoln		307,681	307,681	87,000
Lincoln		447,000	447,000	0
Abercrombie		244,002	244,002	61,000
Williams County Rural Wa	ter	1,500,000	1,500,000	380,000
Harvey		676,556	676,556	135,000
Williston		5,000,000	5,000,000	0
Noonan		39,602	39,602	12,000
Williston		17,593,143	17,593,143	6,235,000
Jamestown		2,534,604	2,534,604	745,000
Jamestown	_	32,388,890	32,388,890	8,582,000
		32,300,090	32,300,090	0,362,000

<u>Borrower</u>		Approved Loan <u>Amount</u>	Funded Loan <u>Amount</u>	Outstanding Loan <u>Amount</u>
Subpart 7	2005			
Argusville	\$	217,304 \$	217,304 \$	54,000
Park River		746,100	746,100	229,000
Mapleton		83,754	83,754	0
Bottineau		750,000	750,000	220,000
Southeast Water Users D	istrict _	808,411	808,411	245,000
		2,605,569	2,605,569	748,000
Subpart 8	2006			
Walcott		159,112	159,112	50,000
Stutsman Rural Water Di	strict	1,164,020	1,164,020	303,000
Wildrose		52,291	52,291	0
Velva		1,616,123	1,616,123	0
Cooperstown		309,634	309,634	90,000
Riverdale		762,138	762,138	203,000
Pick City		223,328	223,328	77,000
Braddock		16,610	16,610	0
Center		358,800	358,800	110,000
Page		95,975	95,975	35,000
Harvey		91,581	91,581	32,000
Hillsboro		1,151,563	1,151,563	95,000
Washburn		1,870,633	1,870,633	580,000
Southeast Water Users D	istrict	4,655,000	4,655,000	1,645,000
Portal		50,000	50,000	0
Park River		517,600	517,600	195,000
Central Plains Water Dist	trict	1,661,967	1,661,967	0
Columbus		57,000	57,000	0
Southeast Water Users D	istrict _	186,902 15,000,277	186,902 15,000,277	3,481,000
		13,000,277	13,000,277	3,101,000
Subpart 9	2007			
McLean-Sheridan Rural		519,104	519,104	211,000
Walsh Rural Water Distr		1,796,902	1,796,902	0
North Prairie Water Distr	rict	5,700,000	5,700,000	2,230,000
Mayville		324,341	324,341	120,000
Southeast Water Users D		5,418,000	5,418,000	1,125,000
South Central Regional V	Vater	8,000,000	8,000,000	3,256,000
Jamestown		2,076,816	2,076,816	760,000
Devils Lake	• ,	3,800,000	3,800,000	0
North Valley Water Distr	rict	2,617,000	2,617,000	0
Christine	D: 4 : 4	219,015	219,015	92,000
Grand Forks Traill Water		1,200,000	1,200,000	445,000
All Seasons Water Users	DISTRICT	211,950	211,950	85,000
		31,883,128	31,883,128	8,324,000

Borrower	Approved Loan <u>Amount</u>	Funded Loan <u>Amount</u>	Outstanding Loan <u>Amount</u>
<b>Subpart 10 2008</b>			
Southeast Water Users District \$	595,000 \$	595,000 \$	243,000
Hazelton	245,120	245,120	67,000
Lisbon	757,220	757,220	315,000
Mapleton	1,149,088	1,149,088	0
Mandan	4,511,900	4,511,900	2,105,000
Fargo	2,500,000	2,500,000	1,080,000
Cass Rural Water District	1,376,605	1,376,605	660,000
Fargo	14,110,422	14,110,422	5,430,000
Tri-County Water District	363,289	363,289	161,000
Lakota	199,802	199,802	0
Crosby	551,488	551,488	0
Hankinson	95,000	95,000	44,000
Hannaford	53,748	53,748	23,000
South Central Regional Water	4,000,000	4,000,000	1,875,000 265,000
Ray Parshall	1,452,760 3,610,500	1,452,760 3,610,500	2,090,000
Mandan	7,972,283	7,972,283	3,825,000
Leeds	37,076	37,076	16,000
Lecus	43,581,301	43,581,301	18,199,000
	43,301,301	43,301,301	10,177,000
<b>Subpart 11 2009</b>			
Traill Rural Water District	3,396,880	3,396,880	0
Carrington	240,117	240,117	0
Lisbon	305,787	305,787	140,000
Watford City	347,464	347,464	164,000
Bismarck	16,320,000	16,320,000	8,230,000
Lisbon	1,613,726	1,613,726	820,000
Ray	864,000	864,000	0
Southeast Water Users District	1,128,358	1,128,358	595,000
Southeast Water Users District	841,774	841,774	480,000
Barnes Rural Water District	2,050,000	2,050,000	840,000
Velva	373,579	373,579	190,000
All Seasons Water Users District	154,433	154,433	80,000
Wimbledon	258,353	258,353	124,000
Hope	175,000	175,000	75,000
Enderlin	2,196,790	2,196,790	1,085,000
Garrison	158,222	158,222	0
Wildrose	1,503,094	1,503,094	0
Karlsruhe	791,415	791,415	71,000
Strasburg	2,060,678	2,060,678	195,000
	34,779,670	34,779,670	13,089,000

<u>Borrower</u>		Approved Loan <u>Amount</u>	Funded Loan <u>Amount</u>	Outstanding Loan <u>Amount</u>
Subpart 12	2010			
Hillsboro Washburn South Central Regional WD BDW Water Systems State Line Water Coop Valley City Hillsboro Mandan Kenmare Buffalo Jamestown Kulm	\$	289,376 \$ 4,023,646 4,600,000 2,309,158 147,781 4,646,000 1,310,679 6,923,867 403,579 98,922 5,525,008 25,300	289,376 \$ 4,023,646 4,600,000 2,309,158 147,781 4,646,000 1,310,679 6,923,867 403,579 98,922 5,525,008 25,300	145,000 935,000 2,630,000 0 0 965,000 533,000 4,000,000 195,000 55,000 2,830,000 15,000
Subnart 12	2011	30,303,316	30,303,316	12,303,000
Subpart 13 Pembina Linton Page Cooperstown Sawyer Bowbells McKenzie County WRD Kenmare	-	1,743,743 224,800 90,597 700,235 308,708 2,145,000 8,200,000 892,039 14,305,122	1,743,743 224,800 90,597 700,235 308,708 2,145,000 8,200,000 892,039 14,305,122	1,130,000 139,000 56,000 415,000 190,000 725,000 3,790,000 515,000 6,960,000
Subpart 14	2012			
Ray Minnewaukan R & T Water Supply Comm Garrison Rural Water Distri Southeast Water Users Distr Sherwood Granville	ct	2,500,000 1,535,189 9,349,789 720,000 1,603,656 82,475 209,990 16,001,099	2,500,000 1,535,189 9,349,789 720,000 1,603,656 82,475 209,990 16,001,099	0 0 5,275,000 445,000 545,000 54,000 125,000 6,444,000
Subpart 15	2013			
Hillsboro Ross Max Fargo Cooperstown	-	2,623,344 1,740,267 292,062 98,000,000 314,393 102,970,066	2,623,344 1,740,267 292,062 98,000,000 314,393 102,970,066	1,195,000 525,000 210,000 94,685,000 210,000 96,825,000

<u>Borrower</u>		Approved Loan <u>Amount</u>	Funded Loan <u>Amount</u>	Outstanding Loan <u>Amount</u>
Subpart 16 20	014			
Westhope	\$	926,447 \$	926,447 \$	310,000
Grafton		2,200,757	2,200,757	1,565,000
Cooperstown		200,733	200,733	100,000
Stutsman Rural Water District		7,630,004	7,630,004	4,420,000
McLean-Sheridan Rural Water	•	1,350,000	1,285,933	1,125,933
Mandan		641,683	641,683	450,000
Fairmount		121,759	121,759	91,000
Noonan		282,130	282,130	211,000
Leeds		317,106	317,106	235,000
Columbus		387,828	387,828	115,000
Washburn		1,391,331	1,391,331	1,065,000
Jamestown		3,572,603	3,572,603	2,610,000
Grenora		383,853	383,853	229,000
Carrington		1,459,704	1,459,704	1,095,000
Ray		1,670,000	1,670,000	395,000
Barnes Rural Water District	_	2,063,033	2,063,033	1,635,000
		24,598,971	24,534,904	15,651,933
Subpart 17 20	015			
Cass Rural Water District		3,000,000	3,000,000	2,455,000
Jamestown		794,159	794,159	585,000
Garrison		1,821,023	1,821,023	1,435,000
Gwinner		2,882,111	2,882,111	1,384,000
Sheyenne		77,362	77,362	62,000
Lehr		79,065	79,065	24,500
	_	8,653,720	8,653,720	5,945,500
Subpart 18 2	016			
Tri-County Water District		727,655	727,655	400,000
New Rockford		270,000	270,000	215,000
Enderlin		340,000	340,000	265,000
Cooperstown		369,283	369,283	312,000
Robinson		129,723	129,723	28,000
South Central Regional Water	Distric	3,125,000	3,109,375	2,814,375
New Town		5,000,000	5,000,000	3,310,000
Hebron		2,834,223	2,834,223	1,430,000
Stutsman Rural Water District		1,582,373	1,582,373	1,421,373
Flaxton		95,000	95,000	0
North Prairie Water District		1,126,000	956,397	850,397
	_	15,599,257	15,414,029	11,046,145

Borrower	Approved Loan <u>Amount</u>	Funded Loan <u>Amount</u>	Outstanding Loan <u>Amount</u>
<b>Subpart 19 2017</b>			
Pick City	1,032,980	1,032,980	365,000
Southeast Water Users District	5,960,000	5,836,740	5,597,740
Makoti	362,450	362,450	131,450
Grand Forks	66,000,000	64,680,000	64,670,000
Gardner	244,374	244,374	212,000
Jamestown	1,123,587	1,123,587	940,000
Jamestown	539,511	539,511	410,000
Maxbass	437,973	437,973	131,000
Williams Rural Water District	5,000,000	5,000,000	4,150,000
Northeast Regional Water District	2,978,890	2,978,890	2,370,000
Sherwood	126,587	126,587	104,000
R & T Water Supply Commerce Auth		5,000,000	4,150,000
Horace	479,216	479,216	420,000
Traill Rural Water District	3,206,464	3,206,464	2,840,000
Oakes	4,043,000	4,043,000	3,575,000
Ross	947,758	947,758	219,000
Aneta	80,000	80,000	71,000
Kindred	600,000	565,923	520,923
Mandan	1,327,453	1,327,453	1,160,000
Mayville	720,000	720,000	660,000
	100,210,243	98,732,906	92,697,113
<b>Subpart 20 2018</b>			
Beulah	207,774	207,774	160,000
Mandan	820,281	820,281	715,000
Wahpeton	443,387	443,387	425,000
North Prairie Water District	428,000	402,597	383,597
Argusville	275,000	260,483	246,483
Casselton	1,210,000	880,823	830,823
Mohall	610,000	610,000	535,000
Lisbon	130,866	130,866	119,000
Towner	80,822	80,822	0
Fessenden	1,100,000	1,037,555	937,570
North Prairie Water District	450,000	331,599	307,599
Walsh Rural Water District	507,653	507,653	477,653
Cass Rural Water District	1,700,000	1,700,000	830,000
Central Plains Water District	4,925,000	4,925,000	4,680,000
Arnegard	1,752,977	1,752,977	1,664,977
Barnes	2,052,000	2,052,000	1,950,000
Minot	1,734,000	1,123,667	1,054,667
Northeast Rural Water District	3,000,000	2,139,648	2,139,648
Northeast Rural Water District	2,460,000	2,460,000	2,305,000
McLean-Sheridan Water District	1,074,000	953,116	953,116
Mercer	761,690	761,690	175,000
Tri-County Water District	1,050,000	1,050,000	960,000
Rugby	266,904	266,904	206,191
Larimore	119,500	119,500	92,200
Cando Wastarra Arasa Watan Sannaka	2,044,000	2,044,000	1,875,000
Western Area Water Supply	16,500,000	12,947,641	12,127,641

<u>Borrower</u>	Approved Loan <u>Amount</u>	Funded Loan <u>Amount</u>	Outstanding Loan <u>Amount</u>	
Subpart 20 Continued 2018				
Mandan	1,889,000	1,202,579	1,123,579	
Jamestown	1,445,734	1,445,734	1,315,000	
East Central Rural Water District	1,750,000	1,610,241	1,525,241	
_	50,788,588	44,268,537	40,114,985	
<b>Subpart 21 2019</b>				
Stutsman Rural Water District	723,450	723,450	680,000	
North Prairie Rural Water District	3,367,000	3,225,722	3,053,722	
Lisbon	920,000	568,535	52,855	
Fargo	23,950,000	3,672,199	3,672,199	
Glenburn	600,000	388,709	373,709	
Wahpeton	618,358	618,358	595,000	
Carson	1,500,000	1,433,729	348,432	
Cass Rural Water Users District	2,319,248	2,319,248	2,214,248	
Cavalier	3,095,000	1,450,522	362,630	
All Season Water Users District	1,738,000	89,357	22,339	
Lincoln	836,000	678,291	642,291	
Riverdale	1,961,000	1,863,238	445,567	
_	41,628,056	17,031,358	12,462,992	
<b>Subpart 22 2020</b>				
Stutsman Rural Water District	1,000,000	822,842	797,842	
Dakota Rural Water District	1,550,000	627,757	627,757	
McLean Sheridan Rural Water Distric	2,656,000	1,014,532	1,014,532	
Enderlin	760,000	315,710	285,710	
Carrington	4,975,000	4,975,000	4,850,000	
Mapleton	1,400,000	941,878	941,878	
Jamestown	2,123,000	1,528,956	1,527,956	
Stutsman Rural Water District	3,027,000	3,027,000	2,950,000	
Agassiz Water Users District	996,000	744,325	744,325	
Wyndmere	1,196,000	676,242	676,242	
Tri-County Water District	1,610,000	892,786	892,786	
Missouri West Water System	750,000	493,120	493,120	
Center	102,000	7,195	7,195	
Dunn Center	2,448,000	0	0	
Bismarck	5,000,000	3,131,683	2,396,683	
Western Area Water System Associat	16,500,000	1,189,048	1,189,048	
Mohall	391,000	371,450	371,450	
Beach	1,575,000	160,516	40,129	
_	48,059,000	20,920,040	19,806,653	
Total \$_	685,551,161 \$	625,568,820 \$	375,369,321	

### **Industrial Development Bond Program Loans**

### Part I

<u>Borrower</u>		Funded Loan <u>Amount</u>	Outstanding Loan <u>Amount</u>
Subpart 1	2006		
Prairie Gold Real	Estate, LLC	\$ 1,360,000	\$ 767,917
Subpart 2	2008		
ND Natural Beef,	LLC	2,000,000	0
Subpart 3	2009		
Giant Snacks Inc. ND Natural Beef,	LLC	1,500,000 65,269 1,565,269	0 0
Total		\$ 4,925,269	\$ 767,917

### **Direct Loans**

### Part J

Borrower	Original Loan <u>Amount</u>	<u>Borrower</u>	Original Loan <u>Amount</u>
Subpart 1 1992		Subpart 9 2001	
Ft. Clark Irrigation	\$ 20,750	Fort Pembina Airport Authority	\$ 117,000
<b>Subpart 2</b> 1993		Sims PSD	100,000 217,000
Solen	9,000	<b>Subpart 10</b> 2002	
<b>Subpart 3</b> 1995		Kulm Southeast Water Users	21,360 640,000
Plaza PSD	16,000	Solen PSD	200,000
Mooreton	30,000		861,360
Garrison PSD	110,000		,
Beulah Airport Authority	35,000	<b>Subpart 11 2003</b>	
	191,000	-	
		Solen PSD	200,000
Subpart 4 1996		Traill County Rural Water Users	50,000
		St. John	85,000
Christine	27,000		335,000
McHenry	24,000		
Sims PSD	<u>17,000</u> 68,000	<b>Subpart 12</b> 2004	
		Solen PSD	200,000
Subpart 5 1997		New Town PSD	60,000
			260,000
Ward County	80,000		
Traill County Rural Water Users	40,000	<b>Subpart 13</b> 2005	
Christine	17,500		
Manvel	28,000	Enderlin	92,000
	165,500	Columbus	57,000
G 1 4 6 1000		Solen PSD	200,000
Subpart 6 1998		Gackle	75,000
D 41.11	45,000	Portal	185,000
Berthold	45,000 60,000	Surrey Township	42,500
Page Page Page Page Page Page Page Page	87,000		651,500
Ransom Sargent Water Users Upper Souris Water Users Associa	-	Subpart 14 2006	
Hannaford	20,000	Subpart 14 2000	
Hamiatord	287,000	Solen PSD	200,000
Subpart 7 1999	207,000	Soleli I SD	
Suspart		<b>Subpart 15 2007</b>	
Forest River	50,000	2007	
		Emerado	186,288
Subpart 8 2000			
		<b>Subpart 16</b> 2008	
New Town PSD	500,000	•	
Sanborn	13,500	Sterling PSD	100,000
Havana	120,000	Cass Rural Water District	330,000
	633,500	Watford City	405,000
		Casselton	685,000
			1,520,000

<u>Borrower</u>		Original Loan <u>Amount</u>
Subpart 17	2009	
Northwood PSD Hazen Solen PSD	•	\$ 1,500,000 215,000 390,000 2,105,000
Subpart 18	2010	
Drayton Drayton		405,000 278,000 683,000
Subpart 19	2012	
Fessenden Rolla Sheldon		44,000 265,000 63,413 372,413

			Funded	Outstanding
			Loan	Loan
<b>Borrower</b>			<b>Amount</b>	<b>Amount</b>
Subpart 20	2013			
Noonan		\$	115,290	\$ 0
Noonan		Ψ	400,000	0
Rolla			190,000	0
Benedict			126,500	83,000
McHenry County			1,777,500	0
•		-	2,609,290	83,000
Subpart 21	2014			
Traill Rural Water District			200,500	0
Berthold			450,000	0
Leeds			70,000	0
Colfax		_	40,000	0
		·-	760,500	0
Subpart 22	2015			
Grafton		-	150,000	0
Subpart 23	2017			
Rolla			750,000	225,000
Wing			120,000	23,000
-		•	870,000	248,000
Subpart 24	2018			
Jamestown Regional Airport A	uthority		700,000	640,159
Jamestown Regional Airport A	uthority	_	126,500	77,000
		·-	826,500	717,159
Subpart 25	2019			
Rolette County Housing Author	rity	-	160,000	140,000
Subpart 26	2020			
Morton County			500,000	500,000
<b>Total Direct Loans</b>		\$ :	14,692,601	\$1,688,159

### NORTH DAKOTA PUBLIC FINANCE AUTHORITY BONDS ISSUED 1977 THROUGH 2020

Part A	1997 Gener	ral Bond Resolution	Part F Cont.	
		Initial Bond <u>Amount</u>		Initial Bond <u>Amount</u>
1977 Series A 1979 Series A 1983 Series A	Subtotal	\$ 15,000,000 16,590,000 11,600,000 43,190,000	1991 Series A 1991 Series B 1991 Series C 1991 Series D 1991 Series E	225,000 1,300,000 410,000 560,000 265,000
Part B	Local Gove Program	ernment Assistance n	1991 Series F 1991 Series G 1991 Series H	345,000 380,000 280,000
1985 Series A		35,290,000	1991 Series I 1992 Series A	2,460,000 565,000
Part C 1989 Series A 1989 Series B		11,650,000 1,410,000	1992 Series B 1992 Series C 1992 Series D 1992 Series E	820,000 2,650,000 115,000 1,870,000
Part D	Subtotal  Government	13,060,000 nt Assistance Program	1992 Series F 1992 Series G 1992 Series H	3,260,000 290,000 395,000
1990 Series A 1990 Series B	Subtotal	765,000 1,241,704 2,006,704	1992 Series I 1992 Series J 1992 Series K 1993 Series A	535,000 2,500,000 535,000 150,000
Part E		sured Water System ng Bonds	1993 Series B 1993 Series C 1993 Series D 1993 Series E	880,000 1,975,000 1,465,000 505,000
1999 Series A 1999 Series B	Subtotal	8,875,000 1,410,000 10,285,000	1993 Series F 1994 Series A 1994Series B 1994 Series C	2,930,000 5,335,000 525,000 445,000
Part F	Capital Fir	ancing Program	1995 Series A 1995 Series B	1,700,000 425,000
1990 Series A 1990 Series B 1990 Series C 1990 Series D		400,000 185,000 95,000 155,000	1995 Series C 1996 Series A 1996 Series B 1996 Series C	380,000 500,000 930,000 1,585,000
1990 Series E 1990 Series F 1990 Series G 1990 Series H		680,000 100,000 250,000 220,000	1996 Series D 1997 Series A 1997 Series B 1997 Series C	350,000 540,000 3,350,000 300,000
1990 Series I 1990 Series J 1990 Series K 1990 Series L		230,000 140,000 85,000 770,000	1997 Series D 1997 Series E 1997 Series F 1997 Series G	1,750,000 4,705,000 375,000 1,050,000
1990 Series M 1990 Series N 1990 Series O		70,000 35,000 335,000	1997 Series H 1998 Series A 1998 Series B	3,275,000 945,000 6,685,000

Part F Cont.		Initial Bond <u>Amount</u>	Outstanding Bond <u>Amount</u>
1998 Series C	\$	565,000 \$	0
1998 Series D		1,050,000	0
1998 Series E		450,000	0
1999 Series A		1,075,000	0
1999 Series B		260,000	0
1999 Series C		100,000	0
1999 Series D		1,100,000	0
1999 Series E		1,710,000	0
1999 Series F		285,000	0
2000 Series A		1,115,000	0
2000 Series B		3,100,000	0
2001 Series A		735,000	0
2002 Series A		1,700,000	0
2003 Series A		1,495,000	0
2004 Series A		880,000	0
2006 Series A		1,385,000	0
2009 Series A		2,125,000	515,000
2011 Series A		3,730,000	2,475,000
2012 Series A		9,635,000	6,890,000
2013 Series A		51,375,000	37,655,000
2014 Series A		32,840,000	24,645,000
2014 Series B		9,000,000	6,915,000
2015 Series A		1,945,000	1,320,000
2015 Series B		25,620,000	21,060,000
2015 Series C		38,280,000	34,555,000
2018 Series A		1,360,000	1,180,000
2019 Series A		2,515,000	2,050,000
	Subtotal	261,995,000	139,260,000
Part G	Capital Fi	nancing Disaster	Loan Program
2011 Series A		9,141,832	0
2012 Series A		2,892,780	0
2013 Series A		1,696,000	0
2014 Series A		675,000	0
	Subtotal	14,405,612	0

		imuai	Outstanding
		Bond	Bond
		<b>Amount</b>	<b>Amount</b>
Part H	State Revo	lving Fund Prog	ram
1990 Series A		5,520,000	0
1993 Series A	2	20,220,000	0
1995 Series A		6,975,000	0
1996 Series A		3 29,845,000	0
1998 Series A	:	35,965,000	0
2000 Series A		4 16,725,000	0
2001 Series A		<sup>7</sup> 23,725,000	0
2003 Series A	7	<sup>7, 8</sup> 26,795,000	0
2003 Series B		9 20,455,000	0
2004 Series A		9 11,790,000	0
2005 Series A		8 36,210,000	0
2008 Series A		46,100,000	0
2011 Series A		101,210,000	58,775,000
2012 Series A		19,705,000	11,240,000
2012 Series B		17,900,000	1,245,000
2015 Series A		119,195,000	99,165,000
2016 Series A		16,405,000	13,725,000
2018 Series A		128,625,000	120,655,000
1	Subtotal	683,365,000	304,805,000

Initial

Outstanding

### Part I Industrial Development Bond Program

2006 Series A		1,360,000	800,000
2008 Series A		2,000,000	0
2009 Series A		1,500,000	0
	Subtotal	4,860,000	800,000
Total All Bonds		\$ 1,068,457,316 \$	444,865,000

<sup>&</sup>lt;sup>1</sup> A portion of the proceeds of the 1993 Series A SRF Bonds was used to defease and refund the 1990 Series A SRF Bonds.

<sup>&</sup>lt;sup>2</sup> A portion of the proceeds of the 2001 Series A SRF Bonds was used to defease and refund the 1993 and 1995 Series A SRF Bonds.

<sup>&</sup>lt;sup>3</sup> The proceeds of the 2003 Series B SRF Bonds was used to defease and refund the 1996 Series A SRF Bonds.

<sup>&</sup>lt;sup>4</sup> The proceeds of the 2004 Series A SRF Bonds was used to defease and refund the 2000 Series A SRF Bonds.

<sup>&</sup>lt;sup>5</sup> A portion of the proceeds of the 2005 Series A SRF Bonds was used to defease and refund the 1993 and 1998 Series A SRF Bonds.

<sup>&</sup>lt;sup>6</sup> A portion of the proceeds of the 2008 Series A SRF Bonds was used to defease and refund the 1998 Series A SRF Bonds.

<sup>&</sup>lt;sup>7</sup> A portion of the proceeds of the 2011 Series A SRF Bonds was used to defease and refund the 2001 Series A and 2003 Series A SRF Bonds.

<sup>&</sup>lt;sup>8</sup> A portion of the proceeds of the 2012 Series A SRF Bonds was used to defease and refund the 2003 Series A and 2005 Series A SRF Bonds.

<sup>&</sup>lt;sup>9</sup> A portion of the proceeds of the 2012 Series B SRF Bonds was used to defease and refund the 2003 Series B and 2004 Series A SRF Bonds.

<sup>&</sup>lt;sup>10</sup> The proceeds of the 2016 Series A SRF Bonds was used to defease and refund the 2008 Series A SRF Bonds.

### NORTH DAKOTA PUBLIC FINANCE AUTHORITY

### **Industrial Commission of North Dakota**

Doug Burgum Governor Chairman

Wayne Stenehjem Attorney General

Doug Goehring Agriculture Commissioner

### **Advisory Committee**

Keith Lund Grand Forks

Linda Svihovec Watford City

John Phillips Beulah

### **Staff**

DeAnn Ament Executive Director (701) 426-5723 dament@nd.gov

Benita Eberts Business Manager (701) 328-7120 beberts@nd.gov

### Office

1200 Memorial Highway, PO Box 5509 Bismarck, ND 58506-5509 Phone: (701) 328-7100 (800) 526-3509 Fax: (701) 328-7130

E-mail: ndpfa@nd.gov Website: www.nd.gov/pfa