

House Bill 1004

Health Statistics and Performance Section

Tracy K. Miller, MPH, PHD, State Epidemiologist

Department of Health and Human Services

Public Health Division | January 16, 2023



Health Statistics & Performance (HSP)

Section Overview

State Epidemiologist


Section Director of the HSP Section

Deputy State Epidemiologist

- This position is <u>not</u> a part of the HSP section
- The SE and DSE have extensive ID knowledge and are usually the main points of contact for CDC and CSTE in the event of emergencies which are typically infectious disease-related. Having the DSE in the Disease Control Section ensures collaboration and timely information sharing between the two sections.

Team members in this section include:

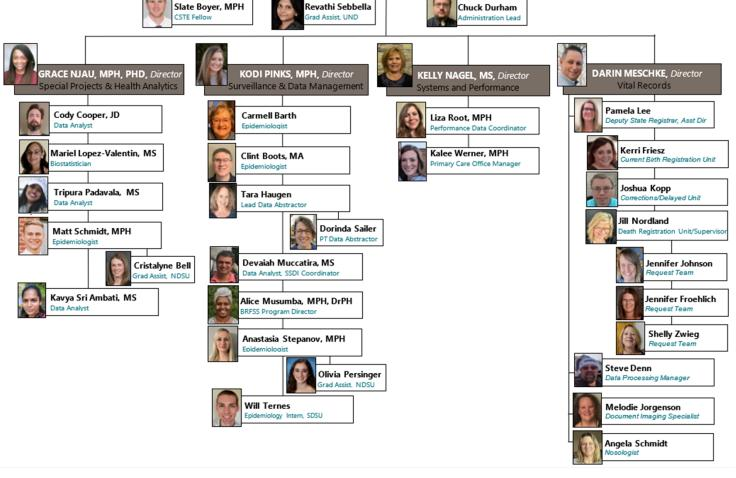
- 21 FTEs
- 5 FT Temporary positions
- 2 PT Temporary positions
- 2 Contract positions
- 1 CSTE Fellow
- 3 Graduate Assistants
- 1 Student Interns



Health Statistics & Performance



Section
Organizational
Chart





Health Statistics & Performance (HSP)

Provide data analysis, surveillance, program evaluation and quality improvement for cross cutting activities and via program requests; ensuring accurate data for births and deaths.

Special Projects & Health Analytics

- Evaluation & Analytical Support of Program(s)
- Responsible for data analysis and data interpretation of special projects and emerging issues
- Covid-19 Data Analyses and Modeling Projects
- State Health Assessment & Improvement
- Pregnancy Risk Assessment Monitoring System
- Study of Associated Risks of Stillbirth
- MCH, Health Equity, and Other Program Evaluations
- Needs Assessments & Quality Improvement Analyses

Surveillance & Data Management

- Responsible for data analysis and interpretation of non-infectious disease/conditions and injury/violence data
- Behavioral Risk Factor Surveillance System (BRFSS)
- Emergency room, Hospital Discharge and EMS data
- Health Equity
- Medical Marijuana
- Overdoses, Suicides, Homicides and other violent deaths
- Oral Health, Diabetes, Stroke, SSDI, MCH
- Trauma, stroke, and cardiac registry
- Tobacco

Systems & Performance

- Performance improvement, Coordinating efforts in PH accreditation, Strategic planning, and Coordinating the state health assessment and state health improvement plan
- Primary Care Office oversees:
- Recruitment and retention of critical health care providers, Designating workforce shortage areas; Managing state and federal loan repayment programs, Managing the J-1 Visa Waiver program, Promoting the National Health Service Corps Program

Vital Records

- Responsible for three primary functions:
- Registration of Records
- Births, deaths, fetal death, marriages, divorces, abortions
- Certification Provide Certified Copies
- Births, deaths, fetal deaths and fetal losses
- Statistics
- National NCHS, SSA
- State agencies, researchers, media, legislative and public



HSP Encourages Data to Action



Pregnancy Risk Assessment Monitoring System (PRAMS)

Investigate emerging issues in reproductive health; review programs/ policies aimed at reducing health problems among mothers, families and infants.



Vital Records Statistics

Baseline data – Birth and Death Many researchers, state and federal agencies all need this data to complete their analysis.



Behavioral Risk Factor Surveillance Survey (BRFSS)

Telephone surveys collect state data about U.S. residents regarding their health-related risk behaviors, chronic health conditions, and use of preventive services.



Violent Death Reporting

Collects facts from death certificates, coroner/ME reports, LE reports, and toxicology reports to aid in developing and tailoring violence prevention efforts.



Autism

Study the prevalence of ASD diagnoses in North Dakota. Inform policy, improve community awareness, improve services and support for people with ASD.



Primary Care Office

Improve primary care service delivery and workforce availability; administer the North Dakota Health Service Corps.



Using Data for Prevention and Policy Changes



Medicaid expansion for Postpartum coverage Assess the impact of the new Medicaid Postpartum coverage from 90 days to up to 12 months.



Primary Care Office Works with state/federal partners to encourage health care practitioners to work in rural/underserved areas; increase access to primary and dental care and mental health services.



Roundtable Discussions Presented drug overdose data to multiple agencies, including LE, HHS, education, and local, state and tribal government.



Outreach Master Plan on Aging Project PRAMS for Dad/MCH **UND Suicide Grant** Youth Risk Behavioral Survey PRAMS Child Care Access Module DOCR projects.



Suicide Prevention NVDRS data is provided to partners such as LE, NDDES, HHS, community action groups, tribal govt, GO, HP, coroners, etc., to improve prevention activities.



State Health Improvement Plan (SHIP) Design and disseminate the SHIP to

align with the goal of becoming the healthiest state in the nation.



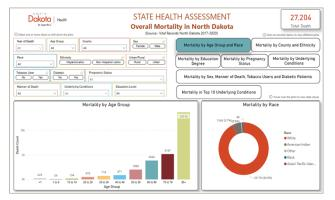
Improving the lives of North Dakotans

How legislative support and appropriations made an impact in the **2021-2023 biennium**.



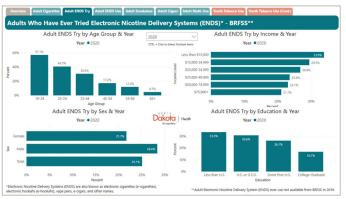


Health Statistics & Performance



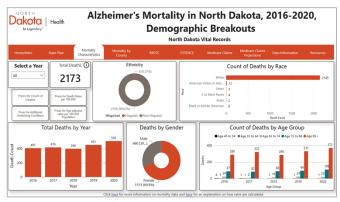
State Health Assessment Dashboard

Mortality data and premature death data available by county, age group and other demographics.



Tobacco Dashboard

Multi-year look at Adult and Youth tobacco use; data available by income, age, education and other demographics.



Alzheimer's Dashboard

Alzheimer's death and claims data available by county, age group, and other demographics; includes updated state plan.



Health Statistics & Performance



Incident Command

Help support COVID-19 response, through data modeling and providing data intelligence to Incident Command.



Educational Health Dept

Three graduate assistants were placed in this section; teaching classes; guest lectures and multiple summer student projects.



Data Modernization

Recent purchase of statewide death investigation system; incorporation of Poison Control data.



Presentations/Publications

Work we have done has been selected for journal publications or national presentations.



School Dashboard

Worked with internal and external agencies to provide school level data.





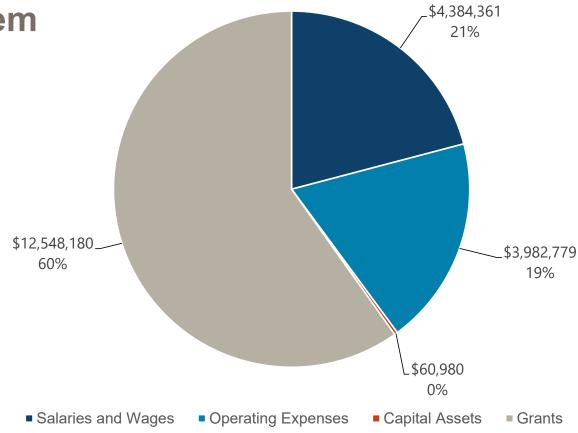
2023-2025 Budget request

The program, systems and workforce support necessary to continue to serve North Dakotans.



2023-25 Executive Recommendation

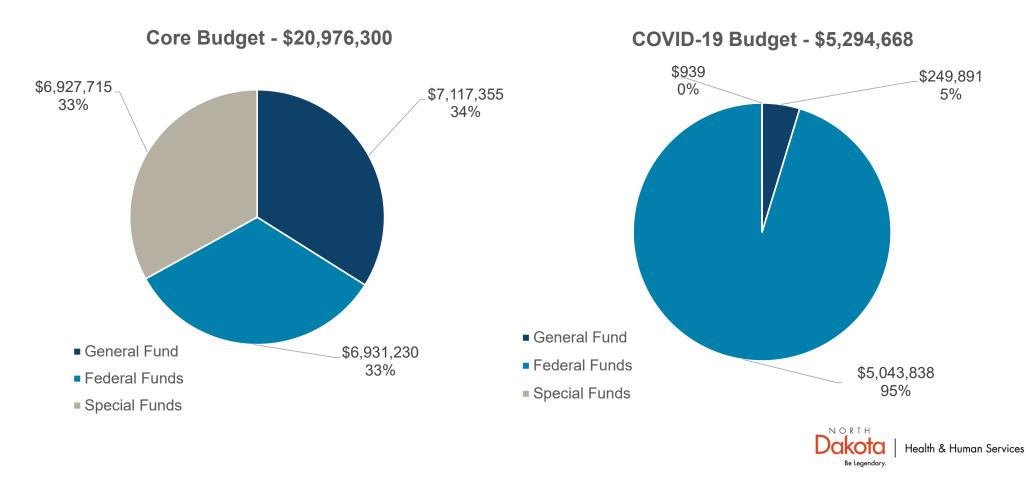
Core Budget By Line Item





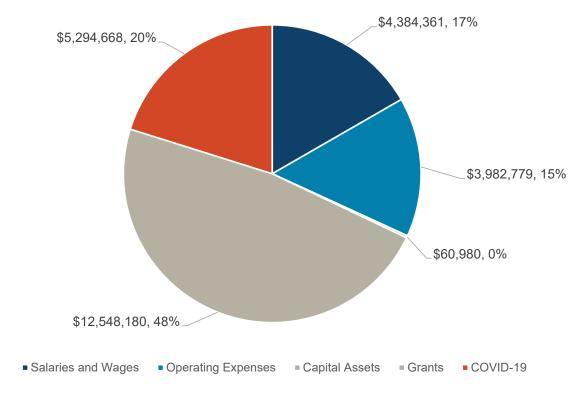
2023-25 Executive Recommendation

By Funding Source



2023-25 Executive Recommendation

By Line Item

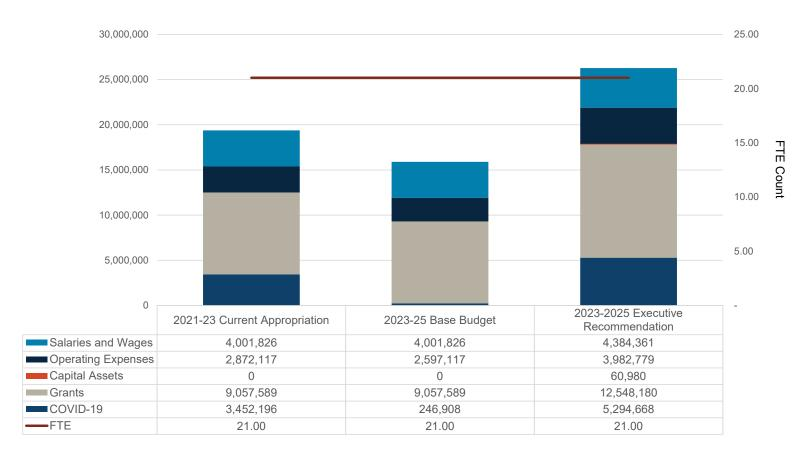




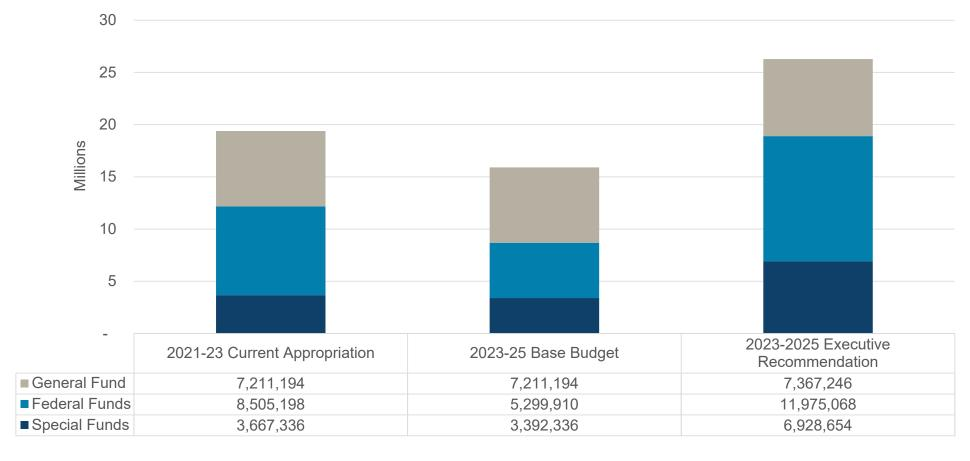
Comparison

Description	2021-23 Current Appropriation	2023-25 Base Budget	Increase/ (Decrease)	2023-25 Executive Rec.
Salaries and Wages	4,001,826	4,001,826	382,535	4,384,361
Operating Expenses	2,872,117	2,597,117	1,385,662	3,982,779
Capital Assets	0	0	60,980	60,980
Grants	9,057,589	9,057,589	3,490,591	12,548,180
COVID-19	3,452,196	246,908	5,047,760	5,294,668
FTE	21.0	21.0		21.0

Overview of Budget Changes

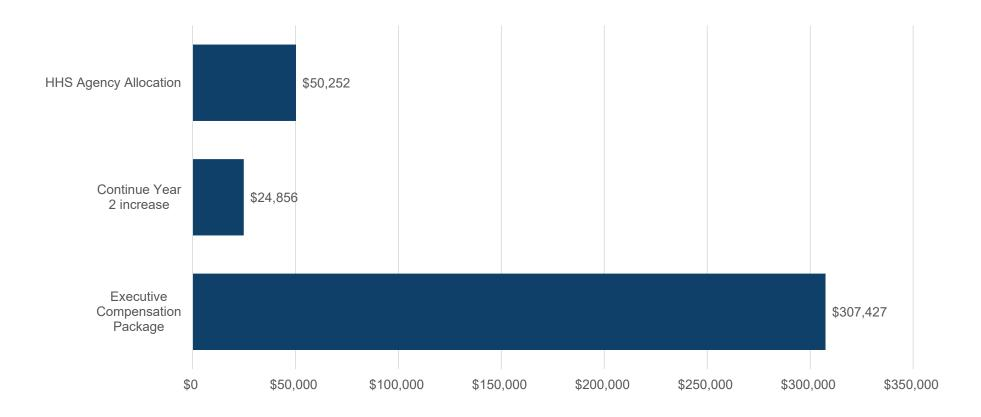


Overview of Funding Changes



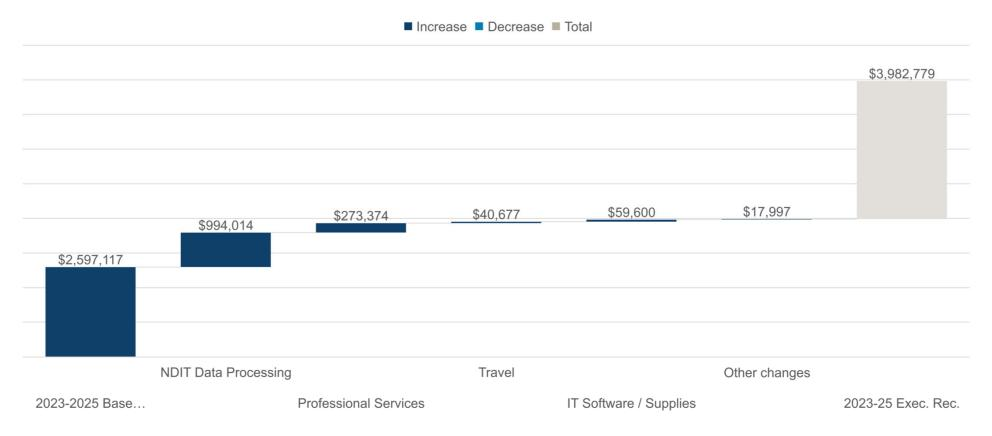


Major Salary & Wage Differences - \$382,535



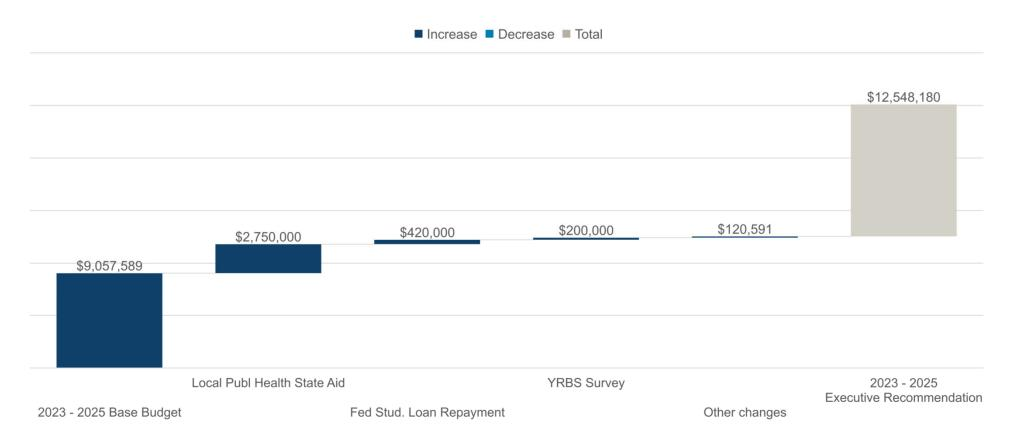


Major Operating Differences





Major Grant Differences





Summary And Key Takeaways

 \bigcirc

Continued focus on providing high-quality data.

- Support for Data Modernization efforts.
- Support needed for IT costs.
- 2

Continued support needed for leveraging federal funding opportunities

- SUDORS, NIOSH, Lead, etc.
- Support is needed for the recruitment and retention of employees.
- 4

Increased Collaboration with Internal and External Agencies

• Improve partnerships and funding opportunities.





THANK YOU

Tracy K. Miller, MPH, PHD | State Epidemiologist | tkmiller@nd.gov | 328-2387

