

House Bill 1004

Senate Appropriations Committee; Human Resources Division Senator Dever, Chairman

Tim Wiedrich, Section Director

Health Response and Licensure Section

Public Health Division | March 8, 2023




Health & Human Services

Health Response and Licensure Section



Tim Wiedrich

- Create and Maintain Public Health and Medical Emergency Response Systems
- Administer and Distribute Grant Funds
- Train, Certify and License Certain Medical and Other Providers
- Regulate and Designate Medical Systems of Care
- Regulate Food and Lodging Establishments











Health Response and Licensure Section



Staff

61.5 FTE-One Vacancy 18 Long-Term Temp 49 FT Covid Temp 51 PRN Covid Temp

Licenses, Certifications & Designations

5,459 Organizations 7,859 Site Survey 516 Plans Reviewed 31,256 People 356 Complaints

Grants Issued

\$13,731,941

Emergency Response

12,542 Medical Missions 5,961 Cache Orders 12,074 Vaccine Orders 5,389 Courier Missions 2,270 HAN Messages

Emergency Medical Systems



Emergency Medical Services

EMS Personnel and Agency Licensure, Prehospital Care Education



Cardiac System of Care

STEMI Referring/Receiving Center Designation, Cardiac System Performance Improvement



Stroke System of Care Stroke Center Designation,

Acute Stroke Treatment
Guidelines



Trauma System of Care

Trauma Center Designation, Trauma System Performance Improvement



EMS for Children

Improve Access and Quality of Emergency Care for Children



Special Projects

Law Enforcement AED Project, Cardiac Ready Communities



Emergency Preparedness and Response



Public Health Emergency Preparedness & Response

LPH Statewide Response Team All Hazards Response System Incident Command Structure



Medical Volunteer Coordination

Medical Reserve Corp CISM EMAC



Hospital Preparedness Program

One Statewide Coalition Partners: NDHA & NDLTCA



Health Alert Network

Emergency Medical Information Distribution



State Medical Cache

Distribution of Medical Supplies Patient Evacuation Transport Tactical Communications Strategic National Stockpile

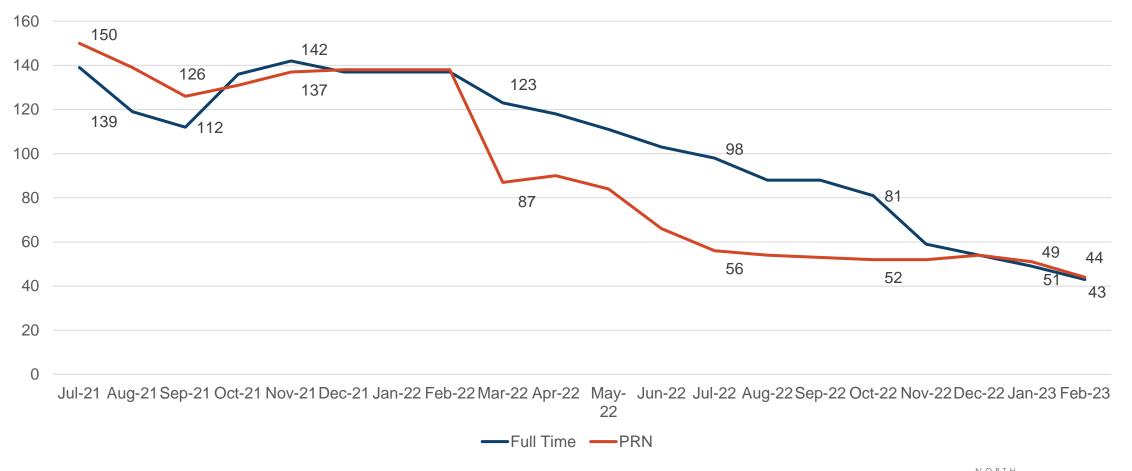


Department Operations Center

Coordination of Health and Medical Emergency Events



COVID Response Team -Temporary Staff Levels July 2021 - January 13, 2023





Food and Lodging



Food and Beverage
Establishments
License application, Plan
Review and Inspections



Assisted Living Facilities
License application, Plan
Review, and Inspections of
Foodservice and General
Facility Sanitation



Tattoo, Body Art,
Electrology, and Tanning
Facilities
License application, Plan
Review and Inspections



Food Processing Plants
License application, Plan
Review and Inspections



Lodging Establishments
License application, Plan
Review, and Inspections of
Hotels/Motels and Bed and
Breakfasts



Mobile Home Parks/ Recreational Vehicle Parks/Campgrounds License application, Plan Review and Inspections



Life Safety and Construction



Life Safety Code Surveys

Survey inpatient & outpatient healthcare facilities



Plan Reviews for Healthcare Facilities

Review construction plans & specifications



Construction Inspections for Healthcare Facilities

Site inspections for new construction



Health Facilities



Licenses and Certifies
Healthcare Facilities



Surveys Inpatient and Outpatient Healthcare Facilities



Maintains the Nurse Aide Registry

Improving the lives of North Dakotans

How legislative support and appropriations made an impact in the 2021-2023 biennium



Continued Progress Includes an Enhanced Focus on Resources Across North Dakota



Strengthening
Emergent Systems of
Care via Collaboration
with LE, FDs, EMS,
CAHs and Tertiary
Care Centers



Availability of an online, streamlined registry and licensure system



Coordination and maintenance of State Medical Cache



Enhanced training and educational opportunities for emergency response teams





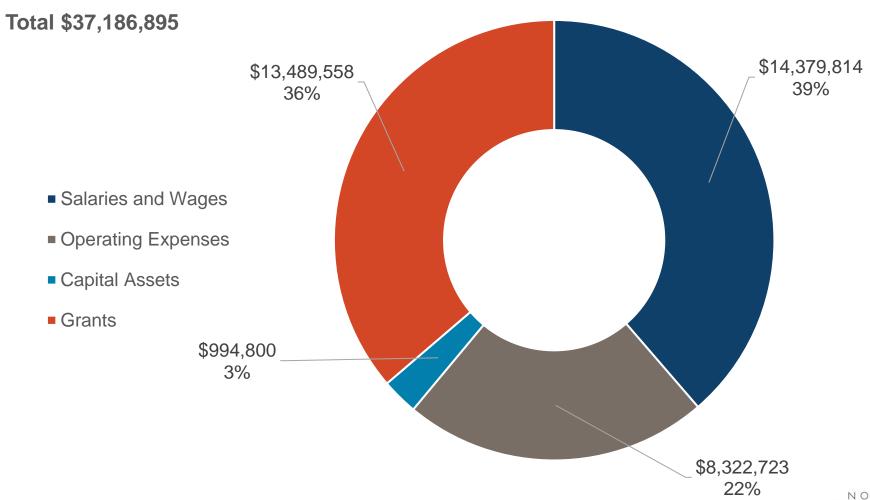
2023-2025 Budget request

The program, systems and workforce support necessary to continue to serve North Dakotans



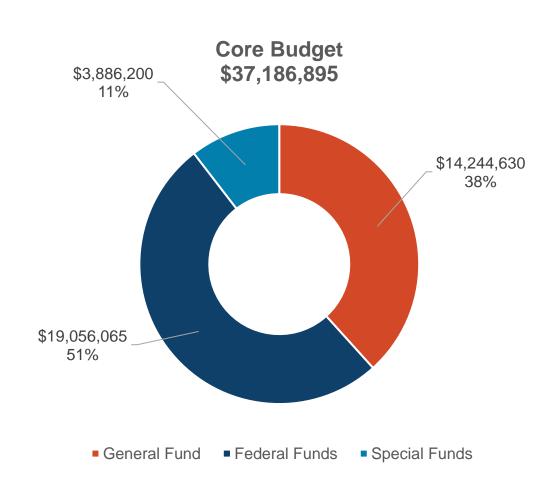
2023-25 Executive Recommendation

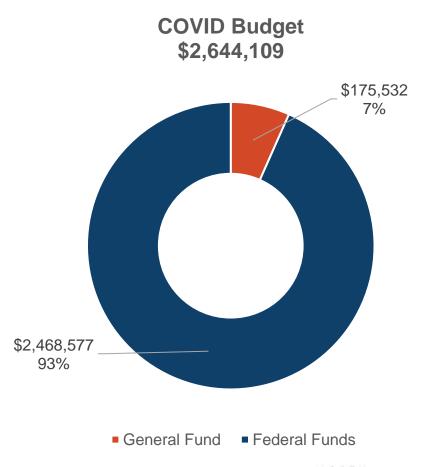
Core budget by line item



2023-25 Executive Recommendation

By funding source



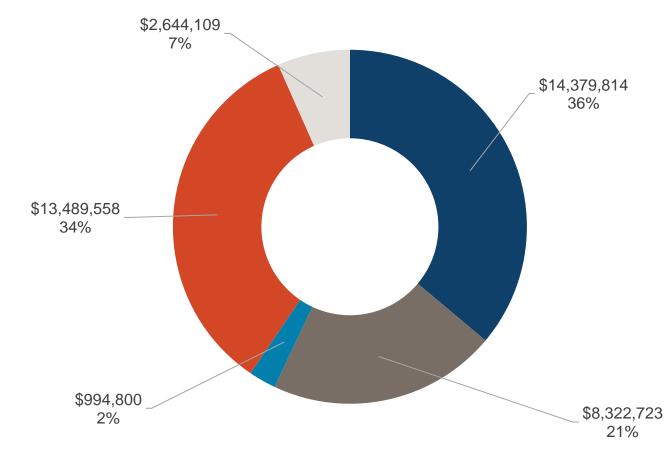


2023-25 Executive Recommendation

By line item



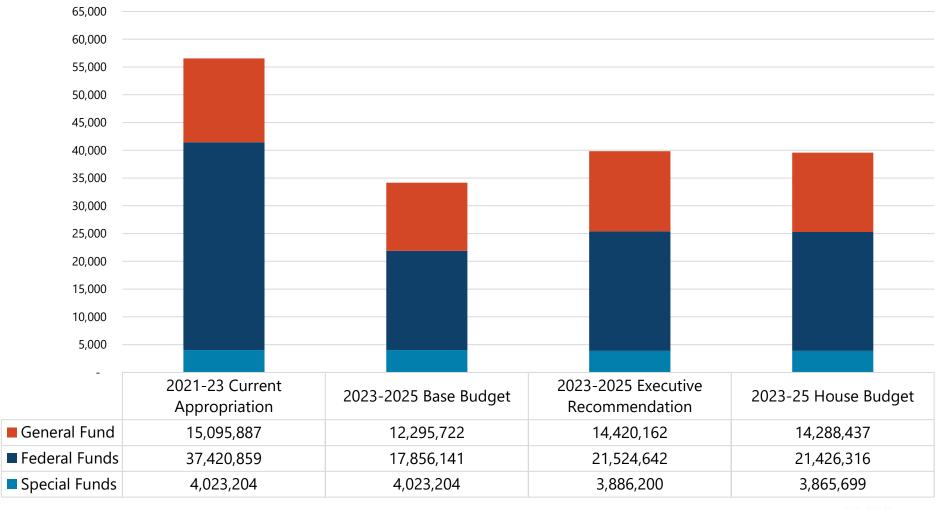
- Salaries and Wages
- Operating Expenses
- Capital Assets
- Grants
- COVID-19



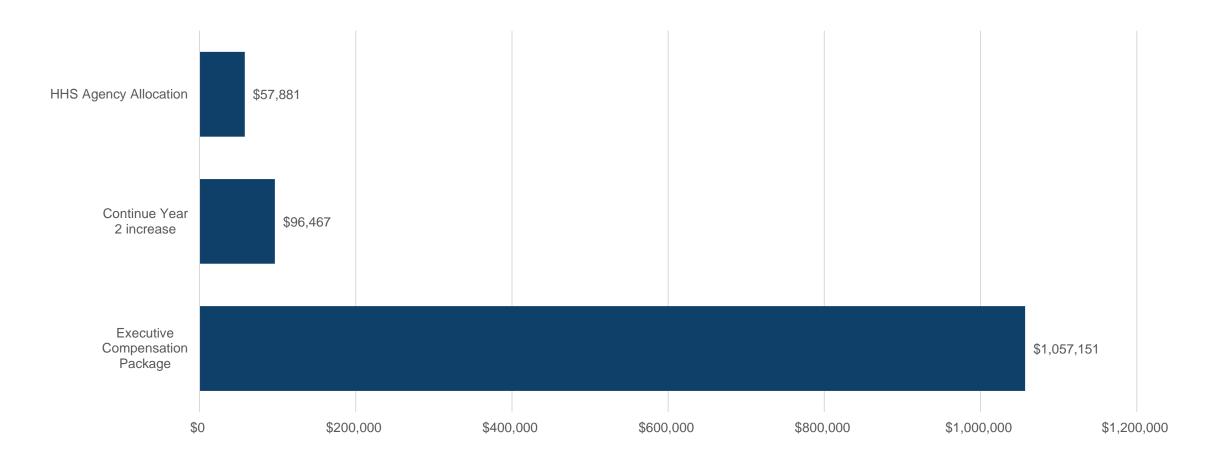
Budget Comparison

| Description | 2021-23 Current Appropriation | 2023-25 Base Budget | Increase/ (Decrease) | 2023-25 Executive Recommendation | House Increase / (Decrease) | 2023-25 House Budget |
|-----------------------|-------------------------------------|------------------------|-------------------------|--|--------------------------------|-------------------------|
| Salaries and Wages | 13,168,315 | 13,168,315 | 1,211,499 | 14,379,814 | (177,687) | 14,202,127 |
| Operating Expenses | 6,690,504 | 6,690,504 | 1,632,219 | 8,322,723 | 0 | 8,322,723 |
| Capital Assets | 993,500 | 993,500 | 1,300 | 994,800 | 0 | 994,800 |
| Grants | 13,160,585 | 13,160,585 | 328,973 | 13,489,558 | (69,558) | 13,420,000 |
| COVID-19 | 22,527,046 | 162,163 | 2,481,946 | 2,644,109 | (3,307) | 2,640,802 |
| FTE | 61.5 | 61.5 | | 61.5 | | 61.5 |

Overview of Funding Changes



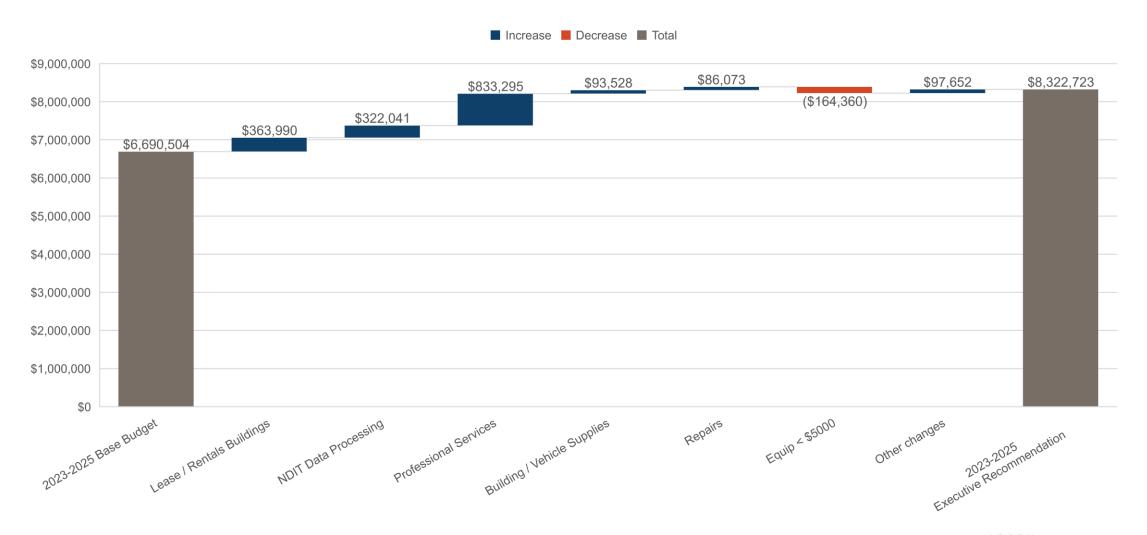
Major Salary & Wage Differences



Operating Differences Detail

| Description 2023-2025 Base Budget | | Increase/ (Decrease) | 2023 - 2025 Executive Budget | House Increase / (Decrease) | 2023-2025 House Budget | |
|---|-----------|----------------------|---------------------------------|--------------------------------|---------------------------|--|
| Travel | 817,840 | 28,085 | 845,925 | 0 | 845,925 | |
| IT - Software/Supp. | 85,265 | (505) | 84,760 | 0 | 84,760 | |
| Professional Supplies & Materials | 60,457 | (16,001) | 44,456 | 0 | 44,456 | |
| Food & Clothing | 2,577 | (1,304) | 1,273 | 0 | 1,273 | |
| Buildings/Vehicle Maintenance Supplies | 108,268 | 93,528 | 201,796 | 0 | 201,796 | |
| Miscellaneous Supplies | 42,726 | (15,532) | 27,194 | 0 | 27,194 | |
| Office Supplies | 45,693 | (10,249) | 35,444 | 0 | 35,444 | |
| Postage | 27,651 | (6,891) | 20,760 | 0 | 20,760 | |
| Printing | 46,972 | (18,167) | 28,805 | 0 | 28,805 | |
| IT Equip Under \$5000 | 113,860 | (112,860) | 1,000 | 0 | 1,000 | |
| Other Equip Under \$5000 | 51,500 | (51,500) | - | 0 | _ | |
| Utilities | 58,603 | 11,000 | 69,603 | 0 | 69,603 | |
| Insurance | 108,400 | 28,000 | 136,400 | 0 | 136,400 | |
| Lease/Rentals - Equipment | 33,045 | 11,617 | 44,662 | 0 | 44,662 | |
| Lease \Rentals Buildings./Land | 1,284,548 | 363,990 | 1,648,538 | 0 | 1,648,538 | |
| Repairs | 174,874 | 86,073 | 260,947 | 0 | 260,947 | |
| IT-Data Processing | 846,830 | 322,041 | 1,168,871 | 0 | 1,168,871 | |
| IT-Telephone | 267,258 | - | 267,258 | 0 | 267,258 | |
| IT - Contractual Services | 606,000 | 84,154 | 690,154 | 0 | 690,154 | |
| Professional Development | 107,959 | - | 107,959 | 0 | 107,959 | |
| Operating Fees & Services | 243,853 | 3,800 | 247,653 | 0 | 247,653 | |
| Professional Services | 1,047,940 | 833,295 | 1,881,235 | 0 | 1,881,235 | |
| Medical, Dental, and Optical | 508,385 | (355) | 508,030 | 0 | 508,030 | |
| Total Operating | 6,690,504 | 1,632,219 | 8,322,723 | 0 | 8,322,723 | |

Major Operating Differences



Grant Detail

| Description | 2021-2023 Current Appropriation | Increase/ (Decrease) | 2023-2025 Base Budget | Increase / (Decrease) | 2023-2025 Executive Budget | 2023-2025 General Fund | 2023-2025 Federal Funds | 2023-2025 Special Funds |
|---|---------------------------------------|-------------------------|--------------------------|--------------------------|-------------------------------|---------------------------|----------------------------|----------------------------|
| Public Health Emergency | 4 000 040 | | 4 000 040 | 405.000 | 4 005 000 | | 4 005 000 | |
| Preparedness | 4,230,313 | | 4,230,313 | 105,683 | · · | | 4,335,996 | |
| Hospital Preparedness Program Emergency Medical Systems Stroke Registry & Data Extraction | 779,272 228,000 | | 779,272 | 3,732 | 779,272 231,732 | 231,732 | 779,272 | |
| Emergency Medical Systems Training Grants for Local Ambulance | 846,000 | | 846,000 | - | 846,000 | 846,000 | | |
| Emergency Medical Systems Rural Assistance Grants for Local Ambulance | 6,875,000 | | 6,875,000 | | 6,875,000 | 5,750,000 | | 1,125,000 |
| Emergency Medical Systems Cardiac Registry | 52,000 | | 52,000 | 69,558 | 121,558 | 121,558 | | |
| Civil Money Penalty Fund – projects with personal impact on individuals -LTC facilities | 150,000 | | 150,000 | 150,000 | 300,000 | | | 300,000 |
| Total Grants | 13,160,585 | | 13,160,585 | 328,973 | 13,489,558 | 6,949,290 | 5,115,268 | 1,425,000 |

Summary and Key Takeaways

- Provides a Safety Net
- We do this through:
 - Emergency response plans, responders, equipment and supplies.
 - Provision of information.
 - Fair and reasonable establishment and enforcement of regulations.





THANK YOU

Tim Wiedrich | Director, Health Response and Licensure | twiedric@nd.gov | (701) 328-2388