

Testimony HB1013
House Appropriations Committee
Education and Environment Division
January 16, 2025









Mission

Providing pathways to information and innovation for North Dakota's libraries, state government and residents.

As North Dakota's State Library, we strive to

Provide leadership to the library community

Enhance the value of libraries

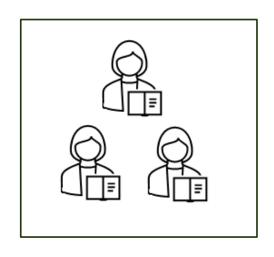
Deliver access to and assistance with credible information sources

Enrich the lives of the people we serve

Foster a welcoming and inclusive environment for all



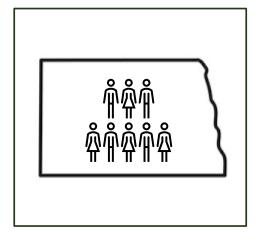
Who We Serve



Library Community



State Agencies



North Dakota Citizens





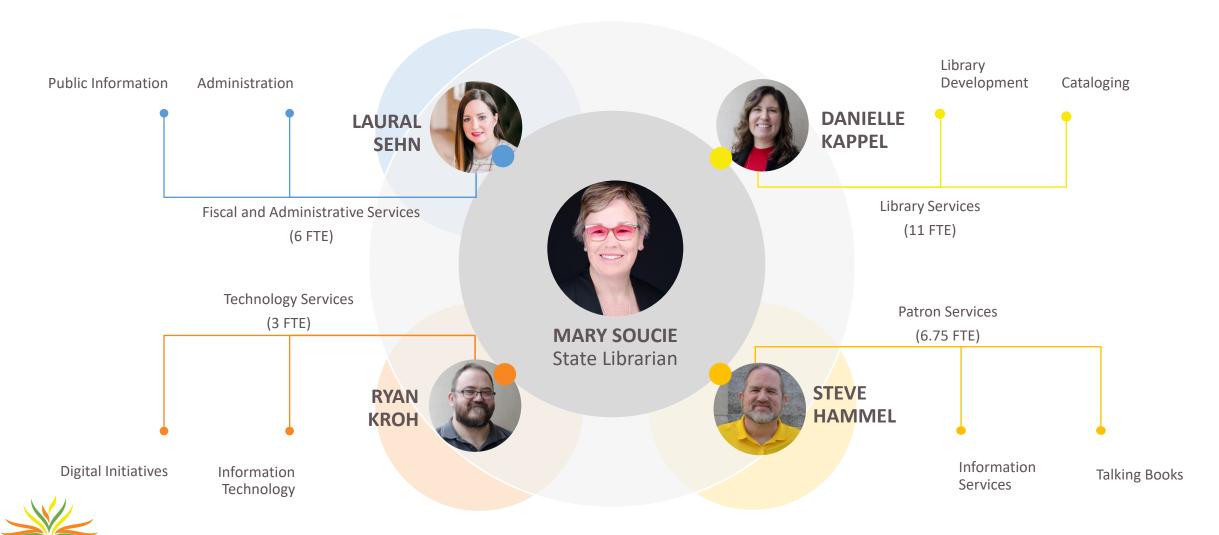


What We Do

| Provide | access to materials and resources to meet informational and personal enrichments needs of North Dakotans |
|------------|--|
| Coordinate | InterLibraryLoan, Online Library Resources (OLRs) and e-materials |
| Manage | access to documents created by state agencies for the public |
| Support | the library community through consulting services, professional development and technology support |
| Administer | State Aid to Public Libraries and Library Vision grant programs |
| Provide | materials to individuals with visual, physical and learning disabilities |

Organizational Chart

North Dakota State Library



ND Century Code Provisions

Chapter §54-24 State Library Commission

Chapter §54-24.2 State Aid to Public Libraries

Chapter §54-24.4 Library Coordinating Council

Chapter §40-38 Public Libraries







Accomplishments and Challenges





Accomplishments









Continuing Education

Library Vision Grants State Aid to Public Libraries

Technology Support







Legislative Support to Libraries Partnerships

Podcast



Challenges



EMPLOYEE TURNOVER



BUILDING



IT REVIEW PROCESS





Audit Findings









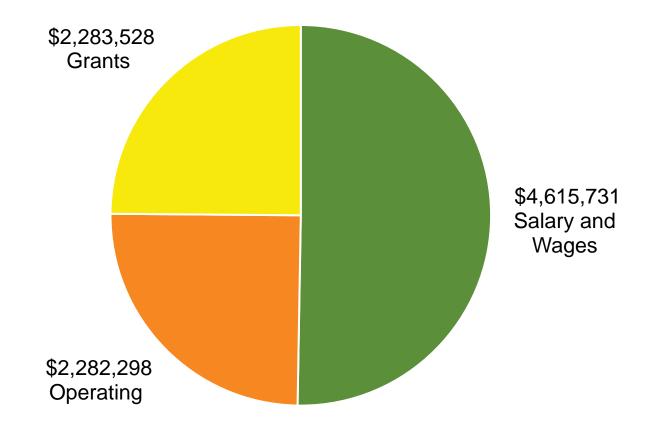
| | 202 | 3-25 Appropriations | 20 | 25-27 Legislative Base Level | 2025-27 Agency Request |
|------------------|-----|---------------------|----------------|---------------------------------|---------------------------|
| Salary and Wages | \$ | 4,435,315 | 5 \$ 4,615,731 | | \$ 5,221,496 |
| Operating | | 2,575,298 | | 2,282,298 | 2,990,075 |
| Grants | | 2,283,528 | | 2,283,528 | 2,283,528 |
| Total | \$ | 9,294,141 | \$ | 9,181,557 | \$ 10,495,099 |
| General | \$ | 6,822,098 | \$ | 6,682,484 | \$ 7,684,268 |
| Federal | | 2,405,223 | | 2,432,253 | 2,749,818 |
| Other | | 66,820 | | 66,820 | 66,820 |
| Total | \$ | 9,294,141 | \$ | 9,181,557 | \$ 10,495,099 |
| FTE | | 26.75 | | 26.75 | 26.75 |



Changes from 2023-25 to 2025-27 Base Level Budget

| | General Fund | | Federal Fund | | Special Funds | | Total | | FTE |
|---------------------------------------|--------------|-----------|--------------|-----------|---------------|--------|-------|-----------|-------|
| 2023-25 Legislative Appropriation | | 6,822,098 | \$ | 2,405,223 | \$ | 66,820 | \$ | 9,294,141 | 26.75 |
| | | | | | | | | | |
| Onetime Funding | | | | | | | | | |
| Remove one-time for leave payouts | | (40,000) | | | | | | (40,000) | |
| Remove one-time for renovations | | (150,000) | | | | | | (150,000) | |
| Remove one-time for MOE | | (100,000) | | | | | | (100,000) | |
| Remove one-time for IT equipment | | (43,000) | | | | | | (43,000) | |
| | | | | | | | | | |
| Other Adjustments | | | | | | | | | |
| Add in target market equity funding | | 176,691 | | 23,882 | | | | 200,573 | |
| Add in retirement funding from SB2393 | | 16,695 | | 3,148 | | | | 19,843 | |
| 2025-27 Legislative Base Budget | | 6,682,484 | \$ | 2,432,253 | \$ | 66,820 | \$ | 9,181,557 | 26.75 |





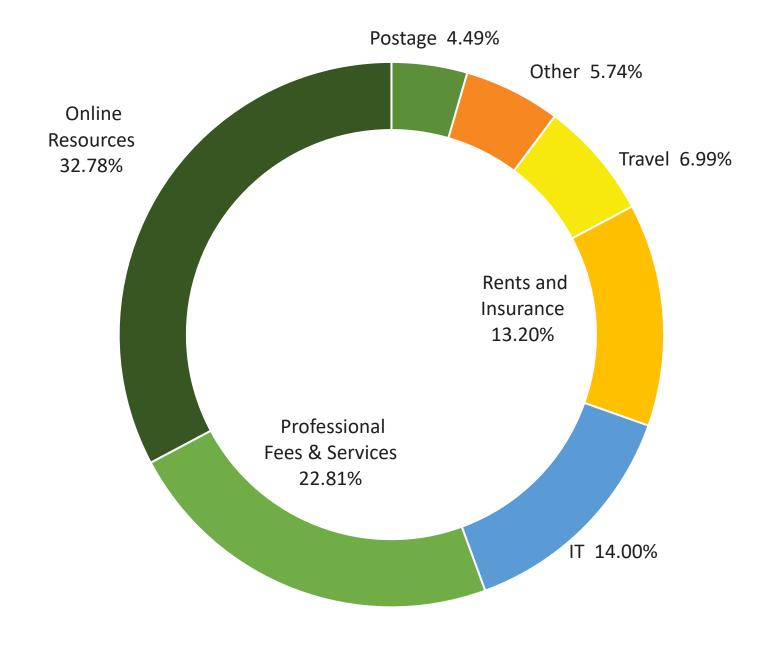
Base Budget 2025-27

| FTE | 26.75 |
|---------|--------|
| General | \$6.7M |
| Federal | \$2.4M |
| Other | \$0.1M |
| Total | \$9.2M |

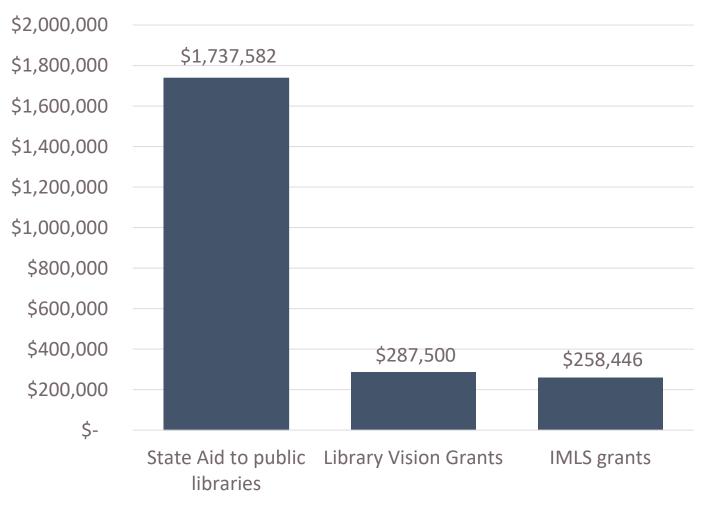


87% of the NDSL operating directly serves ND Libraries

Operating Expenditures





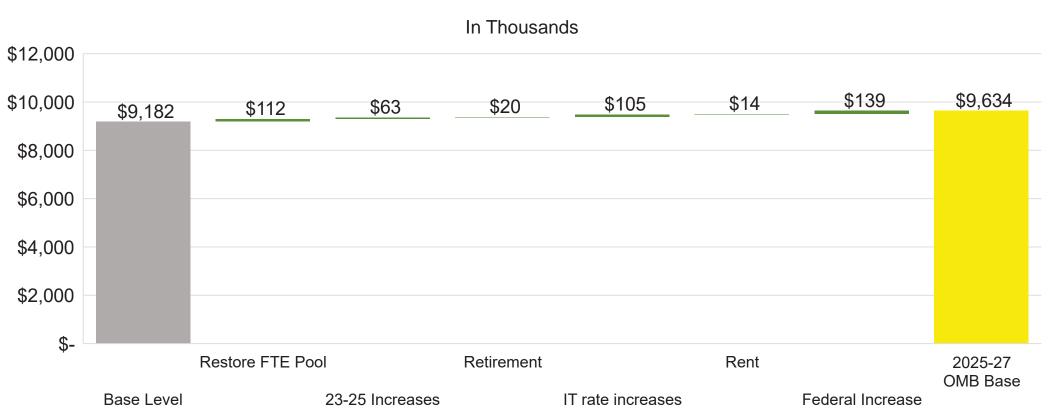


Grants

Every dollar provided to the public libraries provides \$2.52 of savings to ND taxpayers for programs and services rendered.



Ongoing Costs

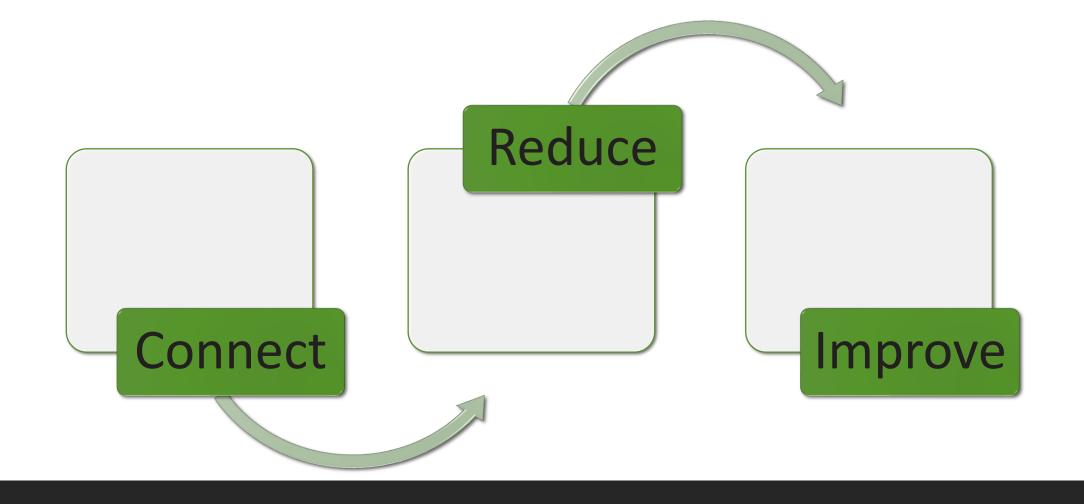




Optional funding requests







ILL Bridge (Optional Request)

An InterLibrary Loan Bridge is a resource sharing platform that allows libraries to access and share materials more efficiently.



Target Equity (Optional Request)

Request \$80,000

- 8 FTE
- \$18.80/hour
- 102 Classification

MPP 95%

• State Agencies average 1.11% of MPP

Competitors average hiring rate \$18.97/hour

- ND Libraries
 - Salary survey from 2023 showed average pay of \$21.63/hour
 - Current Candidate inquiry stated they would take a 10% pay cut to take the position
- State Agencies
 - \$19.38/hour for a recently transitioned staff member



| | | General Fund | | Federal Fund | | pecial Funds | Total | FTE | |
|---------------------------------------|--|--------------|----|--------------|----|--------------|------------------|-------|--|
| 2025-27 Legislative Base Budget | | 6,682,484 | \$ | 2,432,253 | \$ | 66,820 | \$ 9,181,557 | 26.75 | |
| | | | | | | | | | |
| Salary and Wages | | | | | | | | | |
| Restore FTE Pool | | 93,855 | | 17,697 | | - | 111,552 | | |
| Cost to Continue 23-25 Salary | | | | | | | | | |
| Increases | | 54,119 | | 9,086 | | - | 63,205 | | |
| Retirement Payout | | 20,000 | | - | | - | 20,000 | | |
| | | | | | | | | | |
| Operating | | | | | | | | | |
| IT Rate Increases from 23-25 | | 76,543 | | 28,310 | | - | 104,853 | | |
| Rent from 23-25 | | 14,389 | | - | | - | 14,389 | | |
| Federal funding Increase | | | | 138,535 | | - | 138,535 | | |
| Funding Switch | | (74,119) | | 74,119 | | - | - | | |
| | | | | | | | | | |
| 2025-27 OMB Base Budget | | 6,867,271 | \$ | 2,700,000 | \$ | 66,820 | \$ 9,634,091 | 26.75 | |
| | | | | | | | | | |
| Salary and Wages | | | | | | | | | |
| Compensation Package | | 286,997 | | 44,011 | | - | 331,008 | | |
| Targeted Salary (Optional Request #2) | | 80,000 | | _ | | - | 80,000 | | |
| | | · | | | | | · | | |
| Operating | | | | | | | | | |
| ILL Bridge (Optional Request #1) | | 450,000 | | - | | - | 450,000 | | |
| | | | | | | | | | |
| 2025-27 Agency Request | | 7,684,286 | \$ | 2,744,011 | \$ | 66,820 | \$ 10,495,099 | 26.75 | |



Employee Turnover and Vacancies

22% 23-25 2 Vacant FTEs \$169,338 Vacancy Savings

\$5,152 Annual Leave Payouts

\$111,552 FTE pool \$78,087 Transferred





ILL Replacement Fees

Agency Fees

NDSL fees are deposited into the special fund and anticipate the level of funding to remain consistent.



Copier Fees



Cataloging Services



Legislative Changes

Library Cards §54-24-03(4)

State Aid §54-24.2-01

Disposal of Surplus Library Materials §54-24-03 North Dakota Library Coordinating Council §54-24.4-05(2)

Zero Fiscal Impacts





Thank you

Mary Soucie

State Librarian

701-328-4654

msoucie@nd.gov

