

2005 SENATE APPROPRIATIONS

SB 2009

2005 SENATE STANDING COMMITTEE MINUTES

BILL/RESOLUTION NO. SB 2009

Senate Appropriations Committee

☐ Conference Committee

Hearing Date 01-21-05

Tape Number	Side A	Side B	Meter #
2	X		5,275
Committee Clerk Signa	ature /		

Minutes: Chairman Holmberg opened meeting on SB 2009.

Gary Cannal, President, ND State Fair Board appeared in support of SB 2009. Mr. Cannal noted that there are 9 members on, each elected by region.

Jerrry Iverson, ND State Fair Manager appeared in support of SB 2009. Mr. Iverson provided the committee with written test, see attached appendix I. Mr. Iverson, also showed a video highlighting 2004 state fair. Questions were asked regarding whether the county or city of Minot helps pay for maintenance in the fairs parking lots.

Whittney Hauge, Kindred FFA appeared in support of SB 2009. Written testimony was provided, see appendix II.

Lucas Vangsness, Kindred FFA appeared in support of SB 2009. Written testimony was provided, see appendix III.

Mike Anderson, President 4H Kindred Chapter appeared in support of SB 2009. No written testimony was provided

Senate Appropriations Committee | 21-05 |
Bill/Resolution Number Client Page 2

Bill/Resolution Number Click here to type Bill Number

Hearing Date Click here to type Hearing Date

Molly Brag, Kindred FFA appeared in support of SB 2009. Written testimony was provided, see appendix IV.

Jerry Buckley, Morton County 4H appeared in support of SB 2009. Written testimony was provided, see appendix V. Written testimony was also submitted but not heard from the Sam and Jackie Buckley Family, see appendix VI.

Brooks Hetle, President NDFFA Assoc. Appeared in support of SB 2009. Written testimony was not provided. However Mr. Hetle provided written testimony on behalf of Daniel Aichele, President of the Beulah FFA Chapter. Mr. Aichele is in support of SB 2009, testimony is attached as VII.

Chairman Holmberg closed meeting on SB 2009.

2005 SENATE STANDING COMMITTEE MINUTES

BILL/RESOLUTION NO. SB 2009

Senate Appropriations Committee

☐ Conference Committee

Hearing Date 02/11/05

Tape Number	Side A	Side B	Meter #
1	X		4545-5011
	· · · · · · · · · · · · · · · · · · ·		
Committee Clerk Signatur	re O)

Minutes: Chairman Holmberg called discussion to order on SB 2009.

Amendments were put forth by Sen. Schobinger A voice vote was taken to include amendment.

A **Do Pass as Amended** motion was made by Sen. Schobinger, seconded by Sen. Grindberg. It passed with 15 yeas and zero nays.

There was no discussion. Sen. Schobinger will be carrying the bill.

PROPOSED AMENDMENTS TO SENATE BILL NO. 2009

Page 1, line 16, replace "(\$11,750)" with "\$5,000"

Page 1, line 17, replace "(\$11,750)" with "\$5,000"

Page 1, line 19, replace "8,250" with "25,000"

Page 2, line 2, replace "380,000" with "396,750"

Page 2, line 3, replace "590,000" with "606,750"

Renumber accordingly

STATEMENT OF PURPOSE OF AMENDMENT:

Senate Bill No. 2009 - State Fair Association - Senate Action

	EXECUTIVE BUDGET	SENATE CHANGES	SENATE VERSION
Capital assets Premiums	\$210,000 380,000	\$16,750	\$210,000 396,750
Total all funds	\$590,000	\$16,750	\$606,750
Less estimated income			
General fund	\$590,000	\$16,750	\$606,750
FTE	0.00	0.00	0.00

Dept. 665 - State Fair Association - Detail of Senate Changes

	INCREASES FUNDING FOR PREMIUMS 1	TOTAL SENATE CHANGES
Capital assets Premiums	<u>\$16,750</u>	<u>\$16,750</u>
Total all funds	\$16,750	\$16,750
Less estimated income		
General fund	\$16,750	\$16,750
FTE	0.00	0.00

¹ This amendment increases funding for premiums by \$16,750 from the general fund, from \$380,000 to \$396,750. The following is a summary of the increase in funding for premiums from the 2003-05 legislative appropriation to the amount proposed in this amendment:

	2003-05 APPROPRIATION	2005-07 SENATE VERSION	INCREASE (DECREASE)
General fund Other funds	\$371,750 <u>20,000</u>	\$396,750 ——	\$25,000 (20,000)
Total	\$391,750	\$396,750	\$5,000

Date 2-10-65
Roll Call Vote #: 1

2005 SENATE STANDING COMMITTEE ROLL CALL VOTES BILL/RESOLUTION NO. SB 7009

Senate SENATE APPROPRIATION	ONS	 		_ Com	mittee
Check here for Conference Com	mittee				
Legislative Council Amendment Num	nber			,,,,,,,,	
Action Taken DOD	ASS	As	Amended		
Motion Made By	: Sul	Se	econded By		
Senators	Yes	No	Senators	Yes	No
CHAIRMAN HOLMBERG			SENATOR KRAUTER		
VICE CHAIRMAN BOWMAN			SENATOR LINDAAS		
VICE CHAIRMAN GRINDBERG	/		SENATOR MATHERN		
SENATOR ANDRIST			SENATOR ROBINSON		
SENATOR CHRISTMANN			SEN. TALLACKSON		
SENATOR FISCHER	/				
SENATOR KILZER	/			+-	
SENATOR KRINGSTAD	/				
SENATOR SCHOBINGER	/				
SENATOR THANE	/	-			
	<u></u>		$\overline{}$	<u> </u>	
Total (Yes)		No			
Absent					<u>_</u>
Floor Assignment	olen	ezer		VE	
If the vote is on an amendment, briefly	indicate	e intent:	:		

REPORT OF STANDING COMMITTEE (410)

February 11, 2005 4:33 p.m.

Module No: SR-28-2673 Carrier: Schobinger

Insert LC: 58009.0101 Title: .0200

REPORT OF STANDING COMMITTEE

SB 2009: Appropriations Committee (Sen. Holmberg, Chairman) recommends AMENDMENTS AS FOLLOWS and when so amended, recommends DO PASS (15 YEAS, 0 NAYS, 0 ABSENT AND NOT VOTING). SB 2009 was placed on the Sixth order on the calendar.

Page 1, line 16, replace "(\$11,750)" with "\$5,000"

Page 1, line 17, replace "(\$11,750)" with "\$5,000"

Page 1, line 19, replace "8,250" with "25,000"

Page 2, line 2, replace "380,000" with "396,750"

Page 2, line 3, replace "590,000" with "606,750"

Renumber accordingly

STATEMENT OF PURPOSE OF AMENDMENT:

Senate Bill No. 2009 - State Fair Association - Senate Action

	EXECUTIVE BUDGET	SENATE CHANGES	SENATE VERSION
Capital assets Premiums	\$210,000 380,000	<u>\$16,750</u>	\$210,000 396,750
Total all funds	\$590,000	\$16,750	\$606,750
Less estimated income			
General fund	\$590,000	\$16,750	\$606,750
FTE	0.00	0.00	0.00

Dept. 665 - State Fair Association - Detail of Senate Changes

	INCREASES FUNDING FOR PREMIUMS 1	TOTAL SENATE CHANGES
Capital assets Premiums	<u>\$16,750</u>	<u>\$16,750</u>
Total all funds	\$16,750	\$16,750
Less estimated income		
General fund	\$16,750	\$16,750
FTE	0.00	0.00

¹ This amendment increases funding for premiums by \$16,750 from the general fund, from \$380,000 to \$396,750. The following is a summary of the increase in funding for premiums from the 2003-05 legislative appropriation to the amount proposed in this amendment:

	2003-05 APPROPRIATION	2005-07 SENATE VERSION	INCREASE (DECREASE)
General fund Other funds	\$371,750 <u>20,000</u>	\$396,750 ———	\$25,000 (20,000)
Total	\$391,750	\$396,750	\$5,000

2005 HOUSE APPROPRIATIONS

SB 2009

2005 HOUSE STANDING COMMITTEE MINUTES

BILL/RESOLUTION NO. SB2009

House Appropriations Committee Education and Environment Division

☐ Check here for Conference Committee

Hearing Date March 4, 2005

Tape Number	Side A	Side B	Meter #
1	X		0-48.2
Committee Clerk Signat	ure <i>Pobunt</i>	urlas	

Minutes: Chairman Martinson opened hearing on SB2009.

Tom Seymour, Senator District 15, Minot here to support SB2009. I feel the State Fair is a very exciting event and there are so many young people involved. I supported very much.

Gary Knell, President of North Dakota State Fair Board Nine people on our board and a few are with us today. Our manager, Jerry Iverson will speak on behalf of the State Fair. How do we become State Fair board members? We are elected by our region.

Jerry Iverson, General Manager North Dakota State Fair I like to show a short video about the State Fair and then you can ask me some questions. (Video was shown). The sponsors you saw on the video provide about \$200,000 in revenue for the fair association. In addition to that, the country award provides about 2 mills, which is about \$200,0000. We do get a considerable amount of help from the community and corporate sponsors.

Chairman Martinson We need to get right to the budget.

Page 2
Education and Environment Division
Bill/Resolution Number SB2009
Hearing Date March 4, 2005

Jerry Iverson The budget for the North Dakota State Fair and SB2009 provides for about \$25,000 more for prize money for 4H, FFA and open class than we were provided for last biennium. We have about 46,000 entries at the State Fair and that's about \$.25 an entry. However we made a commitment to the FFA, 4H members that because the cost of showing livestock has increased and cost of traveling, we'll be working with them to try and enhance the prize money. Page one of handout (See handout B-SB2009) is State Fair General Fund Budget request. Asphalt repair - some of that asphalt is 30 years old. We realized we were spending about \$45,000-\$50,000 per year patching asphalt on the Fairgrounds. If there ever was a way for the State of North Dakota to work with highway funds to help us do something with the asphalt that would be greatly appreciated. Also within the budget there is an assistance of \$210,000. You have provided that for a number of years. State Fair Association has about \$37 million worth of facilities. A commitment was made by the legislature to help us pay the bonds and interest, which is a \$105,000 a year - \$210,000 a biennium. Written explanation of when and how that all came about is on page eight of handout. Couple a more years to pay on these bonds and then I hoped the State Fair would get into this grandstand project and we would be bonding. Weakest link in State Fair grounds is the grandstand. Was built in 1954 and no handicapped accessible. Chairman Martinson Do you guys have some kind of a master plan for that? I really agree with you on the grandstand.

Jerry Iverson Yes. About six or seven years ago we hired an architect firm. There are plans showing a master plan showing a new grandstand. Minot put on a 1% sales tax for a number of years and gave that \$7 million to the service association. Following master plan pretty close.

Page 3
Education and Environment Division
Bill/Resolution Number SB2009
Hearing Date March 4, 2005

Rep. Gulleson The Hoest Fest and those types of additional activities you have on the fairgrounds each year - what is your relationship with that in terms of receiving revenue and building upkeep?

Jerry Iverson Norsk Hoest Fest has a contract with us - rent to us is \$135,000. In addition to that our food and drink was a net of \$20,000 for a total of about \$155,000. On the other hand, we are the one to provide the buildings, make the bond payments, pay the insurance and keep the roof patched. We did 1100 building contract days of activities last year.

Rep. Gulleson Are those moneys incorporated into your income line? Where is that stated? **Jerry Iverson** Yes. In buildings and rent. On first page of overview - page five.

Chairman Martinson What I was talking about with the grandstand. How can we make that happen? What would it take to put some money in there to get started and then do some revenue bonds?

Jerry Iverson That project is about a \$6.5 to \$7 million project, we think. To provide a stadium with handicapped accessibility, seating for about 8700 and still have standing room in front. State Fair Association when it completes, in a couple years, payments on the bonds, I believe has been strong enough to make about a quarter of a million dollar payment. I'd recommend to the board that those kinds of dollars could be leveraged for a couple of million dollars more. After that, it's going to be a \$6 to \$7 million project. The community has been very good to us. They spent millions of dollars out there, in fact about \$20 million helping us build that facility. Whether they will step up to the plate with those kinds of dollars I don't know.

Page 4
Education and Environment Division
Bill/Resolution Number SB2009
Hearing Date March 4, 2005

Chairman Martinson Do you figure that you are loosing money because you don't have an adequate grandstand? Loosing money by the type of entertainment you can get here. Are you ever sold out to the point that you need more room?

Jerry Iverson No, it is not a matter of space. It's a matter of 1954 grandstand not handicapped accessible. We have 4 casinos around us that had 108 concerts last year. Those concerts are no longer in our market and that raised the bar for us. Spend more money and take more chances. We stand to lose \$142,000 on the grandstand. Because people will do business with the 610 vendors we will more than make that money back. But we have to give them a good environment and they will come.

Rep. Aarsvold Some discussion about Minot's deliberation about a convention facility that will attract sport events. Apparently they think they have lost their edge to Grand Forks and Bismarck and Fargo attracting those events. Has there been any discussion between you and the city sharing a facility that might serve you both?

Jerry Iverson Yes, we have had discussion with the athletic director of the high school and a couple of folks from the city. The football stadium - if they would help us build a new grandstand, we don't use the facility in the fall, they would be welcome to rent from us this grandstand or if they helped us build it they could play football there in the fall. However, they want that stadium on their campus so it ties to their school and I can understand that.

Jerry Buckley, Morton County 4-H member read testimony asking for support for SB2009. (See written testimony C-SB2009).

Paige Haugland, State FFA Secretary read testimony asking for support for SB2009. (See written testimony D-SB2009).

Page 5
Education and Environment Division
Bill/Resolution Number SB2009
Hearing Date March 4, 2005

Tina Domagala, 4-H Ambassador spoke in support of SB2009 and asked for continued support from the Appropriations committee.

Chairman Martinson Basically the only money we provide you is the premiums and the loan assistance, right Jerry?

Jerry Iverson That's right.

Chairman Martinson Did the Senate make any changes to your budget?

Jerry Iverson Yes. The Governor had provide about \$8,000 more for prizes and they added another \$16,000 to that so we are about \$25,000 for the biennium over where we were last appropriation.

Vice Chairman Brusegaard Do they have premium sales or is that a trend nationwide that has just gone away?

Jerry Iverson They do have premium sales at some fairs, we choose not to.

Andrew Maragos, District 3 expressed appreciation to the legislature and this committee for it's tremendous support for the State Fair.

Sandy Clark appeared to express support of the State Fair.

Rep. Conrad, District 3 offers support of the State Fair. County and city have increased their commitment to the State Fair. Urges support.

Chairman Martinson closed hearing on SB2009.

2005 HOUSE STANDING COMMITTEE MINUTES

BILL/RESOLUTION NO. SB2009

House Appropriations Committee Education and Environment Division

☐ Check here for Conference Committee

Hearing Date March 17, 2005

Tape Number	Side A	Side B	Meter #		
1	X		2.5-7.5		
Committee Clerk Signature Papin Purslay					

Minutes: Chairman Martinson opened meeting on SB2009.

Rep. Rennerfeldt Maybe Celeste could address the history of the \$20,000?

Celeste In the past there was a \$20,000 other income, putting the premiums up to code and the State Fair thought that was really under estimating. They have put a lot of additional money into premiums above and beyond what the state is putting in. Took it out to avoid confusion.

Rep. Rennerfeldt I have an amendment being drafted to increase premium money from \$16,750 up to \$25,000. Last year they spent \$28,550 more in prize money than what the state gave them. It is appropriate that we, we're not giving them the full amount but it is for a very good cause.

Chairman Martinson Are you making that a motion?

Rep. Rennerfeldt Yes, I make that into a motion.

Vice Chairman Brusegaard Second.

Rep. Aarsvold What was the increase?

Page 2
Education and Environment Division
Bill/Resolution Number SB2009
Hearing Date March 17, 2005

Rep. Rennerfeldt Going up to \$25,000 from \$16,750.

Chairman Martinson We have done that the last couple of sessions, increased by \$25,000.

VOICE VOTE on amendment passed.

Vice Chairman Brusegaard Amendment I handed out is .0201. It takes care of a contradiction in code. When involved in discussion about how much State Seed Board is reimbursed, I had an analysis done about what agencies pay board members across the state. The first one on the list happened to be the State Fair and there's a contradiction. In code it says we can pay them up to \$10 a meeting and another place in code says can pay them \$75 a meeting. This amendment simply takes out old language limiting them to \$10 perdium because we changed to \$75 two sessions ago and never changed the code. I move amendment. 0201.

Rep. Wald Second.

Rep. Gulleson Question about the special compensation - the new language there? **Vice Chairman Brusegaard** The special compensation language, it looks new in the amendment but it has always been in code, it is in another section as well. The problem is with the last line, "The board of directors may contract for and pay directors rendering unusual or exceptional services to the association, special compensation appropriate to the value of such services." I can't imagine what that would be or tell you what that would be only that it has been in code a long time.

VOICE VOTE on amendment passed.

Vice Chairman Brusegaard I move do pass as amended.

Rep. Rennerfeldt Second.

VOTE: 6 YES 0 NO with 0 absent and not voting. DO PASS AS AMENDED.

Page 3
Education and Environment Division
Bill/Resolution Number SB2009
Hearing Date March 17, 2005

Rep. Rennerfeldt will carry to the full committee.

Chairman Martinson Closed hearing on SB2009.

2005 HOUSE STANDING COMMITTEE MINUTES

BILL/RESOLUTION NO. SB2009 State Fair Association

House Appropriations Full Committee

☐ Conference Committee

Hearing Date March 21, 2005

Tape Number	Side A	Side B	Meter #
2	·	X	#29.7 - #38.3
Committee Clerk Signat	ure CMuS	Herand	A

Minutes:

Rep. Ken Svedjan, Chairman opened the discussion on SB2009.

Rep. Earl Rennerfeldt moved to adopt amendment #0202 to SB2009.

Rep. Pam Gulleson seconded

Rep. Earl Rennerfeldt explained that there were two changes made. The first was cleaning up language regarding compensation and then raised the premiums to \$25,000. They exceeded their appropriation last time so we raised it.

Rep. Ken Svedjan, Chairman clarified that the total adjustment to the Senate version is the \$8250 for the premiums and reduces the compensation as needed.

Rep. Ken Svedjan, Chairman called for a voice vote on the motion to adopt amendment #0202 to SB2009. Motion carried.

Rep. Jeff Delzer asked if we are reducing the match that the state fair was required to put in for the premiums.

Page 2 House Appropriations Committee Bill/Resolution Number SB2009 Hearing Date March 21, 2005

Rep. Earl Rennerfeldt answered that OMB made the change because it no longer applied and Rep Rennerfeldt read from the OMB decision Because they are not a state agency and they are contributing far more than this amount to the general fund..

Rep. Jeff Delzer commented that they put this in so they could get more money for premiums. Have a problem with this because the state fair association should contribute toward the premiums.

Rep. Earl Rennerfeldt answered that the state fair association contributes a lot as it is so it is unnecessary to expect them to match for their premiums. Rep Rennerfeldt moved a Do Pass As Amended motion to SB2009.

Rep. Francis J. Wald seconded.

Rep. Ken Svedjan, Chairman called for a roll call vote on the Do Pass As Amended motion for SB2009. Motion carried with a vote of 18 yeas, 3 neas and 2 absences. Rep Rennerfeldt will carry the bill to the house floor.

Rep. Ken Svedjan, Chairman closed the discussion on SB2009. (meter Tape #2, side B, #38.3)

Date:	3.17.05
Roll Call Vote #:	

2005 HOUSE STANDING COMMITTEE ROLL CALL VOTES BILL/RESOLUTION NO. 5B 2009

House Appropriations Educ	ation ar	id Envi	ronment	•	
Check here for Conference Com	mittee				
Legislative Council Amendment Num	ıber _	5	8009.0202		
Action Taken Do Dass (ي عر	ame	nded		
Motion Made By Rep. Brus	ega	arde	conded By Rep. Rent	nerf	eld
Representatives	Yes	No	Representatives	Yes	No
Chairman Martinson			Rep. Aarsvold	<u></u>	
Vice Chairman Brusegaard	V		Rep. Gulleson	1	
Rep. Rennerfeldt	1				
Rep. Wald					
		<u> </u>			
Total (Yes)	6		No		
Absent					
Floor Assignment Rep. Re	nne	rfel	dt		
If the vote is on an amendment, briefl	y indica	ite inten	at:		

		D 11.6	Date: March 21, 2005		
2005 HOUSE STAND BILL/RESOLUTIO		OMMI'	Call Vote #:1 TTEE ROLL CALL VOTI SB2009	ES	
House Appropriations - Ful	1 Comm	ittee			
Check here for Conference Com	mittee				
Legislative Council Amendment Nun	nber _		58009.0202		
Action Taken DO PASS AS AM Motion Made By Rep Rennerfel			conded By <u>Rep Wald</u>		
Representatives	Yes	No	Representatives	Yes	No
Rep. Ken Svedjan, Chairman	X		Rep. Bob Skarphol		X
Rep. Mike Timm, Vice Chairman	X		Rep. David Monson	X	
Rep. Bob Martinson	AB		Rep. Eliot Glassheim	X	
Rep. Tom Brusegaard	AB		Rep. Jeff Delzer		X
Rep. Earl Rennerfeldt	X		Rep. Chet Pollert	X	
Rep. Francis J. Wald	X		Rep. Larry Bellew	X	
Rep. Ole Aarsvold	X		Rep. Alon C. Wieland		X
Rep. Pam Gulleson	X		Rep. James Kerzman	X	
Rep. Ron Carlisle	X		Rep. Ralph Metcalf	X	
Rep. Keith Kempenich	X				
Rep. Blair Thoreson	X				
Rep. Joe Kroeber	X				
Rep. Clark Williams	X				
Rep. Al Carlson	X				
Total Yes <u>18</u>		No	3		
Absent			2		

If the vote is on an amendment, briefly indicate intent:

Module No: HR-52-5675 Carrier: Rennerfeldt

Insert LC: 58009.0202 Title: .0300

REPORT OF STANDING COMMITTEE

SB 2009, as engrossed: Appropriations Committee (Rep. Svedjan, Chairman) recommends AMENDMENTS AS FOLLOWS and when so amended, recommends DO PASS (18 YEAS, 3 NAYS, 2 ABSENT AND NOT VOTING). Engrossed SB 2009 was placed on the Sixth order on the calendar.

Page 1, line 2, after "association" insert "; and to amend and reenact section 4-02.1-09 of the North Dakota Century Code, relating to compensation of state fair board members"

Page 1, line 16, replace "5,000" with "13,250"

Page 1, line 17, replace "5,000" with "13,250"

Page 1, line 19, replace "25,000" with "33,250"

Page 2, line 2, replace "396,750" with "405,000"

Page 2, line 3, replace "606,750" with "615,000"

Page 2, after line 3, insert:

"SECTION 4. AMENDMENT. Section 4-02.1-09 of the North Dakota Century Code is amended and reenacted as follows:

4-02.1-09. Vacancies and special compensation of board members. Any vacancy occurring on the board of directors must be filled by the board of directors for the unexpired term of the vacancy. The board of directors may not receive any salary for their services, but, by resolution of the board, per diem payments of ten dellars and travel expenses not exceeding such amounts as allowed other state officials and employees, may be allowed for attendance at each regular or special meeting of the board or members. The board of directors has the power, in its discretion, to may contract for and to pay directors rendering unusual or exceptional services to the association, special compensation appropriate to the value of such services."

Renumber accordingly

STATEMENT OF PURPOSE OF AMENDMENT:

Senate Bill No. 2009 - State Fair Association - House Action

	EXECUTIVE BUDGET	SENATE VERSION	HOUSE CHANGES	HOUSE VERSION
Capital assets Premiums	\$210,000 <u>380,000</u>	\$210,000 <u>396,750</u>	\$8,250	\$210,000 <u>405,000</u>
Total all funds	\$590,000	\$606,750	\$8,250	\$615,000
Less estimated income				
General fund	\$590,000	\$606,750	\$8,250	\$615,000
FTE	0.00	0.00	0.00	0.00

Dept. 665 - State Fair Association - Detail of House Changes

INCREASES FUNDING FOR PREMILIMS 1

TOTAL HOUSE CHANGES

REPORT OF STANDING COMMITTEE (410) March 22, 2005 9:12 a.m.

Module No: HR-52-5675 Carrier: Rennerfeldt Insert LC: 58009.0202 Title: .0300

Capital assets Premiums	\$8,250	<u>\$8,250</u>
Total all funds	\$8,250	\$8,250
Less estimated income		
General fund	\$8,250	\$8,250
FTE	0.00	0.00

¹ This amendment increases funding for premiums by \$8,250 from the general fund, from \$396,750 as provided in the Senate version to \$405,000. This level of funding represents an increase in funding of \$25,000 from the funding included in the executive budget recommendation of \$380,000. The following is a summary of the increase in funding for premiums from the 2003-05 legislative appropriation to the amount proposed in this amendment:

	2003-05	2005-07 HOUSE	INCREASE
	APPROPRIATION	VERSION	(DECREASE)
General fund	\$371,750	\$405,000	\$33,250
Other funds	20,000		(20,000)
Total	\$391,750	\$405,000	\$13,250

This amendment also amends North Dakota Century Code Section 4-02.1-09 relating to vacancies and special compensation of State Fair Board members.

2005 SENATE APPROPRIATIONS

CONFERENCE COMMITTEE

SB 2009

2005 SENATE STANDING COMMITTEE MINUTES

BILL/RESOLUTION NO. 2009

Senate Appropriations Committee

☐ Conference Committee

Hearing Date April 6, 2005

Tape Number	Side A	Side B	Meter #
1	a		4200 - 4860
Committee Clerk Signature	Ann	De	

Minutes:

The conference committee members include Senators Schobinger, Thane, Lindaas, Representatives Rennerfeldt, Brusegaard and Aarsvold.

Senator Schobinger opened the conference committee on SB 2009 indicating this is the state fair budget. As the bill came to us in the executive budget there was an increase of \$8250 for premium. Last session we required they spend \$20,000 of their own money and they spent well over that so that requirement was taken out. The Senate added \$17,000 + to raise it to \$25,000 and the House added another \$8250 which brings this to a \$33,250 increase over the last biennium. The House made another change as to how the board gets paid.

Representative Brusegaard indicated when the budget was in front of them, he was also dealing with the state seed commission who wanted to pay state seed commissioners. I asked for an analysis from Legislative Council about boards and commissions and what they got paid.

Completely by coincidence I had gotten this analysis and there are two figures \$5 and \$100 for

Page 2 Senate Appropriations Committee Bill/Resolution Number 2009 Hearing Date April 6, 2005

the State Fair Board. Two years ago the State Fair Board paid \$90 or \$100 a meeting and they never took out the language they could get up to \$10. So this amendment is to clean up the bill.

Representative Rennerfeldt indicated the increase on the bill was to cover the increasing numbers of people at the fair for 4H, FFA, or other young people. Last biennium they spent considerably more then they were getting so the increase is to get them a little closer to what was used last biennium and they will still have to contribute.

Senator Schobinger indicated that was why the \$20,000 requirement was taken out.

Senator Lindaas indicated the only substantive change is the \$8250. The response was yes.

Senator Lindaas moved to accede to the house amendments, Senator Thane seconded. A roll call vote was taken and the motion carried. Senator Schobinger will carry the bill.

Senator Schobinger closed the conference committee hearing.

		22222222222
REPORT OF	CONFERENCE CEDE) - 420	

Bill Number) $\frac{SS 2009}{SS 2009}$ (, as (re)engrossed):
Your Conference Committee
Son. Schoburger / Rep Rennerfeldt / Rep Brusegaard / Rep Aarstold / Rep Rep Aarstold / Rep Aarstold / Rep Rep Rep Aarstold / Rep Rep Rep Aarstold / Rep
recommends that the (SENATE/HOUSE) (ACCEDE to) (RECEDE from) 723/724 725/726 S723/H725 the (Senate/House) amendments on (SJ/HJ) page(s) 1086 - 1087
and place on the Seventh order.
, adopt (further) amendments as follows, and place
on the Seventh order: having been unable to agree, recommends that the committee be discharged and a new committee be appointed. 690/515
((Re)Engrossed) was placed on the Seventh order of business on the calendar.
DATE: 4/6/05 CARRIER: Schobbinge(LC NO. of amendment LC NO. of engrossment Emergency clause added or deleted Statement of purpose of amendment

1) LC (2) LC (3) DESK (4) COMM.

REPORT OF CONFERENCE COMMITTEE (420) April 7, 2005 10:44 a.m. Module No: SR-64-7596

Insert LC: .

REPORT OF CONFERENCE COMMITTEE

SB 2009, as engrossed: Your conference committee (Sens. Schobinger, Thane, Lindaas and Reps. Rennerfeldt, Brusegaard, Aarsvold) recommends that the SENATE ACCEDE to the House amendments on SJ pages 1086-1089 and place SB 2009 on the Seventh order.

Engrossed SB 2009 was placed on the Seventh order of business on the calendar.

2005 TESTIMONY

SB 2009

NORTH DAKOTA STATE FAIR

OVERVIEW &
2004 STATE FAIR

PREPARED BY JERRY IVERSON MANAGER

January 2005

TABLE OF CONTENTS

OVERVIEW & 2004 STATE FAIR

A.	FAIR QUOTES NEWS RELEASE	1-2 3-4
B.	INCOME HISTORY – FAIR	5-6
C.	EXPENSE HISTORY – FAIR	7-8
D.	ALL SEASONS ARENA INCOME/EXPENSE HISTORY	9-10
E.	CAPITAL IMPROVEMENT SOURCE	11-18
F.	MONEY PAID TO STATE GOVERNMENT	19
G.	GOALS OF STATE FAIR/SERVICE PROVIDED	20
H.	MASTER PLAN	21
I.	FAIRGROUND GUIDE	22

North Dakota State Fair Comments

Good (12) **Great (12)** Great fair! (8) Very Good (6) Wonderful (6) Good Job! (5) Grounds are clean (4) enjoyed everything (4) Fun (4) Good Food (4) First time (3) Great time (3) Had A Good Time (3) It was fun! (3) The fair was well run (3) always a good time (2) Awesome (2) Everything is so much fun.(2) Everything was good (2) garbage cans this year were good (2) Good Time (2) Great Value (2) I had fun. (2) It rocked (2) It's awesome! (2) Tons of Fun (2) Very Clean (2) We enjoyed it very much. (2) All in all it is a very good fair - something for all ages. Always fun to see new things and what the kids have accomplished Attended the fair since 1958 . Beer gardens are a good time Best fair anywhere - been coming for years Bring Footloose back! Cold Entertaining! Everything fine People are nice Excellent Fair had many attractions and was very enjoyable. Fair was great. Fantastic Great event Fun Family Time Gets better every year Good area - very clean, good displays Good exhibits Good experience Good Fair

Good family entertainment

Good mix of music

Great entertainment

Great day

North Dakota State Fair Comments

Great Experience every year!

Heartbreak Hotel performers were wonderful.

Great First Day

Great food

Great Fun

Great overall

Great Place

Great service

Great showing!

Hurray

I come every year & I will for as long as I can

I like how the food was set up with all of the picnic tables

I love the fair.

I love the Zipper.

It was a good fair

It was cool

It's a great place to get together with friends

It's a great place.

It's always well organized and a great time

Its really good

Keep up the Excellent Job of this fair!!

Keep up the good work

like kids sandbox

Lots of benches

Lots of fun entertainment.

Loved it!

Much cleaner

Much nicer

Music on rides

My daughter loved kids rides

ND game and fish is great

Nice entertainment

Nice farm machinery

Nice improvements - garbages and benches good job

Nice job

Nice variety!

Nice Work

Nicer fair than last year

Overall the fair is a great event for Minot and I look forward to attending every year. Thanks!

Overall Was Excellent

Parade was awesome.

Really enjoyed myself

Relaxing!

Set up better than past year

The fair is something for every North Dakotan to look forward to during the summer months.

The kids had a great time

They do a great job of selecting entertainment

This is a great fair - something for everyone - a salute to Jerry Iverson

Trolleys are convenient

Unlimited ride braclets cheap

Very well kept

ZZ Top was great

FINAL REPORT - NDSF 2004

"Numbers of exhibits probably are the big news at the 2004 North Dakota State Fair," manager Jerry Iverson said. "Our attendance numbers are up, and that's always good news, but having all-time highs, especially in 4H and FFA tell us we are doing what our visitors want."

Iverson, who sees youth activity as important to North Dakota's future as well as that of the Fair, said there were 12,475 4H and 17,877 FFA exhibits this year, probably the largest FFA exhibition in the country. Their overflow forced Fair management to swap exhibit areas between the 4H exhibits and those for culinary, photography, education, fine arts and flowers.

The NDSF is proud of being one of the few U.S fairs with a great machinery exhibit. The millions of dollars of agriculture and industrial equipment exhibited remains a major attraction.

"The State Fair competes favorably with casinos and arenas around us, with entertainment like Reba McEntire, Lonestar and Keith Urban. These concerts draw visitors," Iverson said, "so we were pleased with our Grandstand draws."

Attendance at those events included
ZZ Top July 23 - 7,500
Sugar Ray, July 24, attendance 3,176
Reba, July 25, attendance 9,500
Traditional Johnny Holm & Classic Car Show, attendance 2,700, July 28
Brad Paisley, July 29 attendance 7,700
Lonestar, July 30 attendance 7,000
Keith Urban, July 31, attendance 8,000

Mosbrucker's NPRA rodeo drew 2,100 viewers July 28 and July 29, with 1,600 attending the July 30 Bull-a-Rama. Other main stage attractions included the traditional Enduro Race July 26 3,700 attending, Demolition Derby July 27 2,700 attending; and horse and pony pulls. Run as a single free attraction previously, a growing number of entrants advised separate contests this year.

Jenna Graf, Burlington, was crowned the new Miss North Dakota State Fair Rodeo queen, and took part in the rodeo. Kids had contests of their own: pedal tractor pull and kids' Showdeo, a downsized version of rodeo. For the bigger kids, there was 3-on-3 basketball, arm wrestling and bench press competition.

Wheelie fans also enjoyed the Motocross July 30 and garden tractor pull July 31.

From the gigantic North Dakota State Fair Parade July 24 to the fireworks July 31 that ended the Fair, 243,024 visitors enjoyed plenty of free attractions. World War II veteran Leonard Berce was Grand Marshal for the miles-long parade with a strong patriotic influence.

Murphy Brothers Exposition had its share of the bright lights. They reported a 14% increase.

Twelve free stages ranged from the thrill zone, Bengal tiger shows and camel rides to Professor Gizmo's science-for-fun and, of course, music. The Jukebox Junkie stage featured Leah Durelle, Memories of Heartbreak Hotel, an amateur talent contest, clown contest and a local band, Brakelazy.

Three of the busiest free stages were the Pioneer Village with free demonstrations and ice cream socials, Pathways for Fishing, and the Fur Traders Rendezvous with its emphasis on the explorers Lewis and Clark.

Also free were events held under the tent in State Fair Park: Family Day, Pride of Dakota Day, complete with a debate between state Agriculture Commissioner candidates, and KXMC Co-op day. The traditional Senior Day festival jammed the theater with older citizens enjoying entertainment, ice cream and activities.

The Fairgrounds was shined up for the big show, with an enlarged independent food court's new portable buildings replacing large, permanent ones that crowded the eating area. Fair officials also continue to improve drainage, bathrooms and other essential infrastructure.

Two free beer garden stages were filled with hypnotist Scott McFall, and bands: Balderdash, Southern Uprising, 32 Below and Sub Zero.

The State Fair wasn't all play either: there were contests for cattle dogs, team ropers, horse reiners, sewing lessons, crafts work for kids, cow cutting and more.

Ten cattle breeds plus commercial cattle were shown and judged, along with junior shows, and seven horse breeds had contests along with the huge open English/Western show. The North Dakota State Fair also had competition for poultry, rabbits, emus and llamas, New this year was the July 29 goat show. The second annual Cattle Dog show drew out of state handlers to show off their Border Collies and garner national competitive points.

With three loaded commercial exhibit buildings and 300 outdoor spaces, visitors got full value for their admission costs, \$20 for an adult season pass or \$15 for juniors, or \$7 daily for adults. A Family Fun pack offered 2 adult and 2 junior admissions, two 20-ride carnival wristbands and 4 Grandstand show tickets for \$40. The Fair also has free car and RV parking, shuttle bus rides from parking lots and a \$40 Megaride carnival pass to ride any ride any day. Midnight Madness offered \$10 for unlimited rides from 10 p.m. to 2 p.m.

The Fair is a success, Iverson said, with the help of sponsors like ABC West, Acme Electric, Athletes' Foot, Bass Equipment Company, Bayer Crop Science, Blue Cross Blue Shield, Bremer Bank, Cenex, Clear Channel Communications, Cloverdale Foods, Cloverdale Growers Alliance, Coca-Cola, Community Ambulance, Coors, Dodge, Elanco Animal Health, Farm & Ranch Guide, Farm Credit Services of ND, Feed Rite, Flower Box, Gooseneck Implement, Granite Springs, Holiday Inn, Hartland Mutual Insurance, International Inn, KMOT, KXMC, Land O Lakes, LaMoure Feed & Seed, Legend Seed, Lowe's Garden Center, M&S Concessions, Minot Chamber of Commerce, Minot CVB, Minot Daily News, Morelli's Distributing, Mosbrucker's, Murphy Brothers Expositions, ND 4-H, ND Corn Utilization Council, North Central Research Center, ND FFA, ND Game & Fish, ND Soybean Council, ND State Parade, Nodak Race Club, North Central Feed & Seed, Northern Tier Federal Credit Union, Project Safe Neighborhoods, Rainbow Photo, Saddle & Sirloin Club, SRT, Stockmen's Supply Company, SunPrairie Grain/Dakota Agronomy Partners, Ted Johnson, The Boar Stud, Trinity Medical Group, Vigortone, Ward County, Waste Management, West Dakota Fox, Xcel Energy

FAIR REVENUE COMPARISONS AND BUDGET

	1995	1996	1997	1998	1999	2000	2001	2002	2003	2004	Budget 2005	-
Fair Cash	\$935,199.84	\$1,207,767.18	\$885,331.38	\$869,792.38	\$1,053,773.74	\$1,084,895.87	\$1,036,463.36	\$1,116,003.03	\$1,441,243.37 ,	\$1,370,173.11	\$1,346,834.56	Opening Cash
REVENUES: STORAGE	\$21,672.80	\$20,771.00	\$21,713.00	\$21,854.00	\$21,169.00	\$21,348.00	\$24,655.00	\$21,966.00	\$20,977.00	\$22,624.00	\$20,000.00	Storage
GDS., BLD., EQ. RENT	\$450,751.80	\$398,78 <u>7.</u> 58	\$384,100.02	\$496,659.35	\$473,424.51	\$523,100.17	\$520,963.96	\$508,582.44	\$475,762.00	\$511,261.19	\$691,000.00	Bullding Rental
CONCESSIONS	\$0.00	\$0.00	\$0.00	\$0.00	\$0.00	\$0.00	\$0.00	\$0.00	\$0.00	\$0.00	\$0.00	
NODAK	\$6,900.95	\$5,524.19	\$8,729.27	\$8,691.84	\$6,260.00	\$6,875.00	\$5,261.00	\$4,690.00	\$17,300.00	\$10,221.00	\$4,500.00	NoDak
PREM BOOK ADS	\$6,305.00	\$5,300.00	\$6,145.00	\$5,096.66	\$5,490.00	\$4,370.00	\$4,925.00	\$5,225.00	\$4,240.00	\$0.00	\$0.00	Premium Book Ads
INDOOR	\$132,869.30	- \$136,229.01	\$145,753.96	\$152,441.55	\$139,659.77	\$139,210.07	\$140,116.71	\$138,760.30	\$139,816.18	\$155,927.58	\$140,000.00	Indoor
OUTDOOR	\$82,919.28	\$75,629.08	\$81,870.55	\$79,444.99	\$84,236.45	\$95,344.59	\$92,236.46	\$93,226.26	\$108,456.60	\$114,298.23	\$106,000.00	Outdoor
INDEPENDENT	\$68,725.14	\$61,633.56	\$72,511.06	\$76,925.14	\$67,661.75	\$ 74,915.88	\$73,141.03	\$77,207.87	\$79,451.64	\$87,703.07	\$77,000.00	Independent Midway
CARNIVAL	\$140,970.52	\$141,904.76	\$150,585.00	\$149,959.49	\$154,054.57	\$156,132.79	\$159,380.23	\$150,469.25	\$161,831.69	\$177,497.37	\$155,000.00	Carnival
GRANDSTAND	\$520,336.06	\$488,180.99	\$433,419.44	\$460,602.81	\$579,153.47	\$519,960,91	\$527,524.53	\$657,464.23	\$793,258.80	\$720,336.19	\$984,000.00	Grandstand
OUTSIDE GATES	\$725,872.84	\$673,812.54	\$626,894.26	\$696,266.12	\$657,932.30	\$639,841.13	\$636,275.15	\$653,787.84	\$686,861.92	\$819,910.88	. \$730,000.00	Outside Gates
PARKING LOT ·	\$0.00	\$0.00	\$0.00	\$0.00	\$0.00	\$0.00	\$0.00	\$0.00	\$0.00	\$0,00	\$0.00	Parking Lot
VIP PACKAGE			\$14,850.00	\$11,880.00	\$17,270.53	\$5,940.00	\$0.00	\$0.00	\$0.00	\$0.00	\$0.00	VIP Package
CAMPING	\$13,345.90	\$16,689.95	\$19,204.88	\$20,441.06	\$22,011.75	\$19,526.66	\$22,847.98	\$28,855.00	\$33,716.00	\$41,909.50	\$33,000.00	Camping
STALL & ENTRY	\$40,092.56	\$35,110.40	\$35,212.40	\$32,623.50	\$36,305.04	\$42,778.60	\$40,939.26	\$43,493.00	\$45,455.00	\$45,939.25	\$42,000.00	Stalls and Entries
REFUNDS	\$0.00	\$0.00	\$0.00	\$0.00	\$0.00	\$0.00	\$0.00	\$0.00	\$0.00	\$0.00	\$0.00	Refunds
SPONSORSHIPS	\$136,986.01	\$138,785.00	\$142,002.66	\$188,844.45	\$106,152.35	\$270,156.46	\$223,832.22	\$206,884.60	\$215,794.73	\$206,581.76	\$200,000.00	Sponsorships
MISCELLANEOUS	\$92,862.69	\$57,618.51	\$102,564.71	\$27,389.22	\$49,903.09	\$33,365.72	\$22,604.53	\$132,859.96	\$11,896.74	\$13,089.81	\$10,000.00	Miscellaneous
BEER GARDENS	\$173,513.14	\$172,227.15	\$162,113.74	\$191,582.05	\$204,240.45	\$136,492.60	\$166,742.10	\$202,503,43	\$231,815.22	\$232,070.34	\$202,000.00	Beer Gardens
APPROP.	\$210,000.00	\$0.00	\$210,000.00	\$0.00	\$210,000.00	\$0.00	\$210,000.00	\$0.00	\$210,000.00	\$0.00	\$210,000.00	Appropriations
APP.(PREMIUMS)	\$144,400.00	\$144,400.00	\$160,000.00	\$160,000.00	\$170,000.00	\$170,000.00	\$182,500.00	\$176,462.00	\$185,875.00	\$185,875.00	\$185,875.00	Appropriation (Premiums)
CITY/HOTEL TAX	\$0.00	\$0.00	\$0.00	\$0.00	\$0.00	\$0.00	\$0.00	\$0.00	\$0.00	\$0.00	\$0.00	City Hotel Tax
INVEST. INTEREST	\$28,521.74	\$36,366.08	\$24,610.93	\$34,135.23	\$ 32,354.05	\$45,946.73	\$35,230.93	\$14,589.17	\$7,444.58	\$5,708.53	\$4,500.00	Investment Interest
PLEDGES	\$6,000.00	\$0.00	\$0.00	\$0.00	\$0.00	\$0.00	\$0.00	\$0.00	\$0.00	\$0.00	\$0.00	Piedges
WARD COUNTY	\$51,484.15	\$0.00	\$0.00	\$0.00	\$0.00	\$0.00	\$0.00	\$0.00	\$0.00	\$0.00	\$0.00	Ward County
COUNTY MIL LEVY	\$16,334.80	\$69,849.08	\$68,870.02	\$85,678.92	\$91;605.17	\$95,327.88	\$180,139.91	\$190,366.79	\$195,614.72	\$203,392.75	\$209,000.00	County MII Levy
TOTAL REVENUES	\$3,070,884.68	\$2,678,818.88	\$2,871,150.90	\$2,900,516.38	\$3,128,884.25	\$3,000,633.19	\$3,269,316.00	\$3,307,393.14	\$3,625,567.82	\$3,554,346.45	\$4,003,875.00	Total Revenues
		\$591,274.00	\$221,831.38	\$163,790.00	\$250,000.00	\$270,895.87	\$195,463.00	\$256,000.00	\$443,340.00	\$370,173.11	\$350,201.23	Cash to use
TOTAL	\$3,070,864.68	\$3,270,092.88	\$3,092,982.28	\$3,064,306.38	\$ 3,378,884.25	\$3,271,529.06	\$3,464,779.00	\$3,563,393.14	\$4,068,907.82	\$3,924,519.56	\$4,354,076,23	Total including cash used

Opening Cash	ā	Building Rantal		T GN	Promben Beek Ade	ì	Outdoor	Independent Midway	Current	Orentelend	Ovderside Guidan	Parking Let	VIP Peckage	Camping	Arabe and Enister	Refords	Bpersoratips	Missellentera	Beer Oncident	Appropriations	Appropriation (Promisers)	City Hotel Tax	Investment interest	Pedges	Ward County	County Mill Lany	Total Revenues	P. P. P. P.
2041 11.538.137.86	120,000.00	\$001,000,00	10.00	4,800.00	10.00	E140,000,09	6105,000,00	177,000,00	1168,000,00	1984,000,00	\$730,000.00	809	10.00	23 000 00	\$42,000.00	90 94	\$200,000.00	610.000.00	\$202,000.00	1219,999,00	6185,876.00 A	10.00	84.600.00	19.00	10.00	E209.000.00	H-003-876.00	Chem 201 m
1,376,01315	\$22,874.00	1011.201.19	900	819.221.00	20.08	\$156,927.68	1114,299,23	10,705.07	\$177,407,37	\$720,338,19	\$810,010,88	8004	80.00	141,000,50	146,099,25	800	\$206,641.76	113,099 51	623,679.84	9001	4165976.00	0000	\$6.704.53	1000	981	1203,392,79	13,064,340,46	1370173 14
100, 100, 100 (00, 100 (00, 100) (00, 100) (00, 100) (00, 100) (00, 100) (00, 100) (00, 100) (00, 100) (00, 100) (00, 100)	\$20,977.00	\$478,702.00	2000	\$17,900.00	1424000	\$130,016.18	\$100,455.00	679.451.64	6101,631,00	\$793,259.60	\$400,001.02	19.00	00.01	133,714.00	\$46,486.00	80.00	5216,704.73	\$11,890,74	1231.416.22	1210,000,00	1196.478.00	\$9.00	87,444.58	мм	80.00	519501472	\$3,026,607.62	\$441,340.00
11,110,000,00	\$21,866.00	1520 PG3. PG 1500, GG2. 44	\$0.00	\$4,000.00	\$4,8256.00 68,228.00	\$136,780,30	\$10,220.20	\$17,297.87	\$150,340,23 \$150,409.25	\$20.004.00 \$100.404.70	\$053,787.84	1000) Boat	\$72,447,84 \$78,656.00	143,493.00	10.00	1200,664 00	527.074.63 \$132.059.90	1202,603.43	10.00	\$170,462.00	10.00	\$36.230.03 \$14.692.17	0000	\$0.00	1190,200,79	\$3,200,316,00 \$3,307,307.14	\$259,000,00
1 ES. 500, 18	\$24,655.00		200	16,291.00		٦	94 562 238	\$73,145.05	- 1	\$20.00	\$ \$030,276.16	80.00	20.03	١	\$40,639.20	\$4.00	123,633,22		\$106,742.10	\$210,000.00	\$182,600.00	90.00		1000	10.00	\$180,139.91	- 1	\$106 463 00
11 11 Sec. 698.8	900 121,346.09	4 5 1823 109.17	10.00	\$9,290.00 \$0,675.00	\$4,370.00	0.015,041 17.0	594.729.15 505.344.69	1.76 . \$74.010.00	1.67 \$160,132.73	147 \$512.00.01	2.30 \$639,841.13	80.00	2.63 15.992.00	522,011.75 \$10,624.pg	\$32,622.80 138,305.94 F42,778.80	10.00	2.30 \$270,150.46	1330672	346 \$136,402.80	2004 200	000000000000000000000000000000000000000	80.00	\$32354.06 145.09.72	200 1000	10.00	117 \$95.327.64	126 \$3,000,633,10	5270.896.67
New State	\$21,100.00	559.35 5473.42	1000	58,001.84 \$9,20		441.56 \$139,85	\$79,444.99 \$84,23	\$70,825.14 \$97,001.75	959 49 \$154.05	80241 8679.15	\$600,206,12 1,057,932.30	10.00	\$11,899.00 \$17,270.63	120,441.00 622.01	673.60 136.30	80.00	644.46 \$100,102.30	269.22 549.003.09	502.05 5704.24	\$0.000 \$210,000.00	\$100,000,00 \$170,000,00	1100		20.02 10.00	1000	105.075.92 191,506.17	P10.38 63.126.68	790.00 \$250.00
1007 100	121,713.00 (12)	34,100,07 \$460	80.00	15,729,77	15,300,00 19,145,00 15,000.00	148,753,855 \$182	\$41,870,956 \$79	372,511.00 \$70	\$143,004.78 \$150,655.00 \$149,899.49 \$154,064.67 \$180,132.78	432419.44 1450	1670, 164.74 1060	10.00	\$14,650.00 \$11	\$19,224.68 \$20	\$38,212.40 \$32	\$0.00	142,002.00 8156,044.46	\$67.514.51 \$102.694.71 \$27.349.23	192,112.74 8491	310,000.00	- 1	10.00	E24510 23 E34,135 23	200	600	\$59,870,02 F05	671,150.00 R2,000	2691.274 00 1221.135.34 (143.700 00 5200.000 00 1270.006.07 (143.700 00 5200.000 1271.1400 00 1271.000
11.207.705.14	\$20,771.00	1304.767.56	108	65,824,10	16,300,00	\$130,222.01	562.919.28 £78.600.00	101.033.60	\$141,004.78	6496,180,00	- 1	88		\$10,000,01	\$35,110.40	80	\$138,786.00	\$ 19 210 738	\$ 31.72.27.15	10.00 5210,000.00	\$144,400,00	\$0.00	\$36,300,06	20.08	80.03	900 GAD DB	\$2,878,\$18,84 42,	186127400
Hall San	127,672.00	TABLEST TAPLETA SCREAMS TROUBLES MAINTENES MAINTENES TABLESTA TABLESTA TABLESTA MAINTENES TABLESTA	1000	\$5,000.00	F0.305.00	TITLEDAGO STELEGARIO STELEGO STELEGOS STELEGOS STELEGOS STELEGOS STELEGOS STELEGOS STELEGOS	\$62,019.21	100,773.54	\$140,070,62	6408.446.00 \$441,703.11. \$448,694.40 \$620,006.00 6486,180.00 \$650,419.44 \$400,002.81 \$679,104.47 \$646,000.01	6553 904 DG \$005,000.64 1874.787.30 \$725,672.84 \$873,612.64	\$0.00		113,346,00	140,002.00	8000	\$97,741.04 \$191,084.30 \$130,744.40 \$130,000.01 \$138,786.00 \$142,002.00	\$62,652.69	\$182,802,25 \$174,007,06 \$172,612,14 \$172,227,15 \$192,112,14 \$193,182,05 \$284,2444, \$159,422,00 \$185,142.10 \$234,602.45	270,000,00	\$199,342,20 \$140,857,80 \$147,000.00 \$147,000.00 \$144,400.00 \$144,400.00 \$160,000.00	1000	\$20,621.74	\$4,000.00	846,624,23 851,484,16	H2.000.00 \$10.324.80	220,207.00 \$2,202,204.45 \$2,006,700.47 \$2,006,872.14 \$3,070,004.00 \$2,071,811.00 42,071,100.00 \$2,000,004.00 \$31,06,004.25 \$3,000,003.10	
1004	200 s20,007.00	287 1416277.0		0.41 \$10,730,37	1.00 \$0,639.00	8.76 \$128,456.00	\$46,045.72 \$41,035.19 \$76,490.09 \$01,731,00	100 165,814,64	E.75 \$144,453.67	111 2448,634.40	154 1074.797.30	10.00		\$14,020.45 \$14,000 30	\$3,000,00 (19,000.0) \$34,655.00 (40,002.00	10.00	130 1130,744 40	COS \$12.014.97	226 \$174,007,06	900	500 \$147,000.00	\$0.00	310,677.29 617,594.22	\$6,792.00	146,524,23	112,000,00	147 12.505.714	
57.19 57.19 640.69	\$17,150.00 \$10,380.00	265 00 \$400.77		\$10,619.73 \$7,540.41	18,023.00 E7,271.00	27 62 1 120 22	BM 19 858.49	90 595 595 00 500	\$131,140.00 \$136,426.75	541.72	1,904.00 \$055.00	142,700,50		\$12,049.00 \$14,02	CO 623 05 000	13,470,21	741.04	E6.157.05	\$143,005.01 \$162,00	308151 (219,00	00,791 \$147,00	00.03	128,115.41 \$10.67				234.45 \$2,566.79	18,069.17 \$7,040.49
1001 1001 1001 1001 1001 1001 1001 100	12,530.72 \$1	1207.158.70		16.43272 G10	16,108.00	7117,730.77 \$12	140,045.79	344,373.85 H1,806.60	1102,800,84 \$13	5434,040 gg 640	544,605.04 656	140,212.09		112,794.30 ST	130,200,50	10.00	\$16,980,00 \$97	14478.22	112,358.49 \$14	(210,000,00 (\$11,106,90) £219,000,00	1109,342,20 \$140		\$27,659.00 kg				23,207,65 [3,252	112,413.00 14
1990	131,392.42	.		54,104.00	52,000,00	133,160.40 \$132,606.91	849,788.41	- 1	\$122319.79			139,000,25		\$5,475.00	031.163.50	10.00	\$71,067.32	52411852	\$109.418.39		П		E.196.20 . 124.344.05				12.154.47.20. G	\$300,000,00 \$14,759.42
1009	\$27,007.73	6209.013.64	İ	94,673.00	10 50 500 00		7 \$50.00E 27	6 644,529,18 552,411,79	1 899,724,73	DESCRIPTION DESCRIPTION	1456,250.61	642,003,01		\$4,007.00	431,219.10		160,274,92 \$56,073.00	61,043,62 31,0 HQ.PH	\$98,892,52	\$9,00 \$201,027,00 \$219,000,00	1178,936,00		H193				12,152,040,74	00 000 0083
1531 147 East	146 134,226.0	\$65,000 MG \$42,572,00 \$100,000,00 \$170,772,77 \$16,471,00 \$200,013_64 \$220,007.41		1.70 state	S.00 14,800.00	6110,347.19 \$121,447.00	429 152,486.2	1.89 145,991.0	7.29 \$116,056.41	3.89 645.521.50	6400,700 64 H16,721.64 1420,200 04 1400,637.04 1456,250.61 8446,413.32	E.00 643,810.0		7.00 \$4,000.00	DESCRITE 170,759 45 131,216-10 531,863.60	80.00	- 1		E137,299,78 8134,193.36 8193,600,07	60.00	0.00 \$121.6-0.0						364 \$1,930,672.1	
31454 141.	1,654.00 130,1	1,000,30 \$120,7		84,227.47 86,H1.70	N. 453.00 \$5.355.00		1,210.07 \$67.75	14232 840.00	2005.00	KELLER D. SEERTH 1442,179.48	1721 H 1720 K	M.113 M.000A		00 /04'51 00 10'00'55	\$30,615.00 \$35.00	Ĭ	\$20,014.22 Bets 400.00	1202 1202	103 % 1151.34		5000.00 \$115.00						1,021.09 \$1,003.17	
1005 402 44 150	696,737,00	642.573.04 310			1420430	190,473,34 8103,824 11	N.947.II	14601441 44	6131,236,10 613	101 III II I I I	H40,700.64 H1	\$20.000.00 £2		\$ 00.778,0		16,754,02	2	114411.70	112,259,78 \$15		112 000000 811	250,000.00					179,460,00 11,00	
1540.00078	\$25,780,70	- 1		14,608.12	14,100,00	10.346.07	F46.723.91	14445170	F121,893.47	- 1	84,77,84	171.00.25		84,823,00	\$22952 PE 534419.00	17201-41		13.405.70			\$107,000.00	6380,000.60 6280,000.00					\$2.99.00 E2	
(4) 1901 1901 1901 1901 1902 1903 1903 1903 1903 1903 1903 1903 1903	PERSON TRACTO TRACTO TRACTO TRACTO TRACTO TRACTO TRACTO	\$46.072.40 \$46.140.00	12LH2 IS 176.249.30	FR.00 11.816.16 14.608.12 53,699.17	201/071 20	132,896.00 635,001.94	\$27,352,26 F44,005.19 F46,705.81 IFF.04(,17) F01,710.07 \$67,796.20 \$50,496.27 \$50,005.37 \$50,705.41	144,191, 144,170,07 144,491,10 145,014,1 143,412,17 140,001,09 146,191,00	\$10,345,100 \$110,000,000 \$121,000,00 \$131,000,10 \$130,000,00 \$117,347,00	1426,426,00 FEDE, 274,01 FOSE, 200,04	1300 172 40 FERS 601 PM	EX. 1994.17 STATINGS STATINGS STATES		44.00.H	634605.80	116.001.00 87.109.00 \$7.201.41 \$5,704.02		\$2476.87 \$14,004.19 \$2,405.70 \$14,411.20 \$1,250.22 \$172,142.06	E116464.20 6196,745.00 5194,244.73	00 111.00	1912 DEC UN STOCKED ST	towns					11.486.643.77 \$1.600.411.18 , \$2.190,050.14 \$3.179.440.00 \$1.004.021.09 \$1.005.173.04 . \$1.005.0474 \$2.164.497.09 \$3.	
	12.034	146.672	IZHI	N N	\$6,602.00	132,896	\$27.302.	100,736	59,34)	1438,430	710	121.096.1		13,112.00	130,190,170	118811		13.075.0	PIEMA	311,569,00	193,000,0						11,400,640,2	

FAIR EXPENSE COMPARISONS AND BUDGET

	1995	1996	1997	1998	1999	2000	2001	2002	2003	2004	Budget 2005	
-						2000	2001		2.003		2000	
EXPENSES: SALARIES & WAGES	****			*=+= ^= :								
MEETINGS/TRAINING	\$445,075.54 \$35,505.07	\$500,654.23 \$41,652.79	\$515,168.59 \$37,455.90	\$519,864.89 \$41,454,49	\$586,899.36 \$37.146.68	\$623,607.10	\$652,507.38	\$647,274.12	\$705,782.83	\$758,026.89	\$808,000.00	Salarles
UTILITIES	\$129,543.40	\$116,469.93	\$162,253,44	\$157,730,49	\$170,954.34	\$36,589.00 \$225,872.57	\$45,290.30 \$280,835.37	\$56,183.34 \$228,760.44	\$57,362.78 \$255,849.39	\$66,840.81 \$286,945.76	\$97,000.00 \$335,600.00	Meetings/Training Utilities
TELEPHONE	\$9,546.87	\$8,755.80	\$10,381.41	\$7,260.68	\$7,876.69	\$8,233.55	\$8,547.43	\$9,669.24	\$9,475.07	\$11,791.13	\$13,500.00	Telephone
RENT OF EQUIP	\$7,022.55	\$8,644.58	\$7,674.51	\$14,609.59	\$4,864.34	\$10,881.25	\$12,488.23	\$11,444.80	\$10,640.60	\$3,907.59	\$5,000.00	Rent of Equipment
POSTAGE	\$9,924.24	\$10,922.94	\$12,598.94	\$14,253.74	\$16,471.22	\$18,939.91	\$18,551.24	\$13,587.77	\$17,509.84	\$16,655.65	\$19,000.00	Postage
REPAIR EQUIP	\$21,589.45	\$27,864.32	\$34,948.57	\$25,006.01	\$19,466.26	\$26,706.58	\$26,450.83	\$13,305.97	\$22,735.20	\$27,454.44	\$29,000.00	Repair of Equipment
BLDG. & GRDS	\$274,787.13	\$299,197.28	\$277,684.08	\$269,804.81	\$226,859.67	\$159,508.03	\$144,828.66	\$158,220.51	\$197,111,48	\$203,278.80	\$320,200.00	Bldgs & Grounds
PROFESS FEES INS., DUES, MEMB.	\$136,340.11	\$129,019.13	\$96,074.40	\$125,214.52	\$131,300.19	\$131,081.84	\$123,598.99	\$132,975.80	\$137,153.23	\$142,707.08	\$165,000.00	Professional Fees
OFFICE SUPPLIES	\$30,474.09 \$8,843.89	\$26,980.10 \$9,311.31	\$37,736.68 \$8,371.77	\$32,388.65 \$7,304.47	\$37,859.27	\$42,900.89	\$39,389.54	\$38,286.71	\$57,946.83	\$46,558.39		Insurance, dues, memberships
PRINTING	40,043.09	38,311.31	\$0,371.77	\$7,304.47	\$10,580.97	\$7,942.90	\$8,820.31	\$7,773.84	\$12,204.46	\$8,033.87	\$10,000.00	Office Supplies
ADVERTISING	\$160,428.47	\$154,738.20	\$180,125.84	\$184,566.58	\$198,129.84	\$188,611.64	\$217,185.85	\$220,774.17	\$205,173.15	\$220,595.57	\$262,000.00	Advantalas
PR -	\$7,544.98	\$19,356.28	\$44,897.13	\$49,521,07	\$73,814.08	\$55,138.33	\$50,964.81	\$66,540.68	\$69,805.17	\$72,351.04	\$90,000.00	Advertising Promotions/Sponsor support
MISC. SUPPLIES	\$0.00	\$0.00	\$0.00	\$0.00	\$0.00	\$0.00	\$0.00	\$0.00	\$0.00	\$0.00	\$0.00	Misc. Supplies
MISC, EXPENSES	\$4,177.46	\$3,979.91	\$994.51	\$4,373.70	\$4,511.57	\$2,236.33	\$2,540.95	\$38,971,28	\$9,298.26	\$1,025.64	\$4,640.00	Misc. Expense
RIBBON.TROPH	\$0.00	\$0.00	\$0.00	\$0.00	\$0.00	\$0.00	\$0.00	\$0.00	\$0.00	¥1,020,01	¥1,010.00	miso. Expense
VIP PACKAGE	\$0.00	\$0.00	\$19,865.61	\$17,935.04	\$16,118.56	\$8,596.00	\$0.00	\$0.00	\$0.00	· · · · · · · · · · · · · · · · · · ·		
FUEL/MOTOR POOL	\$9,561.69	\$14,067.10	\$12,500.79	\$12,641.23	\$12,241.39	\$14,319.86	\$22,019.02	\$20,319.28	\$24,570.83	\$22,454.04	\$24,000.00	Fuel and Gas
REFUNDS	\$0.00	\$0.00	\$0.00	\$0.00	\$0.00	\$0.00	\$0.00	\$0.00	\$0.00	\$0.00		
NEW EQUIPMENT	\$54,760.24	\$188,618.27	\$54,888.23	\$13,942.16	\$112,186.19	\$30,686.67	\$25,354.61	\$123,939.72	\$82,754.02	\$44,871.36	\$65,200.00	New Equipment
GRANDSTAND	\$171,621.34 \$484.584.91	\$150,929.37 \$477.658.73	\$37,385.63	\$16,911.87	\$83,885.69	\$67,216.52	\$99,623.82	\$1,941.98	\$237,784.45	\$42,315.54	\$27,526,23	Capital Improvements
OTHER ENTERT/PROMOTIONS	\$146,640.51	\$151,841.80	\$514,280.29 \$134,143.09	\$393,981.80 \$144,795.93	\$519,649.85 \$151,234.48	\$565,832.07 \$151,260.28	\$583,524.74	\$616,429.95 \$146.520.69	\$761,681.25	\$771,000.30	\$1,140,000.00	Grandstand
BEER GARDENS	\$0.00	\$0.00	\$0.00	\$0.00	\$0.00	\$151,280.28	\$144,061.95 \$0.00	\$0.00	\$153,388.28 \$0.00	\$158,384.53	\$191,000.00	Other Entertainment
CONCESSIONAIRES	\$6,786.83	\$11,600.00	\$7,596.32	\$8,822.57	\$9,227.46	\$9,125.10	\$7,881.13	\$7,416,91	\$8,427.13	\$8,329.65	\$8,600.00	Concessionaires
4-H EXPENSES	\$69,919.27	\$76,574.13	\$82,768.57	\$81,413.87	\$83,133.71	\$83,473.70	\$92,349.26	\$92,507,07	\$95.576.28	\$97,463.74	\$100,000.00	4-H
FFA EXPENSES	\$42,802.54	\$44,737.75	\$56,737.78	\$65,098.15	\$68,659.62	\$75,016.45	\$72,835.73	\$73,945.38	\$76,575.21	\$89,810,28	\$95,000.00	FFA
BEEF .	\$25,794.48	\$20,575.95	\$24,483.72	\$18,063.55	\$21,436.29	\$21,819.41	\$27,578.13	\$30,908.40	\$18,142.54	\$20,125.21	\$22,000.00	Beef
DAIRY	\$10,006.11	\$9,394.35	\$8,176.79	\$10,656.24	\$11,876.06	\$11,217.72	\$8,142.02	\$8,348.40	\$8,663.47	\$7,098.34	\$8,600.00	Dalry
HORSES	\$47,382.77	\$42,766.53	\$47,732.15	\$42,704.42	\$49,716.28	\$51,988.60	\$61,866.86	\$58,638.87	\$64,907.46	\$60,922.90	\$65,000.00	Horses
SHEEP & WOOL	\$16,159.68	\$18,395.64	\$17,825.36	\$17,009.86	\$18,415.16	\$17,015.27	\$16,552.96	\$12,304.25	\$14,422.02	\$15,163.02	\$15,100.00	Sheep and Wool
HOGS GOATS/LLAMAS	\$4,621.14 \$2,451.39	\$6,199.93 \$5,330.71	\$5,473.39	\$4,459.56	\$7,749.16	\$7,257.20	\$13,689.01	\$9,221.15	\$11,393.86	\$12,186.25	\$14,100.00	Hogs
RABBITS	\$999.93	\$2,047.89	\$3,751.88 \$6,582,15	\$2,736.87 \$4,915.46	\$3,836.01 \$5.830.05	\$3,298.98 \$5,847.77	\$4,456,13	\$2,947.66	\$2,852.33	\$3,772.67	\$4,000.00	Goats/Llamas
POULTRY	\$3,935.48	\$4,246.02	\$5,272.99	\$4,394.15	\$4,285.63	\$4,200.04	\$5,230.78 \$4,395.98	\$5,841.84 \$3,692.53	\$5,269.89 \$3,953.20	\$5,818.35 \$4,223.53	\$6,000.00	Rabbits
ARTS & CRAFTS	\$4,454.14	\$3,895,29	\$4,355.39	\$4,324.03	\$4,857.95	\$3,368.59	\$3,133.04	\$3,333.57	\$3,329.80	\$3,025.06	\$4,500.00 \$4,000.00	Poultry Arts and Crafts
DOMESTIC ARTS	\$10,925.18	\$12,930.79	\$11,927.03	\$11,768.05	\$12,217.11	\$12,106.37	\$11,028.84	\$10,919.91	\$11,262,88	\$11,760.63	\$13,000.00	Domestic Arts
EDUCATION	\$4,315.72	\$4,111.53	\$4,874.72	\$4,790.01	\$5,883.70	\$6,096.94	\$5,705.85	\$5,984.93	\$6,299.22	\$7,111.77	\$8,100.00	Education
PHOTOGRAPHY	\$2,145.74	\$2,299.54	\$2,250.25	\$2,218.46	\$1,536.28	\$1,576.49	\$1,522.72	\$1,294.02	\$1,667.43	\$1,790.67	\$2,300.00	Photography
WRITING	\$1,594.08	\$1,579.69	\$1,765.75	\$2,004.40	\$1,717.07	\$1,749.67	\$1,888.28	\$1,743.57	\$1,892.93	\$1,370.90	\$2,000.00	Writing
AG PRODUCTS	\$2,365.18	^ \$2,713.59	\$2,851.38	\$2,065.84	\$3,047.77	\$2,482.39	\$2,156.77	\$2,123.85	\$1,912.91	\$1,519.80	\$2,500.00	Ag Products
GATES	\$32,935.25	\$31,942.84	\$38,990.47	\$32,353.60	\$26,236.70	\$28,065.78	\$28,616.22	\$26,964.55	\$36,189.87	\$34,836.26	\$37,000.00	Gates
ARENA/HOTEL TAX												Hotel Tax
BND: PAVING			 -			·						
BND: COMM. II												
BND: CULT EXHIBIT										· · · · · · · · · · · · · · · · · · ·	·	
Bond Payment	\$356,866.12	\$357,221.06	\$350,921.40	\$341,528.21	\$336,435.47	\$325.922.58	\$314,584.96	\$71,523.65	\$293,861.53	\$284,540.62	\$277,610.00	Bond Payment
BANK OF ND/Payment						.,,,,,,,,,,,,,,,,,,,,,,,,,,,,,,,,,,,,,,		4	4200,00 1.00	9201,010.02	ψε, 11 ₁ 0 10.00	Done Layment
NSF'S											····	•
											<u> </u>	
TOTAL EXPENSES	\$2,794,432.97	\$2,999,225.30	\$2,883,766.90	\$2,714,889.02	\$3,098,148.12	\$3,047,789.37	\$3,190,198.70	\$2,982,580.80	\$3,694,827,08	\$3,576,068.08	\$4,354,076.23	Total Expenses

FAIR EXPENSE COMPARISONS AND BUDGET

FAIR EXPENSE COMPARISONS AND BUDGET | The control of the \$50.175.50 \$423.500.00 \$413.475.00 \$401.784.50

According to the control of the cont

8

ARENA REVENUE COMPARISONS AND BUDGET

											BUDGET
RECEIPTS	1995	1996	1997	1998	1999	2000	2001_	2002	2003	2004	2005 RECEIPTS
Cesh Forward											Cash Forward
Facility Fee	\$25,485.88	\$26,975.50	\$25,844.89	\$25,460.00	\$23,466.50	\$20,314.75	\$30,246.75	\$18.841.50	\$15,058.50	\$12,583.25	\$11,750.00 Facility Fee
City/maintenance	\$80,000.00	\$80,000.00	\$80,000.00	\$80,000.00	\$80,000.00	\$0.00	\$0.00	\$0.00	\$0.00	\$0.00	\$0.00 City/maintenance
Ice Contracts	\$44,929.49	\$49,039.80	\$50,810.36	\$37,660.06	\$25,651.05	\$35,256.08	\$52,017,33	\$122,850.00	\$94,102,97	\$105,900.00	\$105,900.00 Ice Contracts
Open Skating	\$11,656.35	\$9,151.53	\$11,358.78	\$10,010.54	\$5,876.73	\$7,237.27	\$3,315.80	\$744.00	\$563.68	\$931.55	\$900.00 Open Skating
Building Rental	\$132,606.65	\$117,241.32	\$149,144.56	\$141,449.26	\$118,934,25	\$82,199.85	\$91,759.80	\$102,022,41	\$144,705.31	\$115,041,64	\$85,000.00 Building Rental
Hockey Boosters	\$71,985.00	\$69,258.75	\$70,840.00	\$79,737.00	\$44,512.50	\$35,635,00	\$9,222.50	\$0.00	\$0.00	\$0.00	\$0.00 Hockey Boosters
Concessions	\$26,650.77	\$30,779.77	\$28,939.94	\$23,830.55	\$18,896.75	\$12,258.00	\$12,605.15	\$10.319.23	\$9,211,43	\$13,151.63	\$15,000,00 Concessions
Minot Hawks	\$0.00	\$0.00	\$0.00	\$0.00	\$0.00	\$0.00	\$0.00	\$0.00	\$0.00	\$0.00	\$0.00 Minot Hawks
M.C.F.S.C.	\$40,689.84	\$93,452.62	\$90,355.00	\$90,305.00	\$67,845.00	\$61,786.25	\$10,167.50	\$0.00	\$0.00	\$0.00	\$0.00 M.C.F.S.C.
Leacona	\$53,247.98	\$0.00	\$0.00	\$0.00	\$0.00	\$0.00	\$0.00	\$0.00	\$0.00	\$0.00	\$0.00 Lessons
Ice Show	\$18,708.50	\$35.00	\$0.00	\$0.00	\$0.00	\$0.00	\$0.00	\$0.00	\$0.00	\$0.00	\$0.00 Ice Show
Minot REC	. \$0.00	\$0.00	\$0.00	\$0.00	\$0.00	\$0.00	\$0.00	\$0.00	\$0.00	\$0.00	\$0.00 Minot REC
High School	\$18,135.00	\$15,093.74	\$22,045.00	\$21,187.50	\$15,750.00	\$12,740.00	\$20,432.50	\$0.00	\$0.00	\$0.00	\$0.00 High School
Refunda	\$0.00	\$0.00	\$0.00	\$0.00	\$0.00	\$0.00	\$0.00	\$0.00	\$0.00	\$0.00	\$0.00 Refunds
Maintenance Savings	\$0.00	\$0.00	\$0.00	\$0.00	\$0.00	\$2,240.00	\$0.00	\$0.00	\$0.00	\$0.00	\$0.00 Maintenance Savings
Miscellaneous	\$0.00	\$2,567.00	\$994.51	\$4,373.70	\$4,511.57	\$2,607.33	\$8,855.48	\$13,971.28	\$1,957.26	\$1,025.64	\$1,000,00 Miscellaneous
Sponsorship _	\$10,516.34	\$4,375.00	\$3,500.00	\$4,000.00	\$4,000.00	\$8,000.00	\$2,000.00	\$2,000.00	\$0.00	\$0.00	\$0.00 Sponsorship
ice User Surchange	\$11,000.00	\$14,000.00	\$14,000.00	\$14,000.00	\$8,000.00	\$9,000.00	\$8,000.00	\$6,900.00	\$4,406.00	\$4,400.00	\$4,300,00 ice User Surcharge
State Fals/maintenance	\$0.00	\$0.00	\$0.00	\$0.00	\$0.00	\$57,565.79	\$95,320.80	\$99,680.96	\$100,964.98	\$116,240.04	\$100,000.00 State Fair/maintenance
		,								* 1,1 3,3 1 3,1 1	4.00)0000000000000000000000000000000000
TOTAL RECEIPTS	\$545,611.8D	\$511,970.03	\$547,833.04	\$532,013.61	\$417,444.35	\$346,840.32	\$343,943.61	\$377,329,38	\$370,970,13	\$369,253,75	\$323,850.00 TOTAL RECEIPTS
Reserve Cash	\$80,700.00	\$68,767.06	\$4,315.00	\$80,000.00	\$85,400.00	\$40,000.00	\$60,500.00	\$65,500.00	\$80,000.00	\$108,929.75	\$43,350.00 Reserve Cash
Draw											Draw
TOTAL	\$626,311.80	\$580,737,09	\$552,148,04	\$612,013.61	\$502,844,35	\$386,840.32	\$404,443,61	\$442,829.38	\$450,970,13	\$478,183.50	\$367.200.00 TOTAL
											3377,1000,000

	ARENA EXPENSE COMPARISONS AND BUDGET										
EXPENSES	1995	1996	1997	1998	4000	2000	4001				BUDGET
E/G E/IGES	1999	(330	1997	1990	1999	2000	2001	2002	2003	2004	2005 EXPENSES
Maintenance account	\$11,988.75	\$15,462,50	\$14,795.00	\$14,302,50	\$9,657.50	\$8,631,25	\$5,685.00	\$6,980.00	\$5,340.00	\$6,050.00	\$6,000.00 Maintenance account
Interest/Principle	\$0.00	\$0.00	\$0.00	\$0.00	\$0.00	\$0.00	\$0.00	\$0.00	\$0.00	\$0.00	\$0.00 Interest/Principle
Salaries	\$175,253.95	\$174,097.97	\$175,554.92	\$167,704,23		\$143,952.64	\$147,494.64	\$116,699,78	\$118,442.78	\$128,857.74	\$136,500.00 Salaries
Bd mtg/fraining	\$183.00	\$2,562.01	\$94.00	\$0.00	\$294.79	\$11.00	\$11.00	\$0.00	\$0.00	\$0.00	Bd mtg/Training
Utilities	\$149,359.31	\$132,089.59	\$130,566.57	\$133,348.50	\$134,116,47	\$128,441,24	\$104,881,74	\$66,756.47	\$47,930.08	\$67,740.82	\$94,000.00 Utilities
Rent of Equipment	\$0.00	\$0.00	\$0,00	\$0.00	\$0.00	\$0.00	\$0.00	\$0.00	\$135.63	\$0.00	\$600.00 Rent of Equipment
Postage, UPS, Freight	\$1,113.96	\$1,475.01	\$1,909.49	\$3,648.58	\$2,041.08	\$2,135,36	\$1,964.84	\$1,440.00	\$1,618.10	\$1,529.80	\$1,900.00 Postage, UPS, Freight
Repair Equipment	\$3,282.03	\$503.56	\$3,875.63	\$2,925.99	\$3,839.33	\$1,480.30	\$2,964,74	\$1,188.52	\$1,289.87	\$1,913.09	\$3,000.00 Repair Equipment
Equipment Supplies	\$7,054.74	\$5,894.13	\$5,149.97	\$6,927,68	\$5,291.86	\$1,898.29	\$939.97	\$424.21	\$214.97	\$1,892.36	\$2,500.00 Equipment Supplies
Freon	\$12,284.74	\$51,888.80	\$4,218.75	\$14,087.50	\$16,799.97	\$0.00	\$0.00	\$0.00	\$0.00	\$12,539.50	\$3,000.00 Freen
Bidg. & Grounds Majntenance	\$94,313.31	\$104,169.83	\$111,405.70	\$115,061.62	\$69,532.96	\$59,084.19	\$22,833,96	\$84,694,28	\$77,286,05	\$145,423.29	\$74,500.00 Bldg, & Grounds Maintenance
Professional Fees	\$15,042.99	\$8,237.86	\$8,679.38	\$7,964.34	\$8,279.32	\$8,093.84	\$6,481.50	\$10,846,54	\$10,197.34	\$11,945.48	\$13,000.00 Professional Fees
Insurance, Dues, T & L	\$17,511.63	\$9,774.55	\$10,760.45	\$10,209.10	\$10,689.30	\$12,285.88	\$8,044.72	\$6,165.30	\$11,327.04	\$7,608.90	\$9,000.00 Insurance, Dues, T& L
Office Supplies	\$1,502.32	\$1,620.51	\$2,949.26	\$2,792.06	\$1,637.68	\$1,188.91	\$1,411.91	\$687.08	\$626.61	\$1,083.22	\$1,500.00 Office Supplies
Printing	\$0.00	\$0.00	\$0.00	\$0.00	\$0.00	\$0.00	\$0.00	\$0.00	\$0.00	\$0.00	\$0.00 Printing
Advertising/Promotions	\$3,661.18	\$5,452.43	\$3,157,81	\$2,433.37	\$2,694.17	\$2,267.65	\$1,685.55	\$493.56	\$341.54	\$487.26	\$700.00 Advertising/Promotions
ice Show Expenses	\$14,041.68	\$0.00	\$0.00	\$0.00	\$0.00	\$0.00	\$0.00	\$0.00	\$0.00	\$0.00	\$0.00 Ice Show Expenses
Miscellaneous Supplies	\$204.00	\$0.00	\$0.00	\$0.00	\$0.00	\$0.00	\$0.00	\$0.00	\$0.00	\$0.00	\$0.00 Miscellaneous Supplies
Miscellaneous Expenses	\$0.00	\$0.00	\$0.00	\$0.00	\$25,000.00	\$5,000.00	\$0.00	\$0.00	\$0.00	\$297.50	\$300.00 Miscellaneous Expenses
Promotions	\$0.00	\$0.00	\$0.00	\$0.00	\$0.00	\$0.00	\$0.00	\$0.00	\$0.00	\$0.00	\$0.00 Promotions
Fuel & Oil	\$2,375.90	\$3,003.98	. \$3,108.06	. \$2,773.91	\$3,159.90	\$4,352.79	\$3,440.13	\$2,358.41	\$1,659.55	\$2.617.57	\$3,400.00 Fuel & Oil
Refunde	\$0.00	\$0,00	\$0.00	\$0.00	\$0.00	\$0.00	\$0.00	\$0.00	\$0.00	\$0.00	\$0.00 Refunds
New Equipment	\$48,406.03	\$8,764.00	\$3,363.61	\$0.00	\$0.00	\$0.00	\$0.00	\$0.00	\$0.00	\$4,603.00	\$8,000.00 New Equipment
Capital Improvement	\$18,710.08	\$3,858.00	\$0.00	\$7,000.00	\$7,000.00	\$7,000.00	\$7,000.00	\$7,000.00	\$7,000.00	\$7,000.00	\$7,000.00 Capital Improvement
Telephone	\$1,229.51	\$856.66	\$912.56	\$1,227.28	\$1,190.89	\$1,018.50	\$1,234.67	\$629.30	\$920.57	\$2,097.73	\$2,300.00 Telephone
Dues & Memberships	\$0.00	\$0.00	\$0.00	\$0.00	\$0.00	\$0.00	\$0.00	\$0.00 ^	\$0.00	\$0.00	\$0.00 Dues & Memberships
Tax & Licenses	\$0.00	\$0.00	\$0,00	\$0,00	\$0.00	\$0.00	\$0.00	\$0.00	\$0.00	\$0.00	\$0.00 Tax & Licenses
Rink Supplies	\$0.00	\$0,00	\$0.00	\$0.00	\$0.00	\$0.00	\$0.00	\$0.00	\$0.00	\$0.00	\$0.00 Rink Supplies
NSF:	\$0.00	\$0.00	\$0.00	\$0,00	\$0.00	\$0.00	\$0.00	\$0.00	\$0.00	\$0.00	\$0.00 NSF's
Parking Lot/Ent Fund	\$0.00	\$0.00	\$0.00	\$0.D0	\$0.00	\$0.00	\$0.00	\$0.00	\$0.00	\$0.00	\$0.00 Parking Lot/Ent Fund
Savings	\$20,000.00	\$0.00	\$11,515.00	\$30,000.00	\$0.00	\$0.00	\$0.00	\$0.00	\$0.00	\$0.00	\$0.00 Savings
TOTAL EXPENSES	\$597,499,11	\$529,709.39	\$492,016,16	\$522,406.66	\$462,927.38	\$386,841.84	\$316,054,37	\$306,361.45	\$284,330 <u>.13</u>	\$403,687.26	\$367,200.00 TOTAL EXPENSES

The control of the	
RECEPS CONTROL OF THE	HADDEN TO STAND THE PROPERTY OF THE PROPERTY O

YEAR	PROJECT	STATE FUNDS	LOCAL FUNDS	FAIR FUNDS
1969	4-H & FFA BARN 1/4 Mile Race Track	\$25,000	\$20,000	
1971	Horse Barn		\$16,000	\$39,000
. 1975	Caretakers House All Seasons Arena	\$500,000	\$1,700,000	\$27,000
1976	FFA Building Horse Barn & Stalls Paving & Lighting Interest	\$250,000 \$200,000	\$94,000	\$200,000 \$28,713
1977	New Shop Kiddies Barn Interest		\$8,000	\$11,000 \$29,423
1978	Warehouse Expo Barn & Stalls & Wash Trailer Park Sewer/Water/Electric System 3/8 Mile Race Track Security Fencing Toilets Interest	\$500,000 \$40,000 \$60,000	\$1,700 \$30,000	\$3,000 \$25,000 \$75,000 \$27,000 \$23,779
1979	Grandstand Seats Jaycees Building New Sidewalks Interest		\$60,000	\$35,000 \$8,000 \$16,658
1980	Avenue of Flags Crops & Gardens Bldg Parking Lot - Land Interest		\$2,500	\$2,500 \$70,000 \$95,000 \$13,976

MAJOR CAPITAL IMPROVEMENTS

Source of Revenue

(also includes State and Local support of facilities)

<u>YEAR</u>	PROJECT	STATE FUNDS	LOCAL FUNDS	FAIR FUNDS
1981	Fencing Paving Around Barns Front Sign Sewer & Water Drains on Ind. Mid Parking Barriers & Signs Expanding Outdoor Horse Arena Interest	way		\$5,913 \$60,170 \$5,980 \$4,125 \$3,160 \$1,000 \$12,524
1982	Expanding Outdoor Horse Arena Landscape Machinery Area South New Aluminum Seats for Grandsta New Stalls for Goats & Sheep New Parking Lot Sign Fencing East Lot New Stage 1st Phase of Electrical Renovation Steel Post & Chain Fences Around Concrete Benches Beer Garden Addition Electrical Service for Oil Show Construction Parking Lot N of Ground Stage Pave Shuttle Bus Route Interest	\$110,600 Grounds	\$650 \$6,500	\$1,000 \$3,000 \$40,000 \$7,500 \$6,250 \$4,000 \$49,000 \$6,440 \$10,038 \$8,868 \$1,400 \$7,300 \$48,658 \$2,004 \$11,847
1983	Stage Cover Electrical Comfort Station Signage Sheriff's Office Landscaping Livestock Pens Interest	\$39,400	\$ 7,800	\$15,800 \$38,614 \$73,022 \$5,652 \$1,029 \$1,094 \$3,815 \$10,007
1984	Parking Lot Landscaping Trees & Shrubs Signage Grandstand Gates & Entries Ticket Office Addition			\$23,852 \$1,999 \$6,565 \$2,710 \$4,194

MAJOR CAPITAL IMPROVEMENTS Source of Revenue

(also includes State and Local support of facilities)

YEAR	PROJECT	STATE FUNDS	LOCAL FUNDS	FAIR FUNDS
1984 (c	ont)			•
100-1 (0	Pave Front of Grandstand			\$8,800
	Curbs			\$2,970
	In-field Transformer			\$2,700
	Spotlight Stand			\$750
	Commercial Building II			\$473,324
	Comfort Station Architect			\$960
	Landscaping at Stage II, Remove	Road		\$6,877
	Interest			\$18,601
1985	All Seasons Arena Companion Str			
	& Office under contract with in		¢1 406 410	\$433,658
	payments pledged as of 1/8/85)	\$1,486,418	\$433,636 \$590
	Landscape around Pond			\$5,325
	Paving Front Grandstand Remodel Picnic Area			\$4,459
	Remodel Fichic Area		•	Ψτ,του ΄
1986	Signage			\$ 764
	Trees			\$1,080
	Waterline			\$8,678
	Beer Gardens			\$263,633
	Interest	•	\$25,950	\$44,338
	Paving West Arena		\$45,000	\$22,961
	Sewer Improvement	•	\$166,181	\$1,908
	Paving			\$13,775
	Beer Gardens Heating			\$24,611
	Beer Gardens Fencing			\$1,142
	Concessions Area Arena II		\$21,210	A
	Land			\$70,000
	Arches			\$6,733
	East Parking Lot Paving			\$420
	Trees		***	\$320
	Interest	•	\$88,234	\$70,423
1987	Arches		\$35,000	\$23,673
	Paving by Arch		\$9,845	\$8,600
	Dairy Barn Lighting	•		\$1,041
	Morton Shop			\$9,357
	Stage III			\$4,800
	Interest		\$78,152	\$120,339

YEAR	PROJECT	STATE FUNDS	LOCAL FUNDS	FAIR FUNDS
1988	Cultural Concessions Area Cultural Building		\$8,057	
	Theater/Conference Room/ Kitchen/Equipment/Restrooms		\$1,594,660	\$1,377,706
	Parking Lot Gym Dandy's Center	\$70,000		\$330,000
	Dressing Room	Ψ7 0,000		\$7,920
	Backstage Bathroom			\$1,884
	Free Stage			\$1,000
	Defaulted Pledges		(\$357,000)	\$357,000
	Pedestrian Control			\$3,937
	Restaurant I		\$60 ,119	
	Honeywell Air Cleaners			\$1,825
	Interest		\$65,595	\$86,831
1989	Carnival Bathroom			\$14,605
1000	Commercial III/Sidewalk			\$8,424
	Gate Change/Shuttle Route			\$10,055
	Dressing Rooms			\$2,701
	Pepsi Gate		\$15,000	\$1,569
	Restaurant II		\$106,045	·
	Visibility Barrier Fence			\$ 3,135
	State Appropriation	\$201,027		(\$201,027)
د	Interest		\$73,975	\$71,547
1990	Camping		•	\$5,176
	Comm II/Heating & Air			\$139,559
	Comm II Restaurant		\$86,706	•
	Horse Barn			\$3,000
	Beer Gardens/Concrete			\$44 3
	Shuttle Route			\$1,849
	Coffee Room	· ·		\$495
	State Appropriation	\$210,000		(\$210,000)
	Interest		\$72,821	\$247,093

YEAR	PROJECT	STATE FUNDS	LOCAL FUNDS	FAIR FUNDS
1991	Camping/Elec/Sewer Comm II/Heat, Air, Lights Horse Barn II/Liner Cultural Bldg/Arbitration Ticket Booths Ticket Office/Electric Handicap Access/Grandstand Land Surface Drainage/Culverts Arena I Retrofit Interest		\$7,200 \$370,000	\$10,000 \$5,727 \$1,312 \$13,834 \$3,179 \$545 \$3,597 \$5,000 \$1,400
1992	Expo Barn Concrete Fence Ticket Booths State Appropriations Interest	\$210,000	\$27,339	\$6,293 \$3,810 (\$210,000) \$261,620
1993	Horse Barn Concrete City/Arena Maintenance Repairs State Appropriations Interest	\$210,000	\$74,116 \$30,000	(\$210,000) \$239,414
1994	West Lot Barn Moving Grandstand Restrooms County/Building & Grounds Repair City/Arena Maintenance Repairs Interest		\$225,645 \$119,350 \$57,524 \$80,000	\$27,626 \$40,407 \$303,850
1995	West Lot Moving Reader Board Sign East Lot City/Arena Maintenance Repairs County/Building & Grounds Repair State Appropriations Interest/Debt Service	\$30,000 \$210,000	\$20,000 \$80,000 \$67,818	\$19,550 \$7,350 \$91,261 (\$210,000) \$186,333

YEAR	PROJECT	STATE FUNDS	LOCAL FUNDS	FAIR FUNDS
1996	Midway Transformer		-	\$1,000
	Midway Parking			\$24,709
	Stage Roof			\$119,233
	Street Lights			\$5,500
	City/Arena Maintenance Repairs		\$80,000	
,	County/Building & Grounds Repair		\$69,849	
	Interest			\$179,319
;	Flickertail Concrete			\$4,358
	Game and Fish		\$103,000	
•	Pond Fountain			\$2,324
,	Sprinkler System			\$3,828
	City/Arena Maintenance Repairs		\$80,000	
	County/Building & Grounds Repair		\$68,870	
_	State Appropriations	\$210,000		(\$210,000)
	Interest			\$171,886
1998	Flat Track - Drag Strip		\$290,344	
	County/Building & Grounds Repair		\$85,678	
	City/Arena Maintenance Repair		\$80,000	•
	Arena I Restrooms			\$70,000
	Pond Fountain			\$674
	Grounds Keeper's Garage			\$11,008
	Grounds Keeper's House			\$5,230
	Interest	•	** . * **	\$165,602
•	Expansion		\$241,881	\$4,664
1999	New Asphalt			\$112,049
	Fence Relocation North of Fair			\$7,782
	North Road Relocation		\$50,000	\$12,500
	Pavilion Project		•	\$829
	Electrical for Machinery Row			\$15,487
	West Lot Camping Improvements			\$11,781
	East Lot Fence Remove/Replace			\$410
	Industrial Lot Gravel		\$51,000	.
	Gate Repair/Install Barrier		***	\$835
	City/Arena Maintenance		\$80,000	
	County		\$91,605	
	City/Magic Place	# 040 000	\$6,916,560	/#040 000°
	State Appropriations	\$210,000		(\$210,000) \$450,484
	Interest			\$156,184

YEAR	PROJECT	STATE FUNDS	LOCAL FUNDS	FAIR FUNDS
2000	City/Magic Place/Renovation		\$1,445,519 \$57,566	
	City Kiddia ham releastion/perking		φ57,500	\$16,683
	Kiddie barn relocation/parking Porter land	-		\$6,000
	Porter land fencing			\$2,324
	State Fair Park			\$33,090
	West lot camping	•		\$9,119
	County		\$95,328	. ,
	Interest			\$148,137
2001	Carnival lot relocation			\$93,892
	Super Cross Track		\$30,000	
	Super Cross Fence		\$15,000	
	Super Cross Water Point		\$6,000	
	State Appropriations	\$210,000	•	(\$210,000)
	City		\$95,320	
	County		\$180,140	
	Interest	,	•	\$138,066
2002	Asphalt			\$32,210
	Camping Electrical East Lot	•	\$15,030	
	Camping Electrical West Lot		\$10,104	
	Office Cupboards		***	\$1,942
	City		\$99,681	
	County		\$190,367	# 405.000
	Interest	•		\$135,639
2003	Air Conditioned Jaycees		,	\$7,322
	Air Conditioned Commercial I			\$29,268
	City		\$100,965	•
	County		\$195,615	
	East Lot Electrical Upgrade			\$9,271
	Gate Arches			\$32,498
,	Midway Restrooms			\$154,621
	Office Cupboards and Desks	****		\$3,519
	State Appropriations	\$210,000		(\$210,000)
	Street Light (sand box)			\$1,284
_	Interest		•	\$83,597

The ND State Fair was authorized by the 1965 State Legislature with the 1st Fair held July 17-23 of 1966.

YEAR	PROJECT	STATE FUNDS	LOCAL FUNDS	FAIR FUNDS
2004	Arena Hallway Flooring City County		\$116,2 4 0 \$203,393	\$59,249
	Independent Midway Renovation Office Cupboards and Desks Street Light			\$31,412 \$2,176 \$2,408
	West Lot Electrical Upgrade Interest			\$6,200 \$79,541
1966	Misc. Items Listed			\$835,291

TOTAL = \$3,706,027 \$17,933,165 \$8,276,859

MAJOR IMPROVEMENTS: Non-specified improvements include the purchase of props, tables, chairs, display curtains, stock panels, tractors, vehicles, and other equipment, the remodeling of the plumbing of 3 bathrooms in the Arts & Crafts Building, the remodeling of the grandstand ticket office, the addition of a mens toilet in the Arts & Crafts Building, \$8,000 worth of hand dryers, new staging, sodding of boulevards, replanting of grass, remodeling of the beer gardens and 4-H building, ticket booths, installation of new gates, fences, dividers, the demolition of two horse barns, the old hog and sheep barn, two race barns, an old log barn, two houses and the old office. The construction of a show mobile stage, a new underground drainage system, dredging of the pond, construction of a horse arena, cattle tie outs, new parking lot roadway and lights, aluminum benches, aluminum picnic tables, more portable bleachers, reroofing of dairy barn, painting of domestic arts building, beef barn & dairy barn, new soffits on horse barn, miscellaneous fencing, remodeling pub's bar, diaper stations, painting grandstand, in all over \$835,291 worth of additional significant changes and improvements.

Footnote: A small portion of the interest credited to the support of Fair funding from 1976-1984 could possibly be credited to local funds.

Also the interest is included each year, because the total of the project was entered when it was built.

^{***}Major improvements do not include general routine maintenance repairs, the purchase of consumable supplies, or replacement of equipment

MONEY PAID TO STATE GOVERNMENT BY AND BECAUSE OF STATE FAIR

2004 ESTIMATE REVENUE TO STATE GOVERNMENT FOR 12 MONTHS \$1,300,000

Sales taxes collected by state tax department

Taxes paid by North Dakota businesses on sales made during State Fair Estimated to be more than three times that of out of staters

State income taxes paid on income earned at the Fair

Wages, salaries, professionals and businesses

Wholesale cigarette license and taxes

Gaming license as required by state law

Carnival gaming fees paid by Murphy Brothers

State Worker's Compensation paid by Fair

State Worker's Compensation paid by others because of Fair business

Taxes on beer paid to state by wholesalers

Use tax

State Beer License

County Beer License

Fees to Brand Inspector

Electrical, plumbing and health inspections

Food stands Licenses

Gaming taxes

Unemployment Insurance

Trucking permits

Sales taxes because of tourism to and through North Dakota

Gas taxes, etc. (Minot est. \$26M impact from Fair and other events hosted by the State Fair)

State income taxes paid by those providing services to Fair businesses

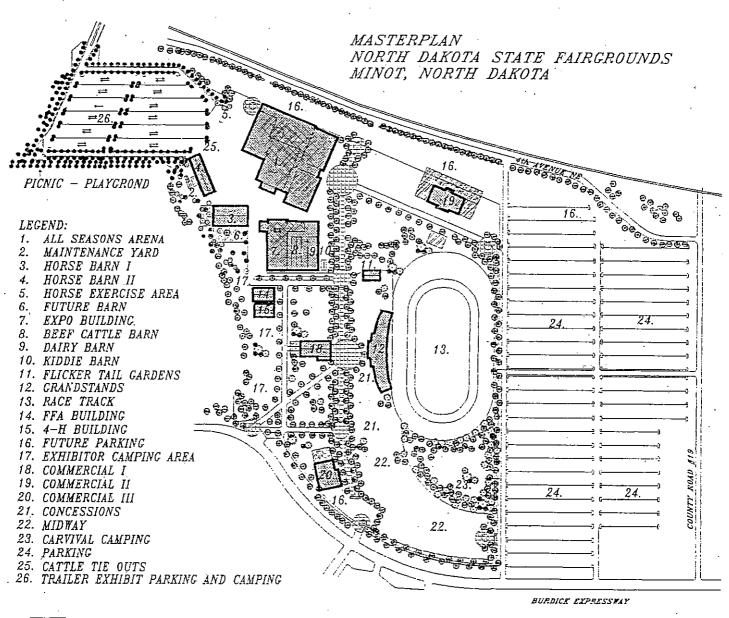
GOALS OF STATE FAIR / SERVICES PROVIDED

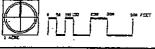
Agency mission and goals-

To provide opportunities for involvement, to provide incentive for 4-H, FFA & others to advance and learn by doing, to be the showcase of North Dakota, to present challenges and rewards, to promote North Dakota to utilize our assets to an economic advantage, to cooperate in a year round promotion of 4-H, FFA, agriculture and industrial enhancements, to generate revenues used to benefit State Fair participants. Fair continues to provide a setting of positive enrichments for families.

Services provided-

- 1. Provide year round incentives for our young leaders of tomorrow 4-H'ers, FFA'ers, school children and young open class exhibitors.
- 2. To provide something for everyone (in terms of interest and involvement).
- 3. To be the showplace of North Dakota and promote our traditions, our quality of life, and our future.
- 4. The State Fair shall present challenges and rewards and shall select and recognize our best.
- 5. To provide entertainment that will attract viewers for our exhibitors (family orientated entertainment).
- 6. To promote our state.
- 7. To utilize our facilities for an economic advantage.

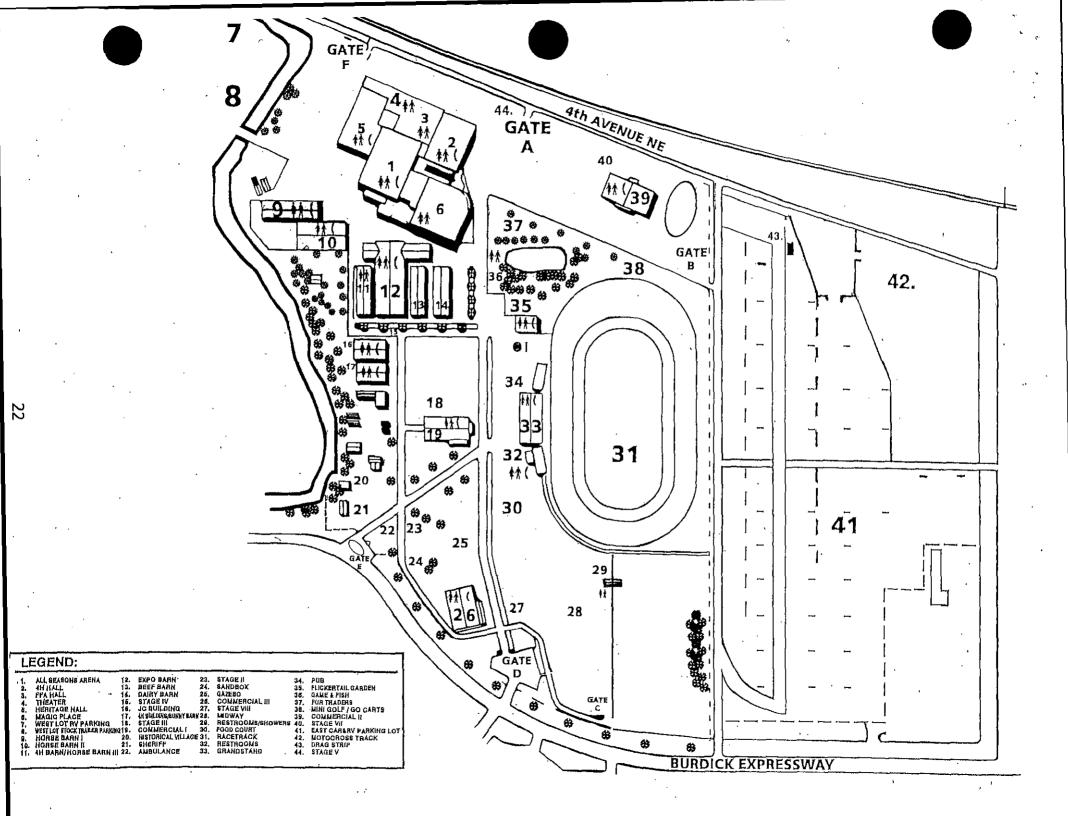




PROPOSED SOLUTION

FINAL ILLUSTRATION PLAN KOST-KI

I-1



NORTH DAKOTA STATE FAIR

BUDGET REQUEST & SPECIAL NEEDS

PREPARED BY JERRY IVERSON MANAGER

January 2005

TABLE OF CONTENTS

BUDGET REQUEST & SPECIAL NEEDS

A.	OVERVIEW/BUDGET OVERVIEW	1
В.	2005-2007 BUDGET REQUEST	1
C.	2004 BUDGET GRAPH	2
D.	PREMIUM/AWARDS	3
	 AWARDS PAID - DEPARTMENT - YEAR ENTRY COMPARISON - DEPARTMENT - YEAR 4H & FFA ENTRIES BY COUNTY (2003) EXHIBITS CHART 	4 5 6 7
E.	CAPITAL IMPROVEMENT LOAN ASSISTANCE	8-9
F.	ASPHALT REPAIR	9
G.	GRANDSTAND	9
H.	NATURAL RESOURCE CENTER	10
I.	MAJOR CONCERNS	11
J.	SUMMARY	12

GENERAL OPERATIONS/OVERVIEW

State Fair continues to generate revenue for its day-to-day operations. As a service agency, State Fair hosts the State Championships for 4-H, FFA, and other departments with income from admissions and rents.

The North Dakota State Fair and the All Seasons Arena complex are funded through user fees except for State appropriations for:

- 1. Awards/premiums for competitive exhibitors
- 2. The assistance on loan for capital improvement (\$210,000/biennium)
- 3. Specially approved state capital improvement projects paid by the State of North Dakota

A.	1981 - \$150,000	Electrical project
В.	1978 - \$100,000	Sewer/electrical project
	\$500,000	Expo Barn
C.	. 1976 - \$250,000	FFA Building
	\$500,000	All Season's Arena
D.	1969 - \$25,000	Barn

State Fair and the All Seasons Arena have a combined budget of about \$8 million for the biennium.

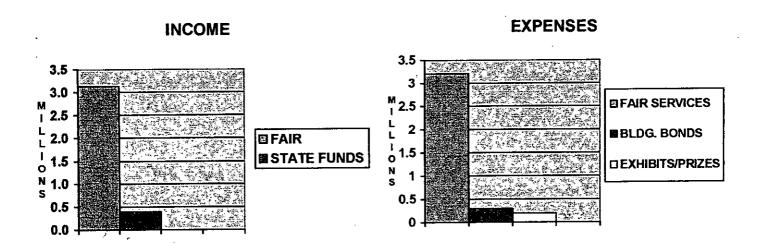
STATE FAIR GENERAL FUND BUDGET REQUEST

ITEM	LAST	THIS	STATE FAIR
	BIENNIUM	BIENNIUM	NEEDS
Premiums Capital Improvement	\$352,924	\$371,750	\$425,000
Loan Assistance	\$210,000	\$210,000	\$210,000
Asphalt Repair		-5th year request-	\$420,000
Grandstand		-Requested for 18 years-	\$6,750,000
Natural Resource Center		-Requested for 12 years-	\$565,000

IMMEDIATE GOAL

- 1. Secure premium and capital improvement bond assistance.
- 2. To repair the Fair's asphalt surface.
- 3. To keep the Fair's Grandstand and Natural Resource Center on the list of the State's projects for when or if dollars are available.

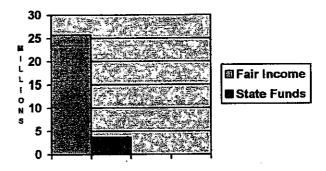
2004 STATE FAIR \$3M INCOME



State Funds can only be used as designated for prizes and payments on our building loans. All other expenses are funded through user fees. Over \$1.1 M are generated annually by state and local governments because of State Fair and other events hosted by State Fair.

1965-2004
Summary
\$29.3M
Fair's income: net revenues &
\$25.7M donated by individuals,
City of Minot, the County of Ward,
and Support Organizations
including work in progress.

BUILDING & GROUNDS IMPROVEMENTS



State Fair was founded in 1965

STATE FAIR BUDGET REQUEST FOR 2005-2007 BIENNIUM

1. Premium/Award Request - \$425,000

- A. State Fair cannot spend these dollars on any other project or program.
- B. With 46,098 entries at State Fair we have a track record that shows that we can expect an annual increase when awards are not reduced.
- C. The selection of State champions and the paying of awards at State Fair is an integral part of the 4-H and FFA programs. State Fair serves as a motivator for excellence. The money expended on state winners need not be apologized for; it's only fitting that the leaders of today and tomorrow who show at the State Fair be recognized. They shall provide the continuing tax base for the special needs of others.

D. Awards Overview-

The State's premium/awards appropriation in 1976 was \$5/entry and is to date, with our increase in entries, \$4.04/entry.

Unfortunately, inflation has taken over 50% of the value of the \$5/entry average appropriation away from the exhibitors as the cost of production and travel expenses have continued to grow.

State Fair's request for an awards appropriation is for the benefit of all exhibitors and NOT for the operational budget of State Fair.

The increase in awards appropriations was greatly appreciated. State Fair asks that favorable consideration be given to our request for more prize money. Better prizes have increased our annual entry numbers by 12,220 since 1996; the number of students participating has indeed been a great return on our State's investment.

PREMIUMS

	1988	1989	1990	1991	1992	1993	1994	1995	1996	1997	1998	1999	2000	2001	2002	2003	2004
Ag Products	\$1,213.00	\$1,207.77	\$1,174.80	\$1,342.57	\$1,401.17	\$966.77	\$1,144.80	\$1,143.01	\$1,098,89	\$1,096.04	\$1,071.09	\$941.47	\$968,19	\$1,027,06	\$817.06	\$940.28	\$699.87
Arts and Crafts	\$1,468.50	\$1,566.74	\$1,804.65	\$1,413.54	\$1,855.17	\$1,506.65	\$1,448.82	\$1,439.79	\$1,398.48	\$1,782.75	\$1,873.68	\$1,914.46	\$1,134.69	\$1,559.04	\$1,557.06	\$1,802.20	\$1,779.22
Beef	\$21,536.06	\$19,127.77	\$17,479.12	\$18,631.23	\$20,384.76	\$14,797.07	. \$15,883.72	\$14,209.38	\$10,135.56	\$11,114.75	\$10,407.94	\$11,100.68	\$12,825.64	\$14,016.87	\$15,032.56	\$11,767.30	\$11,385.02
Culinary	\$1,942.60	\$1,919,00	\$1,931.00	\$1,817.35	\$1,824.11	\$1,573.45	\$1,616.07	\$1,649.70	\$1,347.46	\$1,760.60	\$1,826.47	\$2,080.81	\$1,450.90	\$1,293.01	\$1,282.00	\$1,349.09	\$1,524.96
Dairy	\$10,028.83	\$11,666.45	\$11,859.40	\$12,058.67	\$13,983.17	\$6,938.81	\$8,423.03	\$6,557.73	\$4,474.04	\$5,083.64	\$8,071.48	\$9,526.30	\$8,943.17	\$6,101.45	\$6,545.99	\$6,123.76	\$5,524.18
Education	\$2,533.94	\$2,565.06	\$2,433.19	\$2,265.69	\$2,217.52	\$1,759.96	\$1,530.62	\$2,127.10	\$2,236.48	\$3,072.69	\$2,691.50	\$2,923.83	\$2,960.62	\$3,179.24	\$3,034.92	\$3,151.22	\$3,149.20
Flowers	\$938,90	\$991.25	\$1,516.00	\$1,237.35	\$1,371.42	\$1,036.43	\$1,186.46	\$1,104.82	\$1,215.46	\$1,166.04	\$1,287.48	\$1,293.30	\$1,192.20	\$1,428.00	\$1,203.50	\$1,326.49	\$1,488.89
4-H	\$45,299.19	\$47,460.92	\$50,334.49	\$48,778.30	\$51,395,38	\$46,475.31	\$46,216.51	\$47,247.36	\$51,020.17	\$56,601.10	\$55,564.26	\$55,681.01	\$55,093.73	\$59,934.37	\$58,842.31	\$63,782.56	\$63,144,27
FFA	\$43,034.23	\$44,543.92	\$45,363.51	\$46,136.99	\$45,045.59	\$41,368.48	\$39,727.59	\$40,331.62	\$41,769,53	\$52,541.79	\$61,451.08	\$64,336.50	\$69,937.29	\$68,243.85	\$68,134.95	\$70,935.31	\$83,354.53
Goats/Llames	\$330,00	\$170.98	\$141.00	\$627.63	\$1,130.73	\$907.31	\$1,200.31	\$1,057.32	\$1,241.16	\$1,272.12	. \$1,280.12	\$1,457.20	\$1,132.96	\$1,339.85	\$1,165,83	\$1,208.71	\$1,614.82
Swine	\$2,628.69	\$1,498.44	\$1,374.00	\$31.63	\$1,648.23	\$1,974.55	\$1,989.27	\$1,486.59	\$1,698.50	\$1,624.95	\$1,911.54	\$3,188.30	\$2,346.71	\$8,375.07	\$3,811.24	\$4,929.16	\$6,328.70
Horses	\$12,247.90	\$13,061.58	\$13,737.35	\$15,177.94	\$16,288.80	\$11,156.75	\$9,620.25	\$11,414.35	\$9,521.38	\$13,006.42	\$10,258.85	\$10,733.49	\$15,176.39	\$14,497.82	\$12,823.88	\$13,650.84	\$12,206.67
- ⊳ Meat\βroducts	\$98.82	\$95,06	\$102.00	\$107.00	\$108.67	\$89.35			\$0.00	\$0.00	\$0,00	\$0.00	\$0.00	\$0.00	\$0,00	\$0,00	\$0,00
Needlework	\$2,438,25	\$2,682.44	\$2,161.00	\$2,142.36	\$2,227.46	\$1,905.01	\$1,690.45	\$1,710.59	\$1,622.97	\$2,117,10	\$2,080.66	\$1,920.32	\$1,573.90	\$1,744.01	\$1,597.58	\$1,483,82	\$1,566,50
Photography	\$671.00	\$646.53	\$791.75	\$907.51	\$834.14	\$471.94	\$608,37	\$589.56	\$666.88	\$652.72	\$558,62	\$472.30	\$514.46.	\$629,80	\$423,83	\$679.76	\$892.25
Poultry	\$1,643.00	\$1,360.87	\$1,745.88	\$1,834.28	\$1,913.08	\$1,058.99	\$1,715.13	\$1,424.57	\$1,150.49	\$677.02	\$1,309,88	\$727.30	\$843.96	\$1,277.53	\$1,465.88	\$1,510.16	\$1,244.96
Rabbits	\$237.50	\$207.15	\$326.80	\$277.13	\$301.23	\$230.19	\$354.37	\$578,00	\$642.20	\$487.64	\$529,06	\$309.54	\$439.56	\$434.47	\$385.90	\$372.99	\$422.47
Sheep & Wool	\$10,305.22	\$11,047.33	\$11,101.08	\$12,679.68	\$13,537.63	\$11,871.20	\$11,386.79	\$10,622.86	\$11,072.22	\$10,202.19	\$9,719.60	\$10,373.68	\$11,339.13	\$9,869.73	\$7,684.58	\$8,165.96	\$8,590.64
Writing	\$1,740,00	\$1,289.82	\$1,605.00	\$1,750.00	\$1,750.00	\$1,408.55	\$1,638.73	\$1,594.08	\$1,524.69	\$1,488.09	\$1,433.61	\$1,444.16	\$1,450.73	\$1,219.21	\$1,066,81	\$1,071.93	\$1,133.41
Other		\$1,066.50	\$188.32														
Ribbons/Awards*	•	*	•	*	*	*	•	*	•	*	*	•	*	*	*	*	*

\$180 335 63 \$164 175 58 \$167 170 34 \$169 216 85 \$179 218 26 \$147 496 77 \$147 381 29 \$146 288 43 \$143 836 56 \$165 747 65 \$173 326 92 \$180 424 65 \$189 324 23 \$196 170 38 \$186 875 88 \$194 251 56 \$206 046 56

5	

		٠									นี้		_																
'	1975	1976	1977	1978	1975 1976 1977 1978 1979 1980	- 1	1981	1981 1982 1983	1983	1984 1	985 1	1986 19	1987 1988	38 1989	9 1990	1991	1992	1993	1994	1995	1996	1997 1	1998 19	1999 2000	- 1	2001 20	2002 2003	2004	
Umber of Beaf	332	470	420	306	337	336	-604	201	387	434	580	374	433 3	374 418	18 407	7 37.1	4.5	368	339	408	345	336	367	208	233	325	448 3	366 3	327
Indian	376	346	5	430	454	485	430	312	408	611	597	465	717 6	597 45	457 680	679	736	533	929	584	478	482	536	472	300	408	658 4	403	5
fumber of Dalry	180	197	68	, 105	148	02	100	170	178	122	249	500	151	17 17	179 169	180	200	135	139	126	8	F	120	101	182	F	2	130	135
Infer	201	376	223	207	225	148	158	228	282	243	383	421	313 3	335 43	435 379	301	454	228	254	2	128	124	212	222	260	122	98	100	307
lumber of Swine	127	105 Pseudo	opne	107	SO	1,4	118	8	107	106	99	70	80	78	69 47	7 disease	8	26	98	8	8	20	\$	176	147	420	407 3	306 3	311
Inbles	137	119 Rabies	bea	<u>=</u>	185	114	122	120	17	108	106	118	90	90 12	123 66	5 disease	8	137	1	101	Ξ	8	8	279	166	434	422 6	627 6	617
tumber of Sheep	230	203	200	313	445	417	463	119	900	402	605	473	562 4		644 563	g 673	625	639	574	628	683	838	612	679	20,	447	340 3	340 4	403
Indee	364	476	444	475	888	634	760	786	863	728	827	658	849 6	670 77	770 677	7 844	924	947	1038	772	1115	845	679	803	947	640	485 5	508	200
tumber of Goelet Llemas			-					122	107	8	8	26	0	64	25 13	3 32	38	88	4	20	99	9	9	92	33	56	87	\$	9
inbles							,	139	122	102	120	62	0	7.0	26 21	1 82	89	108	£	152	108	112	8	5	62	8	56	9	92
dember of Poultry									33	es es	5	436	351 8	813 621	21 687	7 768	881	457	683	578	429	260	37.6	213	250	270	400	206 2	200
Enfites									33	88	158	472	364 B	B13 67	187 787	878 . 7	1881	557	713	578	450	260	378	213	259	262	367 3	317 2	201
lumber of Rabbile									4	37	5	8	6	113	B2 114	4 124	159	162	168	243	318	1149	1388	970	909	262	300	350 6	608
Zhisher									4	4	5	65	4	113	62 127	7 124	159	182	186	243	318	1149	1388	1204	708	647	649 8	871 10	1080
lumber of Horses	636	615	507	554	400	999	922	636	778	672	583	601	667 5	586 59	593 588	8 722	647	631	650	637	734	726	765	209	897	872	0 0,00	8 600	912
Philips	1241	1602	1705	1375	1224	1301	1872	2155	2603	2437	0101	1741	1821 19	1915 2137	37 2285	5 3510	3060	2805	3283	3862	3874	4030	3559	3841 6	, ,	4741 4	4080 48	4833 47	4724
kg Prodizols	286	302	518	1/2	302	363	468	442	382	315	426	386	468 3	391 33	330 390	380	306	202	380	420	533	510	356	246	260	408	217 3	362 3	326
Jomesilo Aris & Magis	4	213	263	748 84	726	200	823	863	784	842	878	735	1049 11	1153 1123	23 1077	7 1850	1064	870	857	188	977	118	785	821	727	828	683 7	736 6	120
Juniowers & Bracks									•		ш)	12	ш	12	, ,	0	-	0	0	0	0	•			٥		0		•
deedlework.	100	612	794	820	822	787	852	649	855	830	750	865	706 10	1139	39 851	1 917	828	633	989	714	584	0.20	670	613	909	600	403 5	679	680
flow gra	337	1	408	468	340	296	266	418	312	263	300	554	403 4	490 4	440 476	6 471	637	523	542	736	436	300	537	543	548	607	400	907	946
Ine Arts	223	267	308	340	312	328	329	325	344	332	200	280	304	416 46	482 475	5 514	563	556	548	225	51	405	450	999	377	320		344 8	355
hologniphy	220	269	263	322	330	60	297	336	350	4	425	402	468 7	725 0	011 575	5 555	517	354	357	322	420	407	472	483	433	306	438 4	449	633
dumber of FFA	913	1292	1210	1728	1846	5253	717	6529	6308	8479	6352	6829	8731 97	9737 9762	62 10019	9 10588	8050	9632	9636	10220	9302	10329	11027 1	12718 14	14238 1	14282 18	15604 16634	34 17877	<i>T</i> .
Jumber of 4-H	5038	6200	6354	6402	6009	6310	6434	6257	7017	7800	7352	8430	0327 07	9793 10991	91 11836	6 10856	11382	11896	11282	11025	11480	11000	10863	11135 11	1604	11676 11	11909 12704	04 12475	26
School Entites			728	99	833	828	925	1002	1365	1548	1700	1745 2	2021 25	2586 2588	88 2979	9 2948	3120	3337	2285	2753	2770	3350	3535	3563	3805	4101	4071 42	4240 40	4001
Writing Enlites				305	1213	1251	1100	1100	1132	1125	1180	. 0021	750 7	780 70	700 566	6 475	400	440	451	293	427	365	255	270	400	304	430	360	160
Jalry Bake-off &			•		23	25	83		104	100	8	c	٥	٥	0	0	0 0	٥	0	0	0	0	0	0	•	•	0		•
Oriece Confest												32	0	20	27 18		0 0	0	٥	0	0	0	o	•	0	0	0	۰	°.
Special Food Shows														.,	20 (0 60	200	#	5	£	12	4	£	4	33	92	53	27	9


10,428 11,970 13,544 14,372 15,822 19,840 22,000 22,025 23,388 24,248 23,722 25,402 28,538 31,744 32,041 35,201 34,246 33,443 35,409 33,898 36,851 38,196 40,805 40,907 42,839 44,124 46,008

ENTRIES

4H & FFA Numbers by County 2004

	County	FFA Entries	4-H Entries
1	Adams	12	89
2	Barnes .	0	267
3	Benson	121	253
4	Fort Berthold	0 .	8
5	Bottineau	631	155
6	Bowman	396	104
7	Burke	28	170
8	Burleigh	864	324
9	Cass	897	663
10	Cavalier	0 .	154
11	Dickey	0	162
12	Divide	212	, 83
13	Dunn	35	259
14	Eddy	0	127
15	Emmons	0	203
16	Foster	460	304
17	Golden Valley	0	0
18	Grand Forks	4	305
19	Grant	28	20
20	Griggs	0	88
21	Hettinger	27	100
22	Kidder	129	132
23	LaMoure	205	225
24	Logan	166	25
25	McHenry	1978	422
26	McIntosh	0	28
27	McKenzie	246	383
28	McLean	69 <u>0</u>	616
29	Mercer	1075	400
30	Morton	457	189
31	Mountrail	310	464
32	Nelson	0	211
33	Oliver	447	20
34	Pembina	0	365
35	Pierce	67	172
36	Ramsey	0	403
37	Ransom	102	111
38	Renville	70	242
39	Richland	4104	146
40	Rolette	105	142
41	Sargent	0	51
42	Sheridan	147	136
43	Sioux	0	0
44	Slope	0	13
45	Stark-Billings	174	358
46	Steele	0.	32
47	Stutsman	315	551
48	Towner -	0	134
49	Traill	0	122
50	Walsh	0	95
51	Ward	2206	1304
52	Wells	1124	351
53	Williams	100	538
	Total	17932	12219

EXHIBIT ENTRIES



2. Capital Improvement Loan Assistance - \$210,000

A. On December 14, 1984, State Fair arranged to borrow \$1,569,420 from the Bank of North Dakota for an addition to the All Seasons Arena, to be used for State Fair's stock shows and as an events center.

This loan was secured with pledges:

City of Minot		\$ 466,717.58
Private Fund Drive		\$ 475,538.20
County of Ward		\$ 344,699.94
Fair		\$ 266,628.40
Project Funds		\$ 189,427.30
Hockey Boosters	•	\$ 375,973.55
·		\$2,118,984.97

Term - 6% for five years

- B. A request from State Fair to North Dakota legislators for funding during the next Legislative Session for the Cultural Exhibit Building was denied. However, funding was provided by allowing the Fair to extend its five-year loan to 20 years, further allowing the pledge money to generate interest income until needed. The new loan for \$4,570,000 included the existing Arena addition, and a new Cultural Building.
- C. Several private pledges, most significantly the Hockey Boosters, failed to be completed. The City, County, Fair pledges and some of the private pledges were paid in full.
- D. In July of 1990, State Fair and its bonds council determined that refinancing would be necessary to cover the failed pledges.
- E. In January 1991, State Fair brought its concerns before the Governor's office while the Senate's Appropriations Committee held up its hearing on State Fair's budget. It was decided that the Fair's next step should be to ask the Bank of North Dakota to restructure its loan.
- F. In August of 1991, the Bank of North Dakota provided State Fair with a letter of credit enabling State Fair to bond for \$3.7 million. The Bank of North Dakota did not charge the Fair interest on its account while the details of this bond were being arranged. State Fair paid nearly \$1 million from cash on hand to the Bank of North Dakota to reduce the debt and signed a \$3.7 million bond. The Bank of North Dakota forgave the Fair the interim interest in return for \$1 million cash and \$3.7 million from the bond sale.
- G. State Fair faced \$1.2 million in additional debts as it covered the failed pledges from fair income.

- H. State Fair has since refinanced this bond issue two times to secure a better rate of interest. These two bond issues have not required a letter of credit.
- I. State Fair's ability to pay the \$547,274/biennium payment on the bond depends upon the continuation of the State's commitment to the continuation of a \$210,000/biennium appropriation.

5. <u>Asphalt Repair - \$420,000</u>

- A. The State Fair has spent in excess of \$863,762 plus interest on the hard surface the Fair's internal roadways and exhibit areas.
- B. State Fair has also spent \$403,000 on developing graveled parking areas west, north, and east.
- C. State Fair's cost to repair & asphalt surfaces within the fairgrounds since 1996 now totals \$405,085.
- D. Many of the paved surfaces on the fairgrounds are 30 years old.
- E. The Fair's asphalt surfaces need to be sealed to prevent further deterioration.

6. Grandstand Request - \$6.7 million

- A. State Fair has informed OMB and its State Legislators that the grandstand will some day need to be replaced. Our first request was issued in 1983.
- B. The grandstand is the hub of State Fair.
- C. The structure shows its age and is less than adequate in terms of service and size.
- D. State Fair's grandstand is in need of annual repairs as oxidation takes its toll on the metal decking. The Ward County Fair Board built this facility for the Northwest Agricultural Fair. It was not sized to meet the needs of a State Fair operation. The State of North Dakota bought this facility from the County of Ward along with the land and support facilities for \$1.00 in 1965.
- E. A new grandstand that would provide seating for 10 to 11,000 Fairgoers. Along with restrooms and concessions areas this facility will cost \$6.7 million.
- F. Additional handicap spaces and accessibility are becoming a major issue.

5. Natural Resources Center Request - \$565,000

- A. State Fair has begun to provide a setting similar to that used at other State Fairs where natural resources, tourism, game and fish, federal wildlife, parks and recreation, conservation programs and other such environmental issues such as recycling can be properly promoted.
- B. The area is being built around the pond along with a special exhibit area.
- C. Environmental issues and natural resources at our State Fair have not been given proper recognition. With the green earth movement in full swing, State Fair has been asked to provide an adequate promotional area for enhancing tourism and supporting North Dakota's resources.
- D. State Fair has sponsored a Fur Trader Rendezvous for the past 8 years, just north of the pond. These pioneer traditionalists provide a historic setting while doing educational demonstrations.
- E. The Flickertail area was reduced in size to make room for a cooperative venture with the North Dakota Game and Fish Department in the south side of the pond. Thousands of children are taught each day to fish during peak times at State Fair. Fishing skills are put to practice at the pond while young sportsmen spend time at the pellet gun & archery range.

MAJOR CONCERNS

- 1. To provide for our exhibitors in terms of facilities, services, and awards.
- 2. To provide for the Fairgoers in terms of safety, comfort, and good experiences.

Our major concerns can be further summarized by simply acknowledging that our costs of providing services continue to grow.

As the youngest State Fair we continue to play catch up. Other fairs across the nation have been building and preparing for the 2000's for over 100 years in terms of land, parking, and buildings. As we approach our 40th Fair, we feel good about what we are and how we look.

The 1992 Master plan re-emphasizes the needs we've already addressed, while indicating that what's been built fits and works.

We have included a sketch of what we hope your fairgrounds might some day look like as we prepare to meet the needs of our State Fair visitors.

State Fair is a bonafide service agency; we provide services to North Dakota's people.

State Fair is often seen as being nearly all State funded, even by some legislators. We believe State Government profits because of State Fair. I've been told that our \$1.3 million estimated return to State Government annually because of State Fair is low; unfortunately we have trouble proving more.

The OMB report does not include our income, sponsorship & grants. The State of North Dakota provides 7.5% of our revenue. Legislators and fair friends have been told that State Fair received a greater appropriation for awards for children than they asked for, because OMB only prints the governor's recommendation. I need your help to see that an accurate story is told.

I wish to invite each of you to attend the 2005 State Fair. I want you to see and experience first hand the good that we do. We are grateful for the support we've received. We understand that every state agency tells the appropriations committee a wonderful story. Maybe I don't do that well enough, so please come and see, talk to the families, feel our pride, ask us questions, demand good answers, and enjoy the Fair in 2005.

SUMMARY

Your North Dakota State Fair has surpassed all expectations in terms of what a North Dakota State Fair might be and what it means to the people of our State.

Thirty-nine years ago North Dakota leaders had visions that have come true. We are a first class showplace. We lure people to North Dakota and we help keep our young people excited about living in North Dakota.

For every dollar expended by State Government for capital improvements at this Fair, they've received a \$7.93 match. With your help we are paying off the remaining debt for capital improvements one Fair at a time.

Your State Fair has won thirty-seven awards from the International Association of Fairs & Expositions for its excellence in agricultural programs. Six awards were received for our 2004 fair as we competed against other fairs with less than 250,000 visitors. We most recently won the Silver Cup for having the best agricultural program of all fairs of all sizes.

State Fair takes great pride in these past 39 years. We believe that together we will continue to be a positive influence on the promotion of North Dakota and the motivation of its people.

Thanks,

Jerry Iverson



Mr. Chairman and Members of the Committee,

Good Morning, My name is Jerry Buckley. I am a Morton County 4-H member in Mandan and a member of the Mandan FFA Chapter. I have been a 4-H member for 9 years. My brother Jack and I have exhibited sheep and swine at the North Dakota State Fair for the past 12 years. This year we are expanding and have added a market steer to our show string. Even though, my mom did not get her way we are not showing a Hereford like she did when she exhibited at the fair many years ago.

Over the past 9 years I have invested at least \$1200 per year or over \$10,000 in market lambs and market hogs to exhibit at the State Fair and county fairs all over the state. Each year our family travels to at least 10 different fairs to exhibit our livestock. Over the 3 month period we put on over 2500 miles showing livestock. Exhibiting at a fair is our family "thing". We relish the competition and well as meeting new friends and renewing acquaintances from prior years.

Our family spends one week of our summer camping on the State Fair grounds for one week we have neighbors 4 feet apart from us on either side of our camper. Thank goodness we don't spend much time in our camper! We have great neighbors at our camp site. Each evening the moms take turns cooking for a whole crew of people. Last year we had lasagna, lamb brats, lamb roast, and Jamaican chicken, just to name a few things. Maybe some of you want to come and join us in 2005??

We appreciate the support the legislature has provided the North Dakota State Fair in the past and really would appreciate your continual support. I would ask that you will consider increasing the amount of the appropriation that you give the State Fair for

Premiums. As you have heard I do incur quite a few expenses while showing livestock every summer.

Lastly, we need the money so we can go buy gyros, deep fried cheese curds and foot long hot dogs on the midway while we are staying at the fair. No offense Jerry, but the price of food on the midway has not gotten any cheaper!!

Jerry Buckley Mandan, ND 701.663.9113

D-582009

House Appropriations Hearing: SB2009 State Fair Funding Paige Haugland, State FFA Secretary

The state fair is undoubtedly one of the best weeks of the year for many North Dakotans such as myself. It's a week filled with concerts, midway food, Bozo the clown, games, machinery and RV exhibits, booths, livestock shows, and of course, its most recognizable component...the rides. For many, the highlight of their fair experience is the rides. They can give quite a jolt of excitement for many, and when those few minutes are over, it leaves you with memories of the adrenaline rush and hopefully, a smile.

The National FFA Organization is very similar to a fair ride. This ride is an opportunity for students to get on board and feel the adrenaline rush of giving a speech or the excitement of winning a prized ribbon or trophy after hours of hard work. This ride goes on for just a short time, teaching students life-long lessons, and in the end, leaving them with memories and smiles. It is a ride that is constantly being improved to offer all sorts of thrills and excitement to our members. A ride that is preparing over 450,000 FFA members to become the bright future of tomorrow.

The FFA offers many twists and turns that can be enjoyed to the fullest. Some of the twists and turns include: contests, conventions, and conferences, but one of the largest thrills that can be experienced is when FFA members realize their role in the State Fair. You see, our youth are on the "ride of their lives", working hard to have the success that comes along with competitions and shows. FFA members put numerous hours throughout the year into their Ag. mechanics projects, hogs, poultry, sheep, and cattle to name just a few. The rewards that are awarded to these dedicated individuals are priceless. To an adult, a ribbon can have very little meaning, but to a hard working young adult, a ribbon can be treasured forever.

Most people don't realize the importance of the fair to the youth. These FFA members are making a huge differences in the success of the fair and the success of our state. Consider this: the youth enter exhibits at the fair generating revenue as they "live and breathe" at the fair for several days. Their families, friends, and chapters come in to support them, creating profits for the fair and the city of Minot. The student doesn't come to the fair for a profit, but for the experience, but beyond the finances are the skills that these students are developing through this experience, which is preparing them to become leaders in our state.

Doing some quick calculations I've come up with a rough estimate on the yearly expenses that I incurred during my years of showing steers and heifers at the ND State Fair.

The following numbers are per head shown:

Animal- better than average \$300 over market price
Feed-better to ensure high quality animal \$150 over reg. feed price
Showing Equipment \$20 depreciation per year

Showing Supplies \$ 15 Clothes-special clothes needed \$ 10

Gas-depending on length of travel \$50 minimum
Food during NDSF \$20 per day
Camping for NDSF \$10 per day

Vehicle pass \$20 Time-countless hours \$2??????

This proves that the youth of North Dakota do not exhibit their projects for a business, but rather the learning experience that comes along with it. They can create a name for themselves and gain a higher reputation for the livestock that is shown. They also get a chance to meet fellow youth who share the same passion for agriculture. By offering higher premiums, students can defray the expenses that they encounter. This reward can boost the interest of a first time showman, and help keep exhibit numbers up. Without an increase, exhibitor attendance will likely see a drop-off in the coming years. It also seems logical and profitable for the fair to increase the premiums, as it may entice more FFA members to exhibit livestock and projects. This increase in exhibitors translates to an increase in fair admission, concessions, entertainment, and other fair venues. The increase in overall fair profits will easily off-set the expense of premiums.

Therefore, I see this as a partnership of possibilities. It's a win/win situation. By raising premiums the state fair could in turn see profits. By raising premiums, the students would gain the experience of a lifetime. So, today I ask you to join us, over 4,400 North Dakota FFA members, on the ride of a lifetime by getting on board and supporting an increase in fair premiums.

Good morning mr. Chairman (members of the

My name is Whitney Haux and I am from the Kindred FFA
Chapter. This is my 10th year in 4-H and 4th year in FFA. My
Supervised Agriculture Experience Program or, SAE, is Beef
Production and Sheep Production. In my SAE I raise, sell, and
show cattle and sheep. This is my 10th year showing cattle
and 6th year showing sheep. I have shown cattle and sheep at
the state fair for 4 years. Out of all the livestock shows my
family and I go to during the year, we always make the state
fair our family vacation. I appreciate the premiums that I get
from showing my exhibits, because they help with the costs
that are involved in showing livestock. I feel that raising
livestock and being involved in FFA teaches responsibility and
how agriculture effects us. By exhibiting at the state fair,
FFA members share their knowledge of agriculture with
others.

By having premiums at the state fair, it is one way FFA members are encouraged to participate and help share their knowledge of agriculture.

£ 3



Hello I am Lucas Vangsness from the Kindred FFA chapter. I have shown hogs at the state fair for 3 years now and plan to show hogs and beef again this summer. I am in the process of raising my own show hogs this year and have three market steers also.

My involvement with livestock was influenced by my participation with the Kindred FFA chapter. Although we are from the east side of the state, Kindred makes a large contribution to the fair not only with the numerous livestock exhibits but also the many family units that come to support the exhibitors.

Showing livestock at the state fair has allowed me to make friends from around the state, learn from them and others to expand my showing proficiency, and has instilled in me a sense of competition that has influenced me to work harder in my proficiency areas and increase my level of competition and confidence and I have YOU to thank for this opportunity. Thank you and your support is greatly appreciated.

My name is Molly Brag and I'm from Kindred. I have been a member of the Kindred FFA chapter for three years and a member of the Cass county Sandburs 4-H club for nine years. I have been attending the state fair since I was 12. I show sheep and pigs and the premiums are an incentive for me to do my best. Because the premiums are an incentive to me and other people, I believe they make for a better quality livestock show and fair. By supporting FFA and 4-H you are supporting the future of North Dakota. The kids who are active in FFA and 4-H are learning about North Dakota's number one industry and will most likely stay in North Dakota.

for State fair hearing

Hello I am Daniel Aichele, the President of the Beulah FFA chapter. I would like to address this committee on behalf of my chapter and FFA members across the state. You may not realize it but the funding provided for state fair premiums are greatly appreciated by hundreds of FFA members. Last year our chapter was represented in the ag. mechanics, horticulture. beef, swine, sheep, and educational divisions.

Students work extra hard on their projects in anticipation of a possible blue or even Grand Champion Ribbon. I know when my friends and I show up at the state fair after the exhibits have been judged we all search out our projects to see how they did. I can assure you that a lot of hard work went into most of those exhibits and receiving a few bucks along with a good looking project really provides a lot of satisfaction and makes the effort seem worthwhile. Kids even have the fair in mind while they are working on their projects. I know in my class while building deck chairs or welding trailers there will be talk of fair time incentives.

Without the money fewer kids would be willing to risk taking the projects they worked long and hard on up to the fair.

A lot of work goes into the show animals too. I have never actually shown an animal at the state fair but I know that the people who do, put a lot of care and work into their animals and the actual fair week is very stressful for them and the cash is definitely well earned.

But the value of this funding goes deeper than just cold cash. I know when I look back at the things that are most memorable about my fair projects I don't think of the cash, I think of the feeling of success I had while looking at my reserve champion park bench. It wasn't the cash that I remembered but it was the cash that gave me the incentive to put on that extra coat of polyurethane to make that bench really shine.

So as I conclude I would just like to thank you for funding in past years and encourage u to continue.

January 19, 2005

TO: North Dakota State Fair Board

TO: North Dakota State Fair Board
FR: Sam and Jackie Buckley Family Jackie Suddley
It has come to my attention that you have received information about the measuring docks on sheep. I have also heard that you have purchased the measuring device from Pipestone Vet Supply. This device measures the dock at a length of .7 of an inch. This length is longer than what is currently in the book and that is my point of contention is you will be using the device from Pipestone.

As a parent whose two children have invested at least \$2000/year for market lambs in the past 10 years (\$20,000) we as a family are very concerned on how we are going to be able to purchase lambs with a long enough dock and still be competitive in North Dakota and in surrounding states; South Dakota and Minnesota. In addition, we have spent a week at the ND State Fair for the past 12 years exhibiting market lambs and swine. There is no way that we can afford to buy lambs for specific fairs.

If you do decide to use this device in 2005 word needs to get to all producers of market lambs IMMEDIATELY. I know that there are lambs already on the ground. These lambs have probably already been docked and are probably docked to short. This may not even help us because producers from others states are not going to dock their lambs longer just because North Dakota passes this new rule. We are not a big enough market to warrant that management decision change.

Some important points I would like to share with you are:

- It is not the kid's fault that the docks are too short. Almost 100 percent of the market lambs are all purchased by 4-H and FFA members from market lamb producers at either consignment sales or private treaty. There are no youth in the state that raises their own market lambs.
- If you would have used this device in 2004; I know that at least 95% of the lambs in the barn would have failed to meet the standard length of measurement that this device suggests. What would you do if that happened and you had to send nearly 100% of those exhibitors home? Is that what your plans are; to disqualify the lambs and send them
- You are forcing 4-H/FFA members to only purchase lambs in North Dakota. That is only if all of the North Dakota producers abide by this measurement device. I don't know if we can get the South Dakota, Minnesota, Iowa and Nebraska breeders to go along with this.



- If the market lambs are all measured the breeding sheep need to be measured as well. There are breeding sheep in the barn that will not pass as well. You can not and should not single out one segment of the sheep exhibitors as you have in the past.
- Let's worry about the removal of livestock that are a health issue before we remove animals that are docked to short!!

I would hope that you would give us some time to implement this tail length and to work with and encourage the market lamb producers in surrounding states and North Dakota to consider making their docks longer. I know that we tried with the implementation of our docking rule in 1999 and it has not made a difference in dock length.

The ND 4-H Policy Board has met and someone will be measuring tails on lambs for 2005 ND State Fair 4-H Lamb Show. The plan as of now is to remark the device to .25 of an inch. We are only going to measure lambs because we would like to determine how many lambs are docked too short and if they are docked too short how many lambs would be disqualified from the show. We will NOT be kicking any lambs out of the 4-H Show.